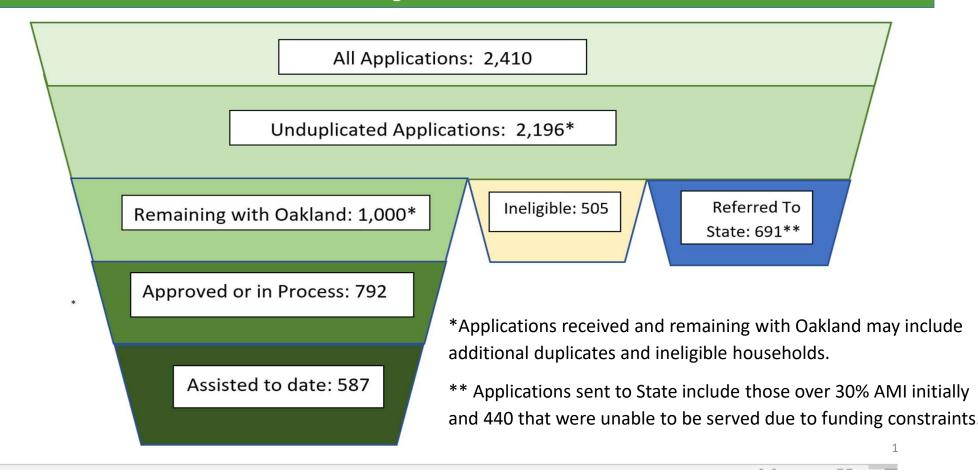
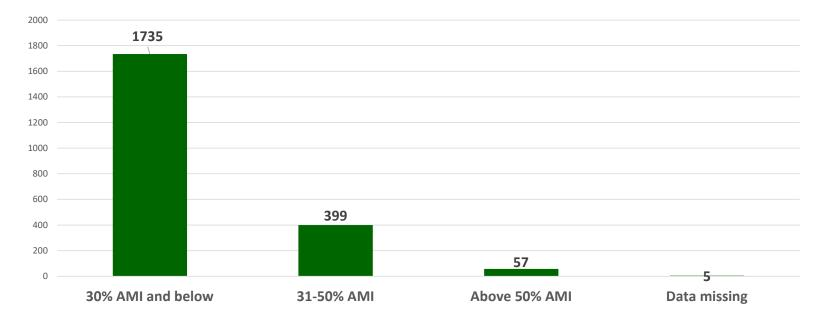
Attachment A

## Overview of Applicants and Status: July 12, 2021



## **Income of Unduplicated Applicants**

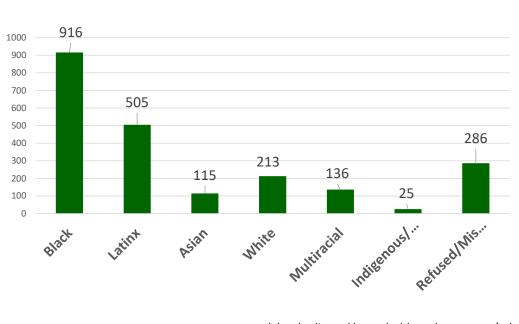


#### **Applicant Households by Income**

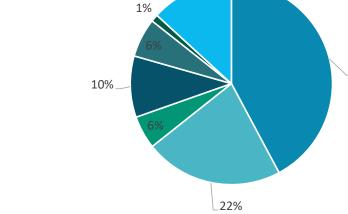
Due to high demand, the program will serve only households at or below 30% of AMI

2

# **Race/Ethnicity of Unduplicated Applicants**



Applicant Households by Race/Ethnicity



Latinx

Multiracial

Applicant Race / Ethnicity by Percentage

13%

Refused/Missing

Black

White

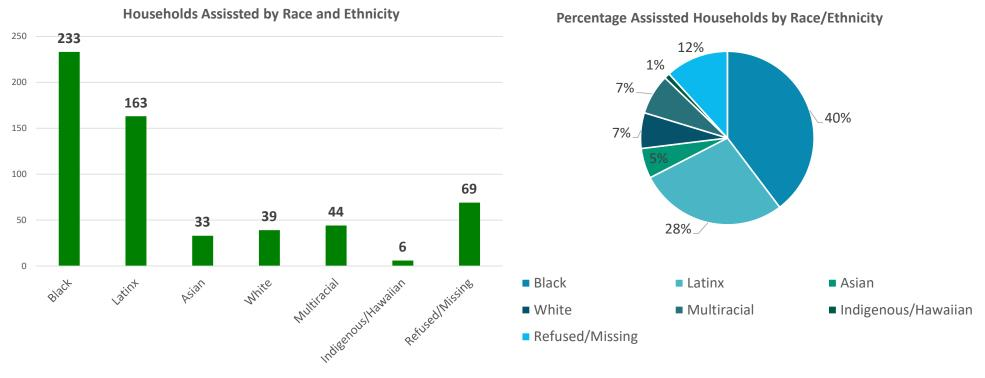
\* (unduplicated households, only one race/ethnicity category shown per household)

42%

Indigenous/Hawaiian

Asian

# **Race/Ethnicity of Assisted Households**

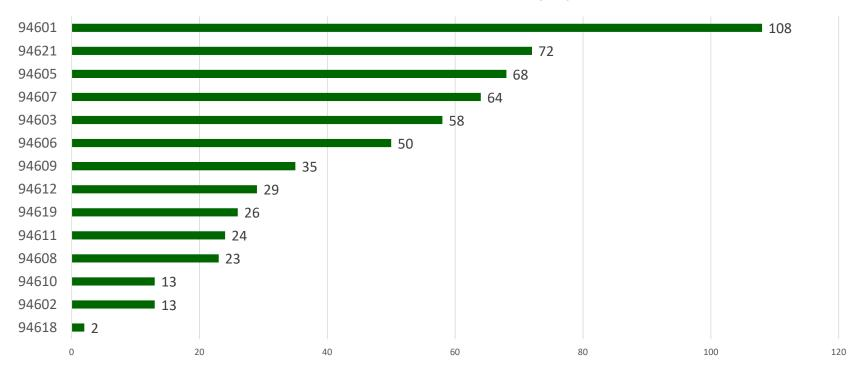


\* (unduplicated numbers, only one race/ethnicity category shown per household)

4

# Zip Codes of Assisted Households

Households Assisted to Date by Zip Code



# Amount Approved as of July 12, 2021 and Average Assistance

Amount Currently Available*	Amount Approved	Remaining
\$7,556,250	\$5,262,115	\$2,294,135
	69.6%	30.4%

### Average Assistance: \$9,057

\* The amount available currently is what is under contract with the community agencies and does not include the amount set aside for affordable housing or amounts not yet under contract.