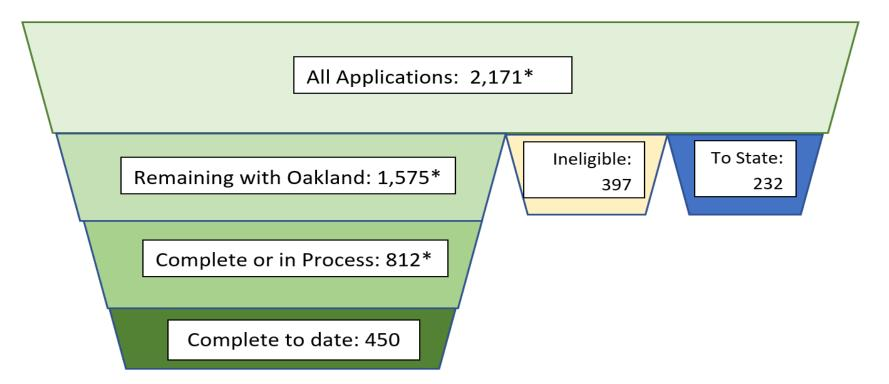
Attachment A: KOH ERAP Demographics (Overview of Applicants and Status)



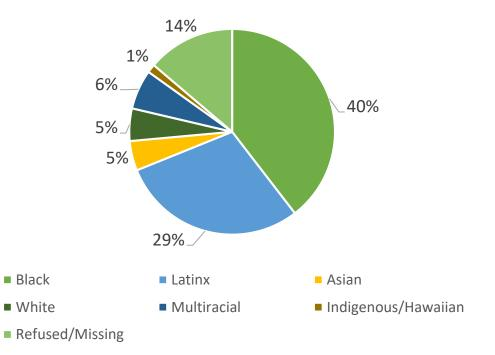
*Applications received and remaining with Oakland include potential duplicates and ineligible households. Estimated rate of final eligibility is 70% of applications.

Race and Ethnicity of All Assisted

Indigenous Hawaiian Refused Missing Multiracial Black Latint White Asian

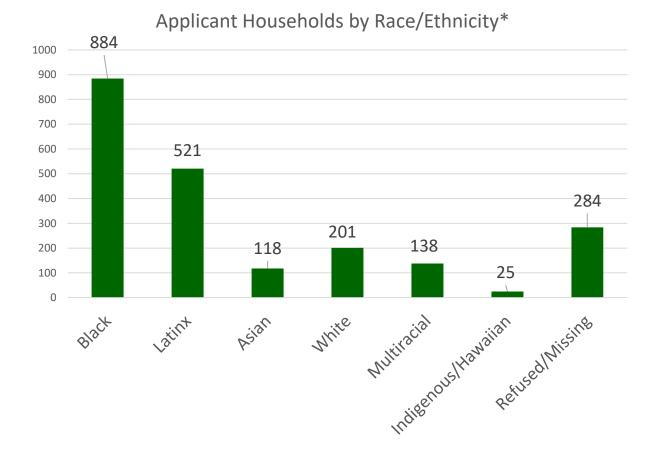
Households Assisted by Race/Ethnicity*

Percentage Assisted Households by Race/Ethnicity

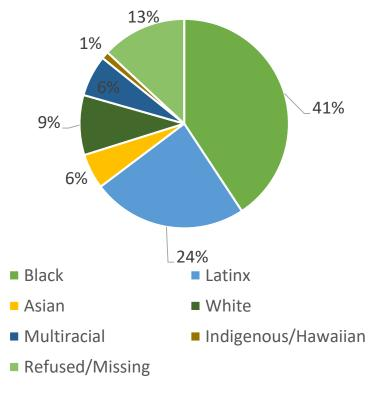


* (unduplicated numbers, only one race/ethnicity category shown per household)

Race and Ethnicity of All Applicants

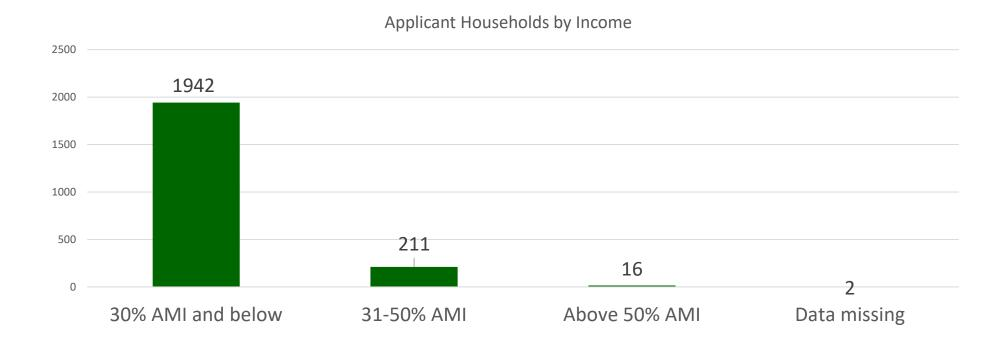


Percentage Applicant Households by Race/Ethnicity



* (unduplicated households, only one race/ethnicity category shown per household)

Income of Applicants



Due to high demand, the program will serve only households at or below 30% of AMI

Zip Codes of those Assisted to Date

Households Assisted to Date by Zip Code

