FILED OFFICE OF THE CITY CLERK OAKLAND

19 JUL - | AM 10: 15

APPROVED AS TO FORM AND LEGALITY

City Attorney's Office

OAKLAND CITY COUNCIL ORDINANCE NO. 13533 ... e.M.S.

ORDINANCE AMENDING ORDINANCE NO. 13497 C.M.S. (THE FISCAL YEAR 2018-19 MASTER FEE SCHEDULE, OR "MFS"), TO ESTABLISH, MODIFY AND DELETE FEES AND PENALTIES ASSESSED BY OFFICES, DEPARTMENTS, BUREAUS, AND AGENCIES OF THE CITY OF OAKLAND, REFERENCED HEREIN

WHEREAS, the City of Oakland periodically amends and updates its Master Fee Schedule to account for the various cost increases relating to municipal programs, services and activities; and

WHEREAS, the City has experienced and anticipates continuing increases in the costs to operate and maintain municipal government citywide; and

WHEREAS, City Administrator's Office, Department of Transportation, Economic & Workforce Development, Oakland Parks Recreation & Youth Development Department, Oakland Public Works, Finance Department, Oakland Fire Department, the Office of the City Attorney, Oakland Public Library, Human Services Department, Contract & Compliance Department, and Oakland Animal Services Department ("the Departments"), undertook analysis and evaluation of the revenue requirements to fund ongoing municipal services, programs and activities and the fee structure necessary to proportionately allocate the costs of providing these government services and programs; and

WHEREAS, the Agenda Report accompanying this ordinance, including Attachments A-1, A-2, A-3, A-4, A-5, A-6, A-7, A-8, A-9, A-10, A-11, and A-12, (herein "the Agenda Report") dated March 4, 2019, provided by staff of the Departments in support of the amendments to this ordinance, includes proposed fees and charges, and documentation supporting the estimated and reasonable costs for continuing to provide the various government services; and

WHEREAS, the investigations conducted by staff of the Departments reflected in the Agenda Report show that existing revenues are and will be insufficient to cover the current and projected costs of operating and maintaining identified City government activities, services and programs; and

WHEREAS, the fee modifications and additions proposed by the Departments, and the facts and analysis in support thereof are identified in the Agenda Report; and

WHEREAS, the Agenda Report shows that the amounts of the proposed fees and charges will not exceed the proportional cost of service provided or benefit attributable to each fee payer; and

WHEREAS, the Agenda Report shows that the proposed fees and charges for a product, benefit or service are imposed for a specific government service, benefit or product provided directly to the payer that is not provided to those not charged, and does not exceed the reasonable costs to the City of providing the service, benefit or product; and

WHEREAS, at the Public Hearing held on May 7, 2019, the Council reviewed and considered the proposed fee changes; and

WHEREAS, based upon all written and oral reports and presentations to Council, including the Agenda Report and each of the Attachments thereto, the City Council finds and determines that the proposed modifications and additions to the Master Fee Schedule set forth herein are necessary to reimburse the City for the costs of performing the various municipal and regulatory functions; now, therefore

THE COUNCIL OF THE CITY OF OAKLAND DOES ORDAIN AS FOLLOWS:

Section 1. The City Council finds and determines that the foregoing recitals are true and correct and are hereby incorporated herein as findings and determinations of the City Council.

Section 2. The Master Fee Schedule as set forth in Ordinance Number 13497 C.M.S. as amended, is hereby amended to modify and establish the fees assessed by the City Administrator's Office, Department of Transportation, Economic & Workforce Development, Oakland Parks, Recreation & Youth Development Department, Oakland Public Works, Finance Department, Oakland Fire Department, the Office of the City Attorney, Oakland Public Library, Human Services Department, Contract & Compliance Department, and Oakland Animal Services Department, as set forth in Exhibit A, attached hereto, incorporated into and made a part hereof.

Section 3. If any section, subsection, subdivision, sentence, clause or phrase of this Ordinance or any part thereof is for any reason held to be unconstitutional, invalid, or ineffective by any court of competent jurisdiction, such decision shall not affect the validity or effectiveness of the remainder of the Ordinance or any part thereof.

Section 4. With approval of this ordinance all fees	shall hereby be effective July 1, 2019.
IN COUNCIL, OAKLAND, CALIFORNIA,	MAY 21, 2019
PASSED BY THE FOLLOWING VOTE:	
AYES - BAS, GALLO, GIBSON MCELHANEY, KAI KAPLAN	B, REID, TAYLOR, THAO, PRESIDENT
NOES -	
ABSENT -	
ABSTENTION - 07	ATTEST: MM
	LaTonda/Simmons City Clerk and Clerk of the Council of the City of Oakland, California

DEPARTMENT PROPOSED FEES

FY 2019-20 MASTER FEE SCHEDULE

Exhibits:

A-1	CITY ADMINISTRATOR'S OFFICE
A-2	DEPARTMENT OF TRANSPORTATION
A-3	ECONOMIC & WORKFORCE DEVELOPMENT
A-4	OAKLAND PARKS & RECREATION
A-5	OAKLAND PUBLIC WORKS
A-6	FINANCE DEPARTMENT
A-7	OAKLAND FIRE DEPARTMENT
A-8	OFFICE OF THE CITY ATTORNEY
A-9	OAKLAND PUBLIC LIBRARY
A-10	HUMAN SERVICES DEPARTMENT
A-11	CONTRACT & COMPLIANCE DEPARTMENT
A-12	OAKLAND ANIMAL SERVICES DEPARTMENT

EXHIBIT A

City Administrator's Office

FY 2019-20 MASTER FEE SCHEDULE

EXHIBIT A: A-1 City Administrator's Office



Effective July 1, 2019

CURRENT FEE (FY 2018-19) PROPOSED FEE (FY 2019-20)

CITY ADMINISTRATOR

% CHANGE

FEE DESCRIPTION

FEE UNIT

FEE UNIT

CIAL ACTIVITIES			
A. APPLICATION FILING FEE FOR A SPECIAL ACTIVITY PERMIT AS REQUIRED BY OAKLAND MUNICIPAL CODE			
Mechanical and Electronic Games	599.50 Permit	784.00 Permit	3
2 Theater Permit	599.50 Permit	784.00 Permit	30
3 Moving Picture Permit	599,50 Permit	784.00 Permit	30
4 Dance Hall Permit	599.50 Permit	784.00 Permit	30
5 Cabaret			
a. Permit Large Cabaret Application Fee	654.00 Application	428.00 Application	-34
b. Large Cabaret Annual Permit Fee	904.70 Permit	1141.00 Permit	20
c. Extended Hours Permit Application	1,302.55 Application	1,500,00 Application	1
d. Extended Hours Annual Permit Fee	3,161.00 Permit	3,449.00 Permit	
e. Small Cabaret Exemption Application Fee	327.00 Registration	428.00 RegistrationAppli cation	3
f. Small Cabaret Exemption-Annual Permit Fee	299,75 Permit	442.00 Permit	4
6 Pool Room & Bowling Alley Permit	599.50 Permit	784.00 Permit	3
7 Skating Rink Permit	599.50 Permit	<u>784.00</u> Permit	3
8 Riding Academy Permit	599.50 Permit	784.00 Permit	3
9 Miniature Golf Course Permit	599,50 Permit	784.00 Permit	3
10 Carnival Permit	599.50 Permit	784.00 Permit	<u>3</u>
11 Outdoor Amusement Center Permit	599.50 Permit	784.00 Permit	<u>3</u>
12 Trampoline Center Permit	599.50 Permit	784.00 Permit	<u>3</u>
13 Massage Establishment Permit	1875.89 Permit / Year	2576.00 Permit Yearly	3
14 Massage Therapist and Trainee Permit			
a, Original	163.50 Permit	320.00 Permit	9
b. Renewal	109.00 Permit / Year	272,00 Permit Yearly	<u>14</u>
c. Upgrading from Trainee to Therapist	65.40 Permit	136.00 Permit	<u>10</u>
d, Replacement of Badge	32.70 Permit	29.00 Permit	:1
e. Change of Workplace	20.00 Permit	45.00 Permit	<u>12</u>
15 Pawn Broker Permit	599.50 Permit	896.00 Permit	4
a. Renewal	109.00 Permit	280.00 Permit	<u>15</u>
16 Second Hand Dealer, Exchange Dealer Permit	436.00 Permit	896.00 Permit	<u>10</u>
a. Renewal	109.00 Permit	280,00 Permit	<u>15</u>
17 Second Hand Jewelry Dealer	436,00 Permit	896.00 Permit	<u>10</u>
a. Renewal	337.90 Yearly	280.00 Yearly	-1
18 Storage of Second Hand Building Materials Permit	109.00 Permit	<u>167.00</u> Permit	<u>5</u>
19 Scrap Dealer Permit	436.00 Permil	896.00 Permit	10
20 Scrap Collector Permit	436.00 Permit	896.00 Permit	10
21 Owner's Permit to Operate a Motor Vehicle			
a. Escort Service	272,50 Permit	272.50 Permit	
b. Limousine	272.50 Permit	272.50 Permit	
22 Livery Stable	599,50 Permit	784.00 Permit	<u>3</u>
23 Flying Field, Heliport, Helistop Permit	599.50 Permit	784.00 Permit	3
24 Outdoor Sound Amplification	54.50 Permit	55.00 Permit	
a. Filed With less than 10 Days of the Event	70.85 Permit	70.00 Permit	=
B. NOTICE OF HEARING <u>IN THE OFFICAL NEWSPAPER</u> ON THE APPLICATION FOR A SPECIAL ACTIVITY PERMIT.	70.85 Fee	<u>124.00</u> Fee	Z
C. APPEAL FILING FEE, SPECIAL ACTIVITY PERMITS	763.00 Appeal	<u>798.00</u> Appeal	
D. FEES FOR CHARITABLE SOLICITATION PERMIT			
1 Permit Filing Fee (valid for up to 90 days)	32.70 Permit	35.00 Pormit	
E. ANNUAL PERMIT TO CONDUCT BINGO GAMES FOR CHARITY	50.00 Year	<u>35.00</u> Permit 50.00 Year	
			•
1 Bingo Hall Permit Fee for Manager of Bingo Hall	1,308.00 Permit	1.766.00 Permit	3.
a. City Auditor Review of Independent Audit, if applicable Bingo Game Operator Law Enforcement and Public Safety Fee	5,450.00 Audit	4,532.00 Audit	-1



CITY ADMINISTRATOR

Effective July 1, 2019	CURRENT FEE (FY 2018-19)	PROPOSED FEE (FY 2019-20)	%
FEE DESCRIPTION	FEE UNIT	FEE UNIT	CHANGE
a. Monthly Fee	1,308.00 Month	1,499,00 Month	14.60%
b. Late Fee for Payments Received After 15th of Month	10% of fee Amount	10% of fee Amount	0.00%
F. CANNABIS BUSINESS PERMITS			
1 Application Fee			
a. First Non-Dispensary Application submitted	2,403.56 Application	2,923.00 Application	<u>21.61%</u>
b. Application fee for each additional non-dispensary permit for	801.19 Application	862.00 Application	
same operator at same location c. Dispensary Application Fee		3,005.00 Application	New
Unspendary Application (1.66	•	5,005,00 Application	New
d. Change of Application Fee		100.00 Fee	New
2 Renewal processing fee for Cannabis Permits			
a. Dispensary Permit Application	555.30 Permit/Year	684.00 Permit/Year	<u>23.18%</u>
b. Non-Dispensary Permit Application		365.00 Permit/Year	<u>100.00%</u>
c. Additional Non-Dispensary at same location		205.00 Permit/Year	<u>100.00%</u>
3 Annual Dispensary Permit	12,345.10 Non-refundable	15,515,00 Non-refundable	25.68%
3a Annual Non-Dispensary Permit if Gross Sales > \$999,999	10,906.56 Non-refundable annual	11,301.00 Non-refundable annual	<u>3.62%</u>
	regulatory fee	regulatory fee	
3b Each additional permit for same operator at same location if	4,149.77	5,362,00 Non-refundable	29.21%
Gross Sales >\$999,999	1,710	annual	<u> </u>
		regulatory fee	
4a Annual Permit if Gross Sales = \$500,000 - \$999,999	5,684.68 Non-refundable annual	5,812.00 Non-refundable annual	<u>2.24%</u>
	regulatory fee	regulatory fee	
4b Each additional permit for same operator at same location if	2.089.98	2,162,00 Non-refundable	3.45%
Gross Sales = \$500,000 - \$999,999	·	annual	
·		regulatory fee	
5a Annual Permit if Gross Sales < \$500,000	3,059.91 Non-refundable annual	3,154.00 Non-refundable annual	<u>3.07%</u>
	regulatory fee	regulatory fee	
5b Each additional permit for same operator at same location if	872.19	1,164,00 Non-refundable	33.46%
Gross Sales < \$500,000		annual	
Application For the Original Community (also considered bloods)	C 400 C 4 Ameliandian	regulatory fee	40.0004
6 Application Fee - On Site Consumption (also required Hearing Notification for Special Activity Permit Applications)	3,189.34 Application	2,677.00 Application	<u>-16.06%</u>
7 Permit Fee - On Site Consumption	1,944.20 Non-refundable	2,133.00 Non-refundable	<u>9.71%</u>
	annual	annual	
	regulatory fee	regulatory fee	
G. REHEARING FILING FEE	406.57 Application	449.00 Application	<u>10.44%</u>
H. HEARING NOTIFICATION FEE FOR SPECIAL ACTIVITY PERMIT APPLICATIONS	1,204.45 Permit	814.00 Permit	<u>100.00%</u>
APPLICATIONS			
UISANCE ENFORCEMENT UNIT			
A. PUBLIC NUISANCE ORDINANCE AND NUISANCE EVICTION			
1 Drug Nuisance Abatement Letter - Repeat Offender	2,613.82 Letter	2,843.00 Letter	<u>8.77%</u>
2 Administrative Nulsance Cases	4,484.26 Case Minimum	4,904.00 Gase-Minimum-	<u>9.36%</u>
	or Actual Cost	er Actual Cost-	
		<u>Management</u> Fee	
3 Documentation and Investigation for Public Nuisance	23,693,33 Case Minimum	23,693.33 Case Minimum or-	
Abatement Cases That Go to Court with city staff assigned to	or Actual Cost	Actual Cost	
case (Administrative Assistant II, Assistant to the City			
Administrator, and other staff as required and all other costs			
involved such as printing, mailing, etc.)			
4 Notice to Evict by City	545.00 Notice	657,00 Notice	20.55%
5 Administrative Costs for Civil Penalty Citation	3,815.00 Case	4.087.00 GaseCitation	<u>20.55%</u> 7.13%
6 Assistant to the City Administrator (Case Manager)	172.22 Hour	168.00 Hour	7.13% -2.45%
7 Administrative Assistant II	81.75 Hour	80.00 Hour	-2.43 <i>%</i> -2.14%
	5117 \$ 110di	<u>55.55</u> 1 1001	-2.1-470



CITY ADMINISTRATOR

CURRENT FEE (FY 2018-19) PROPOSED FEE (FY 2019-20)

%

FEE DESCRIPTION

(FY 2018-19) FEE UNIT

FEE UNIT

CHANGE

8 Nuisance Abatement Appeal Fee

9 Muni Enforcement Officer

124.00 Per Appeal

113.00 Hour

New

Department of Transportation

FY 2019-20 MASTER FEE SCHEDULE

EXHIBIT A: A-2
Department of Transportation



DEPARTMENT OF TRANSPORTATION

Effective July 1, 2019

CURRENT FEE (FY 2018-19) PROPOSED FEE (FY 2019-20)

% CHANGE

FEE DESCRIPTION

1 Materials and labor

PEE DESCRIPTION	FEE	UNIT	FEE	UNIT	
INFRASTRUCTURE & OPERATIONS					
ELECTRICAL SERVICES	The second secon				
A. RELAMPING LAKE MERRITT'S NECKLACE OF LIGHTS					
1 Reimbursement of actual City costs to relamp	Actual	Cost	Actual	Cost	
B. RULE 20A & RULE 20B UNDERGROUNDING ENGINEERING SERVICE FEES	•				
1 Electrical Engineer III	196.95	Permit	225.18	<u>Permit</u>	14.33%
Council Resolution & Report (Actual costs billed above deposit amount)	31,338.59	Permit	31,338.59	Permit	0.00%
C. REPAIRS FOR DAMAGE TO CITY OF OAKLAND STREETLIGHT & TRAFFIC SIGNAL EQUIPMENT					
1 Labor	Actual		Actual		
2 Materials	Actual	Cost	Actual	Cost	
D. RELOCATION OR INSTALLATION OF TRAFFIC SIGNALS OR STREETLIGHTS					
Labor a. Electrical Engineer III (1 hour minimum)	196.95	Hour	<u>225.18</u>	Hour	<u>14.33%</u>
b. Electrical Supervisor (1 hour minimum)	159.17		<u>172.99</u>		8,68%
c. Electrical Line Crew (1 hour minimum)	Actual		Actual		<u>0.0074</u>
d. Electrician (1 hour minimum)	124.22		137,28		<u>10.51%</u>
e. Electrical Leader (1 hour Minimum)	142.48	Hour	<u>161.28</u>	Hour	13.19%
f. Electrical Helper (1 hour Minimum)	80.49	Hour	91,15	Hour	13.24%
g. Electrical Manager (1 hour Minimum)	239.78	Hour	284.71	Hour	<u>18.74%</u>
2 Materials	Actual	Cost	Actual	Cost	
3 PG&E Service Connection	Actual	Cost	Actual	cost	
E. ELECTRICAL ENGINEERING REVIEW	207.85	Permit	<u>235.18</u>	<u>Permit</u>	<u>13.15%</u>
ELECTRICAL SERVICES - METER OPERATIONS					, is
A. RELOCATION OR INSTALLATION OF SINGLE-SPACE PARKING METERS OR MULTI-SPACE KIOSKS					
1 Labor a. Public Works Supervisor II	143,25	Hour	167.07	Hour	16.63%
b. Public Works Supervisor I	123.74		144.32		16.63%
c. Parking Meter Repair Worker	79.78		100.67		26.18%
2 Materials	Actual	Cost	Actual	***************************************	
B. OVERTIME SERVICE FEE FOR BILLING OUTSIDE PARTIES OR AGENCIES FOR WORK PERFORMED	1-1/2 Times	Hour	1-1/2 Times	Hour	
C. TRAFFIC CONTROL PLAN REVIEW (UTILITIES AND CONSTRUCTION)					
1 Hourly Staff Review	123.17	Hour	124.40	Hour	1.00%
ELECTRICAL SERVICES - TRAFFIC MAINTENANCE					
A. INSTALLATION OF QUIET ZONE SIGN AS ALLOWED BY OAKLAND MUNICIPAL CODE SECTION 12.56.090	TATE OF STATE OF STAT				Commission Country Control of Con

393.49 Per Sign

397.42 393.49 Per Sign

	Effective July 1, 2019	CURRENT FEE (FY 2018-19)	PROPOSED FEE (FY 2019-20)	% CHANGE
FEE DE	SCRIPTION	FEE UNIT	FEE UNIT	
	AINTING OF CURB MARKING TO INDICATE A DRIVEWAY AS ALLOWED BY OAKLAND MUNICIPAL CODE SECTION 10.40.040			
	1 Materials and labor	527.56 Marking	532.84_527.56 Marking	0.00%
	PUBLIC MOTOR VEHICLE STAND AS ALLOWED BY OAKLAND MUNICIPAL CODE SECTION 5.30.200			
	1 Installation of Sign Post			
	a. Materials and labor	393.49 Sign	397.42_393.49 Per Sign	0.00%
	2 Painting of Street Curb Adjacent to Public Motor Vehicle Stand			
	a. Materials and labor up to 22 FT	232.17 Marking	234.49 232.17 Marking	0.00%
R	PAINTING OF CURBS TO INDICATE AND PARKING REGULATIONS INCLUDING YELLOW, WHITE, AND GREEN CONES AS ALLOWED BY OAKLAND MUNICIPAL CODE RECTION 10.40.020			
1	Painting of Street Curb Only and Street Markings			
	Materials and labor up to 22 FT	893.80 Marking	902,74 893,80 Marking	<u>0.00</u> %
R	NSTALLATION OF SIGN TO INDICATE LOADNIG ZONE REGULATIONS AS ALLOWED BY OAKLAND MUNICIPAL CODE SECTION 10.40.030			
1				
	a. Materials and labor	393.49 Per Sign	397.42 <u>393.49</u> Per Sign	0.00%
	REMOVAL OF AUTHORIZED PAINTING OF CURBS AS ALLOWED BY OAKLAND MUNICIPAL CODE SECTION 10.12.080			
1	a. Materials and labor	Actual Cost	Actual Cost	v
	SERVICE FEE FOR BILLING OUTSIDE PARTIES OR AGENCIES OR WORK PERFORMED			
1	Public Works Supervisor II	143.25 Hour	<u>167.07</u> Hour	<u>16.63</u> %
2	Public Works Supervisor I	123.74 Hour	<u>144.32</u> Hour	<u>16.63</u> %
3	Sign Maintenance Worker	87.54 Hour	<u>100.11</u> Hour	<u>14.36</u> %
4	Traffic Sign Maker	94.68 Hour	<u>107.20</u> Hour	<u>13.22</u> %
5	5 Traffic Painter	112.62 Hour	128.44 Hour	14.05%
6	All Other Staff	Actual Cost	Actual Cost	
. 7	7 Taxi Cab Stand Sign Fee	7.00 Each	7.00 Each	
	OVERTIME SERVICE FEE FOR BILLING OUTSIDE PARTIES OR AGENCIES FOR WORK PERFORMED	1-1/2 Times Hour	1-1/2 Times Hour	
i. T	TRAFFIC FLOW MAP	5.00 Map	5.00 Map	
J. F	PEDESTRIAN COUNT MAP	5.00 Map	5.00 Map	
K. E	BLUE LINE REPRODUCTION	5.00 Sheet	5.00 Sheet	
L. C	CONSTRUCTION AREA TRAFFIC CONTROL MANUAL	5.00 Manual	5.00 Manual	
STRE	ET & SIDEWALK MAINTENANCE			
-	SERVICE FEE FOR BILLING OUTSIDE PARTIES OR AGENCIES			
	1 Equipment	Actual Cost	Actual Cost	
	2 Materials			
	a. Asphalt	Actual Cost	Actual Cost	
	b. Concrete	Actual Cost	Actual Cost	
	c. Portland Cement (bag)	Actual Cost	Actual Cost	
	d. Aggregate Base	Actual Cost	Actual Cost	
	e. Sand	Actual Cost	Actual Cost	
	f. All Other Materials	Actual Cost	Actual Cost	

Effective July 1, 2019	CURRENT FEE (FY 2018-19)	PROPOSED FEE (FY 2019-20)	% CHANGE
E DESCRIPTION	FEE UNIT	FEE UNIT	
B. SERVICE FEE FOR BILLING OUTSIDE PARTIES OR AGENCIES FOR WORK PERFORMED			
1 Public Works Operations Manager	237.15 Hour	271.15 Hour	14.34%
2 Public Works Supervisor II	143.26 Hour	167.07 Hour	16.62%
3 Public Works Supervisor I	123.75 Hour	144.32 Hour	16.62%
4 Street Maintenance Leader	102.31 Hour	115.85 Hour	13.23%
5 Street Maintenance Leader Plus Premiums	103.42 Hour	117.01 Hour	13.14%
6 Heavy Equipment Operator	106.86 Hour	120.99 Hour	13.22%
7 Heavy Equipment Operator Plus Premiums	107.96 Hour	122,20 Hour	13.19%
8 Concrete Finisher	109.27 Hour	123.74 Hour	13.24%
9 Concrete Finisher Plus Premium	110.13 Hour	124.98 Hour	13.48%
10 Public Works Maintenance Worker	80.52 Hour	91.18 Hour	13.24%
11 Public Works Maintenance Worker Plus Premiums	81.74 Hour	92,09 Hour	12.66%
12 All Other Staff	Actual Cost	Actual Cost	
C. OVERTIME SERVICE FEE FOR BILLING OUTSIDE PARTIES OR AGENCIES FOR WORK PERFORMED	1-1/2 Times Hour	1-1/2 Times Hour	

ENGINEERING & CONSTRUCTION			
AMERICANS WITH DISABILITIES ACT PROGRAMS			
A. AMERICANS WITH DISABILITIES ACT (ADA) -TECHNICAL ASSISTANCE			
1 Technical Training	200.56 Person / Hour	203.00 Person / Hour	1.22%
2 Expert Witness Fee	235.44 Hour	242,00 Hour	2.79%
3 Plan Reviews	459.98 Hour	474.00 Hour	3.05%
ENGINEERING PLANNING & DESIGN			
A. ENGINEERING REVIEW	209.28 Hour	216.00 Hour	3.21%
B. SEWER MITIGATION FEE	Per Engineering Review	Per Engineering Analysis	
	Finding		
C. SEWER DISCHARGE AUTHORIZATION	837.12 Application	837,12 Application	
D. PAVEMENT IMPACT		Per Engineering Analysis	

PROJECT DELIVERY			
A. STREET FURNITURE		, , , , , , , , , , , , , , , , , , , ,	
 Advertising permits for bus shelters and klosks (one-time fee) 	375.00 Location	375.00 Location	
2 Advertising permit appeal fee	100.00 Appeal	100.00 Appeal	
B. SURVEY SERVICES			
Standard 2 person survey party and equipment (First 4 hours)	1,638.73 Day	1,655.12 Day	<u>1.00</u> %
2 City Surveyor	185.71 Hour	199.16 Hour	<u>7.24</u> %
3 Senior Survey Tech	92.78 Hour	114.46 Hour	23.37%
4 Excavation Permit - Compliance with BPC8771 Review	71.94 Permit	74.65 Permit	<u>3.77</u> %
5 Replacement of a Survey Monument After Disturbance or Loss (Destruction) Without Prior Notice (Flat Fee)	6,756.91 each	6,756.91 Each	0.00%
6 Each Review of Parcel Subdivision Map in excess of the three reviews included with initial fee	153.25 each	<u>154.78</u> Each	1.00%

Effective July 1, 2019	CURRENT FEE (FY 2018-19)	PROPOSED FEE (FY 2019-20)	% CHANGE	
FEE DESCRIPTION	FEE UNIT	FEE UNIT		
NEW Review of Subdivision: Tentative Map				
a. Parcel Map: Up to two reviews at two hours each		797.00 Each		
b. Additional Reviews two hours		398.00 Each	=	
NEW Parcel Map Waiver		597.00 Each	_	
7 Review of Subdivision: Parcel Map		•		
a. Parcel Map: Up to three reviews at three hours each	1,158.67 Each	1792.00 Each	54.66%	
b. Additional Reviews two hours8 Review of Subdivision: Final Map	385.86 Each	398.00 Each	<u>3.15</u> %	
a. Final Map: Up to four reviews at 2.5 hours each	1,876.98 Each	1992.00 Each	<u>6.13</u> %	
b. Additional Reviews two hours	385.86 Each	398.00 Each	<u>3.15</u> %	
NEW Corner Record - Pre Construction		2122.00 Each	- ,	
NEW Corner Record - Post Construction		498.00 Each	_	
RIGHT OF WAY MANAGEMENT				
A. EXCAVATION PERMIT				
1 Permit (Includes max 2 Hours of Inspection)2 Additional Inspection Hours	389.13 Permit	433.00 Permit	<u>11.27</u> %	
a. Normal Operating Hours	172.22 Hour	201.00 Hour	<u>16.71</u> %	
b. Not During Normal Operating Hours	257.24 Hour	301.00 Hour	<u>17.01</u> %	
 City-Performed Repairs-Mandatory per OMC 12.12 et. Al Repair Cost Collection Surcharge 	Actual Cost Repair 2% Repair	Actual Cost Repair 2% Repair		
c. Administrative Fee	•		G 4E0/	
	1,747.27 Repair	1860.00 Repair	<u>6.45</u> %	
4 Violation of Mandatory Completion Notice	658.36 Each Occurrence	710.00 Each Occurrence	<u>7.84</u> %	
5 Emergency Surcharge 6 Excavation Permit Review Fee	14.00 Each	14.00 Each		
a. Exceeding 300 Feet	1116.16 Each	1198.00 Each	7.33%	
	Occurrence	Occurrence,		
		Exceeding 300 Feet		
b. Shorter than 300 Feet or Within One City Block	381.97 Each	433.00 Each	13.36%	
	Occurrence	Occurrence,		
		Shorter than		
		300 Feet or		
		Within One City Block		
7 Extension of Excavation Permit	170.04 Permit	201.00 Permit	18.21%	
B. EXCAVATION PERMIT (UTILITY COMPANIES ONLY)		Estate Forms	. 3.11.1	
1 Permit	No Fee	No Fee		
2 Inspection for Excavation Permit				
a. One Hour Minimum Inspection Fee (Normal Operating Hours)	172.22 Hour	201.00 Min 1 Hour	<u>16.71</u> %	
		•		
 b. One Hour Minimum Inspection Fee (Outside Operating Hours) 	257.24 Hour	301.00 Min 1 Hour	<u>17.01</u> %	

Effective July 1, 2019					% CHANGE	
FEE DESCRIPTION	FEE	UNIT	FEE	UNIT		
3 Street Obstruction Fee		25 Lin/Ft. Per Day		25 Lin/Ft, Per Day		
4 Violation of Mandatory Completion Notice	658.36		<u>710.00</u>	•	<u>7.84</u> %	
5 Emergency Surcharge	14.00	Each Application	14.00	Each Application		
6 Excavation Permit Review Fee						
a. Exceeding 300 Feet	1116.16	Each Occurrence, Exceeding 300 Feet	<u>1198.00</u>	Each Occurrence, Exceeding 300 Feet	<u>7.33</u> %	
b. Shorter than 300 Feet or Within One City Block	381.97	Each Occurrence	433.00	Each Occurrence, Shorter than 300 Feet or Within One City Block	<u>13.36</u> %	
C. COMMENCING WORK FOR WHICH A PERMIT, IN ACCORDANCE WITH OAKLAND MUNICIPAL CODE SECTIONS 12.04.110, 12.32, 13.08.040, AND 12.12 ET. AL. IS REQUIRED WITHOUT FIRST HAVING OBTAINED A PERMIT 1 Contractor use of unmarked vehicles to evade Oakland Municipal Code 12.12 et. al. requirement to notify the City's	1,000.00	Each Occurrence	1,000.00	Each Occurrence		
Community and Economic Development Agency for inspection.	•					
2 Failure to notify the City of the time and project locations or inform the City of the names, time and locations of all subcontractors/contractors employed by you when working in the City Right-Of-Way per Oakland Municipal Code 12.12 et. al.	1,000.00	Each Occurrence	1,000.00	Each Occurrence		
D. REPAIR OF SIDEWALKS, DRIVEWAYS, CURBS, AND GUTTERS						
1 City-Performed Repairs - Voluntary						
a. Repair	Actual		Actual			
b. Interest on the Unpaid Balance		Year		Year		
c. Interest on the Unpaid Balance, Low Income Loan Program	5%	Year	5%	Year		
d. Administrative Fee	658.36	Abatement	658.36	Abatement		
2 City-Performed Repairs - Mandatory						
a. Repair	Actua	Cost	Actual	Cost		
b. Collection Surcharge	2%	Repair	2%	Repair		
c. Administrative Fee		Abatement		Abatement		

Effective July 1, 2019		NT FEE 018-19)	PROPOS (FY 20		% CHANGE
FEE DESCRIPTION	FEE	UNIT	FEE	UNIT	
E. SEWER-ABATEMENT					
4 Voluntary	14				
a. Construction Contract	Actual	Cost	Actual	Cost	
b. Interest on the Unpaid-Balance	10%	Year	10%	Year	
e. Interest on the Unpaid Balance, Low Income Loan Program	5%	Year	5%	Year	
d. Administrative Fee	674.71	Abatement	674.71	Abatement	_
2 Mandatory			ě		
a. Construction Contract	Actual	Cost	Actual	teeD	
b. Collection Surcharge	2 %	Abatement	2%	Abatement	
e. Administrative Fee	1,747.27	Abatement	1,747.27	Abatement	<u>0.00</u> %

Effective July 1, 2019	CURRENT FEE (FY 2018-19)				% CHANGE	
FEE DESCRIPTION	FEE	UNIT	FEE	UNIT		
F. INSPECTION OF SIDEWALKS, DRIVEWAYS CURBS AND GUTTERS				, i		
1 Permit (includes maximum 2 hours of Inspection)	343.35	Permit	<u>433.00</u>	Permit	26.11%	
a. Sidewalk and/or Driveway over 200 sq ft	0.93	Square Foot	0.93	Square Foot		
 b. Curb and Gutter over 35 linear feet 	3.27	Linear Foot	3.27	Linear Foot		
2 Additional inspection Hours						
a. Normal Operating Hours	172.22	the state of the state of	201.00		<u>16.71</u> %	
b. Not During Normal Operating Hours	257.24		301.00		<u>17.01</u> %	
3 Voluntary Repair Coordinated with City Project G. REPAIR OF SIDEWALK, DRIVEWAYS, CURBS, AND GUTTERS	. No	Fee	No	Fee		
1 Repair of City tree damaged sidewalk by private property owner					•	
a. Collection Surcharge	No	Fee	No	Fee		
b. Administrative Fee	No	Fee	No	Fee		
H. DRIVEWAY APPEALS						
 Grade I - Minimum Code Deviations Requiring Limited Staff Time 	619.12	? Appeal	625.31 - <u>619.12</u>	Appeal	0.00%	
2 Grade II - Code Violations Found During Plan Checking or Field Inspection Requiring Field Review by Management	619.12	2 Appeal	6 <u>25.31-619.12</u>	Appeal	0.00%	
3 Appeals for Projects in Design Stage	830.58	Appeal	838-89-830.58	Appeal	0.00%	
4 Appeals to City Council	830.58	Appeal	838.89-830.58	Appeal	0.00%	
ADMINISTRATION - APPLIES TO: ENGINEERING AND RIGHT OF WAY MANAGEMENT A. PERMIT APPLICATION FEE 1 Building, Electrical, Mechanical, Plumbing Permits						
a. Filing	13.00) Permit	13.00	Permit		
b. Routing - Project Value \$2,000 or Less) Permit		Permit		
c. Routing - Project Value \$2,001 or Greater		Permit		Permit		
d. Routing - Application and Issuance by Internet Connection		Permit		Permit		
2 Permit Intake						
a. Filing) Permit		Permit		
b. Routing	57.00) Permit	57.00	Permit		
3 Mailing and Handling Charges Per 25-Count-for-Permit- Application Forms	Actual-cos or 11.00 minimun	.	Actual-cost-or Mailing 11.00 minimum)		
4 Service Charge for Verification of Proof of License and Workers Compensation Information Required by State Law for Approval of Permit Application	13.00	Verification	13.00	Verification		
5 Zoning-Sign-Off	72.00)-Sign-Off	72.0 0	-Sign-Off		
B. PLANS/MAP PHOTO COPY (COPIES LESS THAN 11"x17")	1.00) Мар	1.00) Map		
C. DOCUMENT RESEARCH FEE	64.06	per hour	64.00	per hour		
D. PROCESS BILLING APPEALS AND REFUND REQUESTS THAT ARE DETERMINED TO BE UNFOUNDED	110.00) Appeal	111,10 110.00	Appeal	0.00%	
E. PROCESS BILLING APPEALS WITH REFERRAL TO "COLLECTIONS"	318.00	O-Appeal	321.18	-Appeal	<u>1.00</u> %	
F. PROCESS-BILLING APPEALS-FOR-SECOND- RESEARCH/REVIEW	410.00	O-Appeal	111.10	Appeal	<u>1.00</u> %	

Effective July 1, 2019	CURRENT FEE (FY 2018-19)	PROPOSED FEE (FY 2019-20)	% CHANGE	
FEE DESCRIPTION	FEE UNIT	FEE UNIT		
G. PROCESSING SECURITY DEPOSITS (BONDS, CASH, CERTIFICATE OF DEPOSITS, ETC.)	344.00 Each	347.44 <u>344.00</u> Each	0.00%	
H. RECORDS MANAGEMENT & TECHNOLOGY ENHANCEMENT FEE	14.75% All Permit & Code Enforcemen	Code		
	t Fees, Penalties, & Interest	Fees, Cost, Penalties, & Interest		
I. COLLECTIONS PERMITS & CODE ENFORCEMENT				
1 Alameda County Collection Surcharge on General Levy2 City Collection Transfer to or Rescission from County	1.70% Lien 3.00% Lien	1.70% Lien 3.00% Lien		
3 Interest on Unpaid Fees and Penalties	10.00% Annual	10.00% Annual		
J. COURIER SERVICE	Actual Cost Each	Actual Cost Each		
K. CERTIFICATION OF DOCUMENTS	1.00-Page	1.00 Page		
NGINEERING				
A. PATH VACATION	5,154.00 Proceeding	5,154.00 Proceeding		
B. STREET VACATION	4 000 00 Ohrook	4 000 00 044		
1 Summary Vacation	4,980.00 Street	4,980.00 Street		
2 General Vacation	5,154.00 Street	5,154.00 Street		
3 Notifications	1,060.00 Block	1,060.00 Block		
C, EASEMENT - DEDICATION OR VACATION	4 000 00 5	4 000 00 5		
1 City Council Action	4,980.00 Easement	4,980.00 Easement		
2 City Engineer Action	2,564.00 Easement	2,564.00 Easement		
3 Shared Access Engineering Review	1,804.00 Easement	1,804.00 Easement		
D. CERTIFICATE OF COMPLIANCE 1 For Work Through Six Hours	1,311,00 Certificate	1,311.00 Certificate		
2 For Work After Six Hours	190.00 Hour or Fraction of	216.00 Hour or	13.689	
E. ENCROACHMENT IN THE PUBLIC RIGHT OF WAY OR PUBLIC EASE		Fraction of		
1 City Engineer Action	···			
a. New encroachment	1,781.00 Permit	1,781.00 Permit		
b. Existing Encroachment	3,176.00 Permit	3,176.00 Permit		
 c. Private Party bike rack installation, in accordance with City design process 	74.00 Permit	74.00 Permit		
d. New Bike Share Station Encroachment	1,781.00 Permit	1,781.00 Permit		
e. Encroachment for R3 Occupancy	1,781.00 Permit	1,781.00 Permit		
f. Amendment or Recession	1,084.00 Permit	1,084.00 Permit		
2 City Council Action	4,980.00 Permit	4,980.00 Permit		
F. TRACT MAP				
1 Tentative Map	3,761.00 Map	3,761.00 Map		
2 Final Map	5,817.00 Tract	5,817.00 Tract		
3 Tentative Map - Each Lot over 5	354.00 Lot	354.00 Lot		
4 Certificate of Correction	1,157.00 Certificate	1,157.00 Certificate		
5 Subdivision Improvement Agreement	1,593.00 Agreement	1,593.00 Agreement		
6 Amended Final Map 7 Revisions to Final Map, Tentative Map, or SIA	1,709.00 Map	1,709.00 Map		
- Danislas Onassilina Hausa	100 CC Hour or	100 16 Hours	E 046	

a. Regular Operating Hours

b. Overtime Hours

G. STREET DEDICATION

189.66 Hour or Fraction of

Fraction of

285.58 Hour or

4,980.00 Street

199,16 Hour or

298.74 Hour or

4,980.00 Street

Fraction of

Fraction of

<u>5.01</u>%

<u>4.61</u>%

Effective July 1, 2019	CURRENT FEE (FY 2018-19)	PROPOSED FEE (FY 2019-20)	% CHANGE
E DESCRIPTION	NAME - 1 1 1 1 1 7		
11 CEDECT MANE CHANCE	FEE UNIT	FEE UNIT	
H. STREET NAME CHANGE	4,980.00 Street	4.000.00 Stroot	
1 Application		4,980.00 Street	
2 Notifications	1,196.00 Block	1,196.00 Block	
I. REVIEW OF PUBLIC INFRASTRUCTURE PERMIT			
1 \$1 to \$5,000 Construction Valuation	1,000.00 Plan / Improveme nt	1,000.00 Plan / Improvement	
2 \$5,001 to \$10,000 Construction Value	3,046.00 Plan / Improveme nt	3,046.00 Plan / Improvement	
3 \$10,001 - \$50,000 Construction Value	3,046.00 1st \$10,000 73.00 Each Additional \$1,000 or Fraction Thereof	3,046.00 1st \$10,000 73.00 Each Additional \$1,000 or Fraction Thereof	
	Moreon	mereor	
4 \$50,001 - \$100,000 Construction Value	5,966.00 1st \$50,000 52.00 Each Additional \$1,000 or Fraction Thereof	5,966.00 1st \$50,000 52.00 Each Additional \$1,000 or Fraction Thereof	
5 \$100,001 - \$500,000 Construction Value	8,566.00 1st 47.00 \$100,000 Each Additional \$1,000 or Fraction Thereof	8,566.00 1st \$100,000 47.00 Each Additional \$1,000 or Fraction Thereof	
6 \$500,000 - \$2,500,000 Construction Value	27,366.00 1st 45.00 \$500,000 Each Additional \$1,000 or Fraction Thereof	27,366.00 1st \$500,000 45.00 Each Additional \$1,000 or Fraction Thereof	
7 Over \$2,500,000 Construction Value	117,366.00 1st 21.00 \$2,500,000 Each Additional \$1,000 or Fraction Thereof	117,366.00 1st 21.00 \$2,500,000 Each Additional \$1,000 or Fraction Thereof	
8 General Plan Surcharge (Assessed On All P-JOB Permits)	0.17% of Review	0.17% of Review	
9 Extension of P-Job Permit for Work Incomplete After One Year	909.00 Plan/ Improveme	909.00 Plan/ Improvement	
10 Review of Plan Revisions			
a. Regular Working Hours	174.00 Hour or Fraction of	201.00 Hour or Fraction of	<u>15,52</u> %
b. Outside of Regular Working Hours	285.58 Hour or Fraction of	301.00 Hour or Fraction of	<u>5.40</u> %
J. FRANCHISE APPLICATION OR RENEWAL	5 077 00 T		
1 Personal Services Fee Schedule	5,677.00 Permit	5,677.00 Permit	
K. SPUR TRACK	4,631.00-Permit	4 ,631.00-Permit	
K. CONSULTATION REQUESTED FOR PRELIMINARY REVIEW	189.66 Hour or Fraction of	199.16-Hour or Fraction of	<u>5.01</u> %—
OF IMPROVEMENTS AND CONSTRUCTION PROJECTS L MYLAR PLAN RETRIEVAL	8.00 Plan	8.00 Plan	

Effective July 1, 2019	CURRENT (FY 2018		PROPOS (FY 20		% CHANGE
EE DESCRIPTION	FEE UN	NIT	FEE	UNIT	
M. CITY OF OAKLAND MAPS AND PLANS	<u> </u>	<u></u>			
1 2,400 Scale	15.00 Ma	ар	15.00	Мар	
2 1,500 Scale	15.00 Ma	ар	15.00	Мар	
3 Plans (copies larger than 11"x17")	15.00 Sh	neet	15.00	Sheet	
N. S-11 ENGINEERING REVIEW	698.00 Re	eport	698.00	Report	
O. PARCEL MAP					
1 Tentative Map	1,357.00 Ma	ар	1,357.00	Мар	
2 Parcel Map	1,589.00 Ma	ар	1,589.00	Мар	
3 Amended Tentative Map or Parcel Map	562.00 Ma	ар	590.10 _562.00	Мар	0.00%
4 Revisions to Tentative Map or Parcel Map					
a. Regular Working Hours	189.66 Ho	our or	199.16	Hour or	5.01%
· · · · · · · · · · · · · · · · · · ·	Fra	action of		Fraction of	
b. Outside of Regular Working Hours	285.58 Ho	our or	298.74	Hour or	4.61%
•	Fra	action of		Fraction of	
5 Certificate of Correction	484.00 Ce	ertificate	484.00	Certificate	
P. EIR-ENGINEERING-REVIEW					
4 Application	1,395.00-Re	eview		Review	
2 Revisions	189.66-Ha	our-or-		Hour or	
	Fre	action-of		Fraction of	
Q. INSPECTION OF PUBLIC INFRASTRUCTURE					
1 Basic Fee	8.50% Va		8.50%	Value of	
		proveme		Improvement	
2 \$1 to \$100,000	8.50% Va Im nt	proveme	8.50%	Value of Improvement	
3 \$100,001 to \$500,000	\$8,500 + Va 8% Im nt	proveme	\$8,500 + 8%	Value of Improvement	
4 \$500,000+	\$40,500 + Va 7.5% Im	alue of proveme	\$40,500 + 7.5%	Value of Improvement	
5 Outside of Regular Working Hours	nt 261.60 Ho		301.00	Hour or	15.06%
5 Outside of Regular Working Flodis		action of	501.00	Fraction of	10.00
R. CONSTRUCTION-SITE-MONITORING					
-(DUST, NOISE, C3-related-to-Public-Improvements)					
1 Plan Review	2,595.00-Re	eview		Review	
2 Basio	436.00-Ins			Inspection	
3 Over 3 Inspections	474.40-Ins	-		Inspection	
4 Greek and Illicit Discharge Enforcement of the Greek-Protection-Storm- Water Management and Discharge Control Ordinance	436 . 00-Ins	•		Inspection	
S. PERMIT APPLICATION REVIEW 1 Permit Application Review and Processing Outside of Regular Working Hours	285.58 Ho	our or action of	288.44 _ <u>285,58</u>	Hour or Fraction of	0.00%
U. LOT LINE MERGER AND ADJUSTMENT	320.00 Ce		320.00	Certificate	
V. PLAN CHECK AND INSPECTION FOR SITE DEVELOPMENT NOT RELATED TO ANY OTHER REQUIRED PERMIT	, 220.00, 00		V24,00		
4 Application	60.00-∧p	plication	60.00	-Application	
2 Plan Cheek	189.66-H e Fr i	our-or- action-of	216.00	Hour or- Fraction of	<u>13.80</u> %
3 Inspection	174.40 Ho	our-or-	201.00	Hour-or-	45.259
O INOPOSITION		action-of	201.00	Fraction of	10.201

Effective July 1, 2019	CURRENT FEE (FY 2018-19)	PROPOSED FEE (FY 2019-20)	% CHANGE	
FEE DESCRIPTION	FEE UNIT	FEE UNIT		
S. OBSTRUCTION PERMITS				
1 Short-term Permits (Maximum of 14 Days)			1.7	
a. Metered Area	34.50 Meter / Day	34.50 Meter / Day		
b. Un-metered Area	17.00 25 Ft / Day	17.00 25 Ft / Day		
c. No Parking Anytime Sign	3.00 Sign	3.00 Sign		
2 Long-term Permits (15-180 Day Maximum)		•		
a. Metered Area	1,037.00 Meter / 30	1,037.00 Meter / 30		
b. Un-metered Area	519.00 25 Ft / 30	519.00 25 Ft / 30		
X. MISCELLANEOUS ENGINEERING REVIEW				
1 Regular Working Hours	189.66-Hour-or-	216.00 Hour or-		
	Fraction of	Fraction of		
2 Outside of Regular Working Hours	285.58- Hour-or-	324.00 Hour or-	_	
	Fraction of	Fraction of		
T. PAY TELEPHONE PERMIT				
1 Application Processing	365:00-Pay-	Pay		
2 Annual Renewal	103.00-Pay	Pay		
3 Late-Renewal	214:00-Pay-	Pay -		
4 Reclaiming-Removed-Pay Phone	496.00 Pay-	Pay		
U. Transportation/Traffic Project Review-	10% Consultant	10% Consultant-		
	fees	fees		
1 Records Management Fee <u>& Technology Enhancement Fee</u>	9.50% Consultant fees	14.75% Consultant fees		
AA. PRIVATE SEWER ASSESSMENT DISTRICT (PSAD)				
1 Application	-4,980.00 District	4,980.00 District		
2 Assessment-Collection	— 348.00 Lot	348.00 Lot		



Effective July 1, 2019

Department of Transportation

Current Fee (FY 18-19) Proposed Fee (FY 19-20)

%

FEE DESCRIPTION

FEE UNIT

FEE UNIT

Change

TO DECOMINATE OF THE PROPERTY	ice out	TEC OIII	Onange
PARKING MANAGEMENT			
B. OFF-STREET PARKING FACILITIES			
1 Franklin Parking Plaza			
a. Basic Fees			
1 Transient Parking (Automobiles) MAX	4.00 Space / Hr	6.00 Space / Hr	50.00%
2 Daily Maximum (Automobiles) MAX	24.00 Space / Day	36.00 Space / Day	50.00%
3 Monthly Parking (Reserved) MAX	250.00 Space / Month	300,00 Space / Month	20.00%
4 Monthly Parking (Unreserved) MAX	190.00 Space / Month	240.00 Space / Month	26,32%
5 Overnight Parking (Close to Open) Max	4.00 Space	6.00 Space	<u>50.00%</u>
6 Motorcycles Monthly Parking (Unreserved) MAX	75.00 Monthly	75.00 Monthly	0.00%
7 Bicycles	Free	Free	
b. Special Fees	00 00 Ti-t4	40.00 Tisket	
Lost Ticket MAX Monthly Access Card Set up and Purchase MAX	30.00 Ticket 15.00 Card	42.00 Ticket	40.00%
3 Replacement Card MAX	15.00 Card	25,00 Card	<u>66,67%</u> 33,33%
4 Penalty for Monthly Parking Paid After the 7th of the	15.00 Card	20.00 Card 20.00 Card	33.33% 33.33%
5 Special Event Parking MAX	20.00 Space/Event	25.00 <u>Space/Event</u>	25.00%
2 Clay Street Garage	20.00 Opaco/Lvent	SOLOO OPROGEDANT	20,0070
a. Basic Foes			
1 Transient Parking-(Automobiles) MAX	6.00 Space / Hr	6.00 Space / Hr	<u>0.00%</u>
2 Daily (Automobiles) MAX	36.00 Space-/-Day	36.00 Space / Day	0.00%
3 Menthly Parking (Reserved) MAX	275.00 Space / Month	275.00 Space / Month	0.00%
4 Monthly Parking (Unreserved) MAX	225.00 Space /- Month	225.00 Space /-Month	0.00%
5 Motorcycles Monthly (Unreserved) MAX	80,00 Space / Month	80.00 Space / Month	0.00%
6 Overnight Parking (Glose-to-Open) MAX	4.00 Space / Night	4.00 Space /- Night	0.00%
7 Bleyeles	Free	Free	
b. Special Fees			
4 Lost Ticket MAX	36.00 Ticket	36.00 Ticket	0.00%
2 Monthly Access Card Set-up and Purchase MAX	45.00 Gard	25.00 Card	66.67%
3 Replacement Card-MAX	45.00 Card	20.00 Card	33.33%
4 Penalty for Monthly Parking Paid After the 7th of the	15.00 Card	20.00 Card	<u>33,33%</u>
5 Special Event-Parking MAX	20:00 Space /- Day	20.00 Space / Day	0.00%
Pacific Renaissance Plaza Garage a. Basic Fees			
Transient Parking (Automobiles) MAX	3.00 Space / Hr	4.00 Space / Hr	33,33%
2 Daily (Automobiles) MAX	24,00 Space / Day	30.00 Space / Day	25,00%
3 Monthly Parking (Unreserved) Monday through Sunday	200.00 Space / Month	240,00 Space / Month	20.00%
MAX			
4 Monthly Parking, Monday through Friday MAX	180.00 Space /- Month	180:00 Space / Month	
5 Evening Rate After 5:00 pm to Closing Time MAX	5.00 Space	5.00 Space	
6 Overnight Parking (Close to Open) MAX	6.00 Space / Night	6.00 Space / Night	
7 Special Event MAX	20.00 Space	30.00 Space	50.00%
8 Bicycles b. Special Fees	Free	Free	
1 Lost Ticket MAX	30,00 Ticket	36 00 Ticket	20.000
2 Monthly Access Card Set up and Purchase MAX	15.00 Card	36.00 <u>Ticket</u> 25.00 <u>Card</u>	<u>20.00%</u> 66,67%
3 Replacement Card MAX	15,00 Card	20.00 Card	33.33%
4 Penalty for Monthly Parking Pald After the 7th of the	15,00 Card	20.00 Card	33.33%
4 Daiziei Garage		PAINT THIS	20,0270
a. Basic Fees			
1 Transient Parking (Automobiles) MAX	6.00 Space / Hr	8.00 Space / Hr	33.33%
2 Daily (Automobiles) MAX	36.00 Space / Day	36.00 Space / Day	0.00%
3 Overnight Parking (Close to Open) MAX	4.00 Space / Night	6.00 Space / Night	50.00%
4 Monthly Parking (Reserved) MAX	275.00 Space / Month	300.00 Space / Month	9,09%
5 Monthly Parking (Unreserved) MAX	225.00 Space / Month	250.00 Space / Month	11.11%
6 Motorcycle Monthly Parking (Unreserved) Max	80.00 Space / Month	80.00 Space / Month	0.00%
7 Bicycles	Free	Free	
b. Special Fees	00.00 51.1.1		
1 Lost Ticket MAX	36.00 Ticket	54.00 Ticket	50.00%
2 Monthly Access Card Set up and Purchase MAX	15.00 Card	25.00 Card	<u>66.67%</u>
3 Replacement Card MAX 4 Republic for Monthly Parking Rold Affect the 7th of the	15.00 Card	20.00 Card	33.33%
4 Penalty for Monthly Parking Paid After the 7th of the 5 Special Event Parking MAX	15.00 Card	20.00 Card	<u>33,33%</u>
a ahadia Ekalit Latvilla IMWV	20.00 Space / Day	20.00 Space / Day	0.00%



Effective July 1, 2019

Department of Transportation

	Current Fee (FY 18-19)	Proposed Fee (FY 19-20)	%
E DESCRIPTION	FEE UNIT	FEE UNIT	Change
5 Medical Hill Site No. 1 (Medical Hill Garage)			
a. Basic Fees			
1 Transient Parking (Automobiles) MAX	6.00 Space / HR	6.00 Space / HR	0.00%
2 Dally Maximum (Automobiles)	24.00 Space / Day	36.00 Space / Day	50.00%
3 Monthly Parking (Unreserved) MAX	200.00 Space / Month	200.00 Space / Month	0.00%
4 Motorcycles	3.00 Space / Day	3.00 Space / Day	0.00%
5 Bicycles	Free	Free	
b. Special Fees	30.00 Cord	30,00 Card	0.000/
1 Lost Ticket MAX 2 Monthly Access Card Set up and Purchase MAX	30.00 Card 15.00 Card	25.00 Card	0.00%
3 Replacement Card MAX	15.00 Card	20.00 Card	66,67% 33,33%
4 Penalty for Monthly Parking Paid After the 7th of the	15.00 Space	20.00 Space	33,33%
5 Special Event Parking MAX	20.00 Space	25.00 Space	25,00%
6 Telegraph Parking Plaza	24,00 0000	<u> </u>	20,0070
a. Basic Fees			
1 Transient Parking (Automobiles) MAX	4.00 Space / Hr	6.00 Space / Hr	50,00%
2 Dally Maximum (Automobiles) MAX	24.00 Space / Day	30,00 Space / Day	25,00%
3 Monthly Parking (Unreserved) MAX	190.00 Space / Month	230.00 Space / Month	<u>21.05%</u>
4 Motorcycle Monthly Parking (Unreserved) Max	95.00 Space / Month	95.00 Space / Month	0.00%
5 Overnight Parking (Close to Open) MAX	4.00 Space / Night	6.00 Space / Night	<u>50,00%</u>
b. Special Fees		•	
1 Lost Ticket MAX	30.00 Ticket	36.00 <u>Ticket</u>	<u>20.00%</u>
2 Monthly Access Card Set up and Purchase MAX	15.00 Card	25.00 Card	66,67%
3 Replacement Card MAX	15.00 Card	20.00 Card	33,33%
4 Penalty for Monthly Parking Paid After the 7th of the	15.00 Card 20.00 Space	20,00 <u>Card</u> 30,00 <u>Space</u>	33,33% 50,00%
5 Special Event Parking MAX 7 1200 Harrison Frank Mar Garage	20.00 Space	30.00 Space	50.00%
a, Basic Fees			
1 Transient Parking (Automobiles) MAX	3,00 Space / Hr	4.00 Space / Hr	33,33%
2 Dally Maximum (Automobiles) MAX	24.00 Space / Day	30.00 Space / Day	25.00%
3 Monthly Parking (Reserved) MAX	225.00 Space / Month	275.00 Space / Month	22,22%
4 Monthly Parking (Unreserved) MAX	180,00 Space / Month	225.00 Space / Month	25,00%
5 Overnight Parking (Close to Open) MAX	4.00 Space / Night	6.00 Space / Night	50.00%
6 Bicycles	Free	Free	
b. Special Fees			
1 Lost Ticket MAX	30.00 Ticket	36.00 Ticket	20,00%
2 Monthly Access Card Set up and Purchase MAX	15.00 Card	25.00 Card	66.67%
3 Replacement Card MAX	15.00 Card	20.00 Card	33.33%
 Penalty for Monthly Parking Paid After the 7th of the Special Event Parking MAX 	15.00 Card 20.00 Space	20.00 Card	33.33%
8 Montclair Parking Garage	zo.oo opace	30.00 Space	50,00%
a. Basic Fees			
1 Hourly Parking (Automobiles) MAX	2.00 Space / Hour	3,00 Space / Hour	50.00%
2 Dally Maximum (Automobiles) MAX	10.00 Space / Day	12.00 Space / Day	20,00%
3 Overnight Parking (Close to Open) MAX	4.00 Space / Night	4.00 Space / Night	0.00%
4 Monthly Parking (Unreserved) MAX	100,00 Space / Month	120.00 Space / Month	20.00%
5 Motorcycles Dally MAX	4.00 Space	4.00 Space	0.00%
6 Bicycles	Free	Free	
7 Early Bird in by 9:30 am MAX	8.00 Space / Day	8.00 Space / Day	0.00%
8 Evening after 4:00 pm till Closing Time MAX	4.00 Space / Day	4.00 Space / Day	0.00%
b. Validations Tickets (Max. 2 hrs per ticket)	100,00 Book of 100	100.00 Book of 100	0.00%
c. Special Fees 1 Lost Ticket MAX	10.00 Tleket	40.00 Tiete-4	0.000
2 Monthly Access Card Set up and Purchase MAX	12.00 Ticket 15.00 Card	12.00 Ticket	0.00%
3 Replacement Card MAX	15,00 Card	<u>25.00 Card</u> 20.00 Card	66,67 <u>%</u> 33,33%
4 Penalty for Monthly Parking Paid After the 7th of the	15.00 Card	20.00 Card	33.33%
5 Special Event Parking MAX	20.00 Space	20.00 Space	0.00%
9 UCOP Garage	Lotto ognos	10,00 0,000	0.0070
a. Basic Fees			
1 Translent Parking (Automobiles) MAX	3.00 Space / Hr	3.00 Space / Hr	0.00%
2 Dally (Automobiles) MAX	24.00 Space / Day	24.00 Space-/-Day	0.00%
3 Monthly Parking (Unreserved) MAX	200,00 Space / Month	200:00 Space / Month	0,00%
4 Monthly Motorcycle Parking (Unrecerved) MAX	90.00 Space / Month	90.00 Space / Month	0.00%
5 Overnight-Parking (Close to Open) MAX	4.00 Space / Night	4.00 Space / Night	0.00%
6 Bicycles	Free	Free	
b. Special Fees	no on Travi	50.00 TU.	
4 Lost Ticket MAX	30.00 Ticket	30.00 Ticket	0.00%
2 Monthly Access Card Set up and Purchase MAX 3 Replacement Card MAX	45.00 Card	25.00 Card	<u>66.67%</u>
3 Replacement Card MAX	15.00 Card	20.00 Card	33.33%



Effective July 1, 2019

Department of Transportation

	Current Fee	Proposed Fee		
	(FY 18-19)	(FY 19-20)	%	
FEE DESCRIPTION	FEE UNIT	FEE UNIT	Change	
4 Penalty for Monthly Parking Paid After the 7th of the	15.00 Gard	20.00 Card	33.33%	
5 Special Event-Parking MAX	20.00 Space	20.00 Space	0.00%	
10 City Center West Garage				
a. Basic Fees				
1 Transient Parking (Automobiles) MAX	6.00 Space / Hr	8,00 Space / Hr	<u>33,33%</u>	
2 Daily (Automobiles) MAX	40.00 Space / Day	48.00 Space / Day	20.00%	
3 Monthly Parking (Reserved) MAX	275.00 Space / Month	325.00 Space / Month	18.18%	
4 Monthly Parking (Unreserved) MAX	210.00 Space / Month	250.00 Space / Month	<u>19.05%</u>	
5 Monthly Motorcycle Parking (Unreserved) MAX	90,00 Space / Month	90.00 Space / Month	0.00%	
6 Overnight Parking (Close to Open) MAX	6.00 Space / Night	6.00 Space / Night	0,00%	
7 Bicycles b. Special Fees	Free	Free		
1 Lost Ticket MAX	40.00 Ticket	54 00 Ticket	35.00%	
2 Monthly Access Card Set up and Purchase MAX	15.00 Card	<u>54,00 Ticket</u> 25,00 <u>Card</u>	35.00%	
3 Replacement Card MAX	15.00 Card	20.00 Card	<u>66.67%</u> 33,33%	
4 Penalty for Monthly Parking Paid After the 7th of the	15.00 Card	20,00 Card	<u>33,33%</u> 33,33%	
5 Special Event Parking MAX	20.00 Space	30.00 Space	50.00%	
11 Franklin 88 Garage	20,00 0,000	90.99 <u>90000</u>	55.00,70	
a. Basic Fees				
1 Transit Parking (Automobiles) MAX	3.00 Space / Hr	3.00 Space / Hr	0.00%	
2 Dally (Automobiles) MAX	24.00 Space / Day	24.00 Space / Day	0.00%	
3 Overnight Parking (Close to Open) MAX	4.00 Space / Night	4.00 Space / Night	0.00%	
4 Monthly Parking (Unreserved) MAX	200.00 Space / Month	200.00 Space / Month	0.00%	
5 Monthly Parking Mon-Fri (Unreserved) MAX	180.00 Space / Month	180.00 Space / Month	0.00%	
6 Monthly Parking Tandem (Unreserved) MAX	280,00 Space / Month	280.00 Space / Month	0.00%	
7 Motorcycles Daily MAX	7.00 Space / Day	7.00 Space / Day	0.00%	
8 Bicycles	Free	Free		
b. Special Fees				
1 Lost Ticket MAX	30.00 Ticket	30,00 Ticket	0.00%	
2 Monthly Access Card Set up and Purchase MAX	15.00 Card	25.00 Card	<u>66,67%</u>	
3 Replacement Card MAX	15.00 Card	20.00 Card	<u>33,33%</u>	
4 Penalty for Monthly Parking Paid After the 7th of the	15.00 Card	20.00 Card	<u>33.33%</u>	
5 Special Event Parking MAX	20.00 Space	20.00 Space	0.00%	
12 Grand Avenue District Municipal Parking Lot as Described by	4.00 0 444			
a. Hourly Parking MAX	4.00 Space / Hour	4.00 Space / Hour	0.00%	
b. Monthly Parking MAX	80.00 Space / Month	80.00 Space / Month	0.00%	
c. Special Event MAX	10.00 Space	15.00 Space	<u>50.00%</u>	
 d. Replacement of Monthly Parking Tag 13 Parkway District Municipal Parking Lot as Described by Section 	80,00 Tag	80.00 Tag	0.00%	
a. Hourly Parking MAX	4.00 Space / Hour	4,00 Space / Hour	0.00%	
b. Monthly Parking MAX	80.00 Space / Month	80.00 Space / Month	0.00%	
c. Special Event MAX	10.00 Space	15.00 Space	50.00%	
d. Replacement of Monthly Parking Tag	80.00 Tag	80.00 Tag	0.00%	
14 Piedmont Avenue Municipal Parking Lot as Described by				
a. Hourly Parking MAX	4.00 Space / Hour	4.00 Space / Hour	0.00%	
b. Monthly Parking MAX	80.00 Space / Month	80,00 Space / Month	0.00%	
c. Special Event MAX	10.00 Space	15.00 Space	50,00%	
d. Replacement for Monthly Parking Tag	80.00 Tag	80.00 Tag	0.00%	
15 Scout Road & Mountain Blvd. Parking Lot				
a. Monthly Parking (Unreserved) MAX	80.00 Space / Month	80.00 Space / Month	0.00%	
b. Special Event MAX	10.00 Space	10.00 Space	0.00%	
c. Replacement for Monthly Parking Tag	80.00 Tag	80,00 Tag	0.00%	
16 Lake Park Avenue Parking Lot		:		
a. Hourly Parking MAX	4.00 Space / Hour	4.00 Space / Hour	0.00%	
b. Monthly Parking MAX	80.00 Space / Month	90.00 Space / Month	<u>12,50%</u>	
c. Special Event MAX	10.00 Space	15.00 Space	<u>50.00%</u>	
d. Replacement for Monthly Parking Tag	80.00 Tag	90.00 <u>Taq</u>	12.50%	
17 Henry J Kaiser Convention Center Parking Lot	4.00 00000 / 11000	100 0 111		
a. Hourly Parking MAX	4.00 Space / Hour	4.00 Space / Hour	0.00%	
b. Monthly Parking MAX	90.00 Space / Month	90.00 Space / Month	0.00%	
c. Special Event MAX	10.00 Space	15.00 Space	50,00%	
d. Replacement of Monthly Parking Tag	80.00 Tag	80.00 Tag	0.00%	
18 Lakeshore Ave Parking Garage	120 00 Spans / Marit	100 00 Cpg / M	0.000/	
Monthly Parking, Mon-Fri (Automobile) Max Replacement for Monthly Parking Tag	120,00 Space / Month 120,00 Tag	120.00 Space / Month	0.00%	
b. Replacement for Monthly Parking Tag 19 1800 San Pablo Lot	120.00 1 dg	120,00 Tag	0.00%	
a. Hourly Parking MAX	4.00 Space / Hour	4.00 Space / Hour	0.00%	
b. Monthly Parking MAX	200.00 Space / Month	200.00 Space / Month	0.00%	
c. Special Event MAX	15.00 Space	20.00 Space	33.33%	
p		-	-210010	



Effective July 1, 2019

Department of Transportation

	Current Fee (FY 18-19)	Proposed Fee (FY 19-20)	%	
FEE DESCRIPTION	FEE UNIT	FEE UNIT	Change	
d. Replacement of Monthly Parking Tag 20 Webster-Valdez <u>Garage</u> (Labor Temple) Lot	150.00 Tag	150.00 Tag	0.00%	
a- Hourly-Parking-MAX b- Dally-Minimum-MAX c- Monthly Parking-MAX d- Special-Event-MAX a, Basic Fees	4.00 Space / Heur 15.00 Space / Dey 180.00 Space / Menth 10.00 Space	Space / Hour Space / Day Space / Month Space	<u>-100.00%</u> <u>-100.00%</u> <u>-100.00%</u> -100.00%	
1 Transient Parking (Automobiles) MAX 2 Daily (Automobiles) MAX 3 Monthly Parking (Reserved) MAX 4 Monthly Parking (Unreserved) MAX 5 Monthly Motorcycle Parking (Unreserved) MAX 6 Overnight Parking (Close to Open) MAX	4.00 Space / Hr 15.00 Space / Day 180.00 Space / Month	6.00 Space / Hr 36.00 Space / Day 300.00 Space / Month 240.00 Space / Month 90.00 Space / Month 30.00 Space / Night	50.00% 140.00% 66.67%	
7 Bicycles b. Special Fees 1 Lost Ticket MAX 2 Monthly Access Card Set up and Purchase MAX 3 Replacement Card MAX 4 Penalty for Monthly Parking Paid After the 7th of the	Free	Free 42.00 Ticket 25.00 Card 20.00 Card 20.00 Card		
5 Special Event Parking MAX 21 Fruitvale Lot (35th Ave and International) a. Hourtv Parking MAX b. Monthly Parking MAX c. Special Event MAX d. Replacement of Monthly Parking Tag 22 Eimhurst Lot (Ausion Ave and international) a. Hourtv Parking MAX b. Monthly Parking MAX c. Special Event MAX d. Replacement of Monthly Parking Tag	<u>10,00 Space</u>	30.00 Space 2.00 Space / Hour 100.00 Space / Month 20.00 Space 150.00 Tag 2.00 Space / Hour 100.00 Space / Month 20.00 Space / Month 20.00 Space	<u>200.00%</u>	
21 Damage to Parking Facility 22 After Hours Access to Parking Facility MAX 23 Validation Terminal Deposit MAX 24 Validation Terminal Programming Fee MAX	Actual Cost 25.00 Occurrence 800.00 100.00	Actual Cost 100.00 Occurrence 800.00 100.00	<u>300.00%</u>	

MOBILITY MANAGEMENT

- A. SHARED MOBILITY
 1 Scooter Share Permit Program
 - a. Scooter Share Operator Application Fee
 - b. Annual Scooter Share Operator Permit Fee
 - c. Scooter Parking Fee. Inside Meter Zones
 - d. Annual Scooter Vehicle Permit
 - e. Improper Parking Fine
 - f. Scooter Confiscation Fee (Minimum 1 Hour)

2,500,00 Non-Refundable

30,000.00 Permit

0.10 Per Trip

64.00 Per Vehicle

50.00 Per Parking Event

140.00 Hour or fraction of

Economic & Workforce Development

FY 2019-20 MASTER FEE SCHEDULE

EXHIBIT A: A-3
Economic & Workforce Development



Effective July 1, 2019

ECONOMIC & WORKFORCE DEVELOPMENT

CURRENT FEE (FY 2018-19) PROPOSED FEE (FY 2019-20) FEE UNIT

% CHANGE

Justification for Fee Change

FEE DESCRIPTION

FEE UNIT

ECONOMIC DEVELOPMENT

)					
REAL ESTATE SE	RVICES				
A. PROCESS	S FEE				
	istrative Processing Fee for the Sale of Substandard is City Parcels	2,831.00 P arcel	2,904.00 Parcel	<u>3%</u>	Increased to full cost recovery based on staff time including the COLA, fringe and overhead rates.
	istrative Processing Fee for Surplus Property (Planning hission)	1,902.00 Parcel	<u>1,952.00</u> Parcel	<u>3%</u>	increased to full cost recovery based on staff time including the COLA, fringe and overhead rates.
	ssing Fee for Code Compliance Litigation Guarantees – ential Properties	689.00 Report or of- Actual Cost of- Litigation- Guarantee	713.00 Report or of- or 10% Actual Cost of Litigation Guarantee	<u>3%</u>	Increased to full cost recovery- based on staff time including the COLA, fringe and overhead- rates.
	ssing Fee for Code Compliance Litigation Guarantees— nercial-	689.00 or 10% Report- or 10% or of Actual Cost- of Litigation- Guarantee	713.00 Report or of or 10% Actual Cost of Litigation-Guarantee	<u>3%</u>	Increased to full cost recovery based on staff time including the COLA, fringe and everhead rates.
5 Proces	ssing Fee for Appraisals				
	esidential Properties	973.00 Appraisal	<u>999.00</u> Appraisal	<u>3%</u>	Increased to full cost recovery based on staff time including the COLA, fringe and overhead rates.
	ommercial Properties	1,400.00 A ppraisal	<u>1,436.00</u> Appraisal		Increased to full cost recovery based on staff time including the COLA, fringe and overhead rates.
	istrative Processing Fee for new telecommunication or licenses	2,968.00 Request	3.070.00 Request	<u>3%</u>	increased to full cost recovery based on staff time including the COLA, fringe and overhead rates.



ECONOMIC & WORKFORCE DEVELOPMENT

Effective July 1, 2019	CURRENT FEE (FY 2018-19)	PROPOSED FEE (FY 2019-20)	% Justification for Fee Change
E DESCRIPTION	FEE UNIT	FEE UNIT	CHANGE
7 Administrative processing fee for Telecommunication License Equipment Modification Reviews	2,684.00 Request	<u>2,756.00</u> Request	3% Increased to full cost recovery based on staff time including the COLA, fringe and overhead rates.
Administrative processing fee for new Revenue-Generating Leases and Licenses	2 ,115.00 Request	<u>2,188.00</u> Request	3% Increased to full cost recovery based on staff time including the COLA, fringe and overhearates.
B. EASEMENT REVIEW FEE	2,968.00 E ach	<u>3,050.00</u> Each	3% Increased to full cost recovery based on staff time including the COLA, fringe and overhearates.
BLIC ART PROGRAM			
A. REVIEW AND FACILITATION FEE 1 Public Art proposals for City property initiated by artist or community (with or without City funding) and City-funded or required Public Art proposals for private property	377.00 3 hr Minimum 126.00 per add'l hour	<u>137.00</u> per hour	9% Increased to full cost recovery based on staff time including the COLA, fringe and overhearates.
2 Public Art official gifts to the City	1257.00 10 hr Minimum 126.00 per add'l hour	<u>137.00 per hour</u>	9% Increased to full cost recover based on staff time including the COLA, fringe and overher rates.
B. REVIEW, PERMIT PREPARATION AND PROCESS FEE			
Non-City Public Art projects proposed for Caltrans property. Additional fees apply for projects requiring coordination of multiple City department approvals. C. BUBLIC ART REVIEW FEE FOR RRIVATE DEVISIONMENT.	1257.00 10 hr Minimum	<u>1,372.00</u> <u>Each</u>	9% Increased to full cost recovery based on staff time including the COLA, fringe and overhead rates.



FEE DESCRIPTION

City of Oakland **Master Fee Schedule**

Effective July 1, 2019

ECONOMIC & WORKFORCE DEVELOPMENT

CURRENT FEE (FY 2018-19) FEE UNIT

PROPOSED FEE (FY 2019-20) **FEE UNIT**

1,372.00 Each

% CHANGE

Justification for Fee Change

1 Administrative processing fee for review of Public Art proposals for Private Development (O.M.C. Chapter 15.78).

Additional fees apply for projects placed in the Public Right of Way. See above.

N/A Fee covers staff time to review proposals submitted by project applicants to comply with Oakland Municipal Code Chapter 15.78 Public Art for Private Development. Fee based on staff time including the COLA, fringe and overhead

FILM							
A. FILM-REL	ATED FEES						
	I of City Properties, Facilities, and/or Parklands (Except Center Complex and Dunsmuir House)	500.00	Day for Actual Filming	500.00	Day for Actual- Filming	0.00%	Redundant - should be removed from this section.
a. S	et Preparations	250.0 0	Day	250.00	Day	0.00%	Redundant - should be removed from this section.
b. S	et-Clean-up	250.0 0) Day	250.00	Day	0.00%	Redundant - should be removed from this section.
e. S	till-Photography	50.00	Hour	50.00	Hour	0.00%	Redundant - should be removed from this section.
2 Renta	I of Dunsmuir House (Interior & Exterior)	1,000.00	Day for Actual 4 Filming	1,000.00	Day for Actual Filming	0.00%	Redundant - should be removed from this section.
a. S	et Preparations	500.00) Day	500.00	Day	0.00%	Redundant - should be removed from this section.
b. S	et Clean up	500.00	Day _	500.00	Day	0.00%	Redundant - should be removed from this section.
e . S	till Photography					-0.5	Redundant - should be removed from this section.



ECONOMIC & WORKFORCE DEVELOPMENT

				•	
FEE DESCRIPTI	Effective July 1, 2019	CURRENT FEE (FY 2018-19) FEE UNIT	PROPOSED FEE (FY 2019-20) FEE UNIT	% CHANGE	Justification for Fee Change
3 Film P	ermit for Video Production/Photography	50.00 Day	100.00 Đay	100.00%	Removing for clarity of language - see Still Photography below.
1 Film P	ermit for Major Feature Production	150.00 Day	200.00 Day	<u>33.33%</u>	Increased for cost recovery based on staff time including the COLA and fringe rates.
2 Film F	ermit for Television Production	150.00 Day	250.00 Day	66.67%	Increased for cost recovery based on staff time including the COLA and fringe rates.
3 Film F	ermit for Commercial Advertising Production	150.00 Day	<u>250.00</u> Day		Increased for cost recovery based on staff time including the COLA and fringe rates.
4 Film P	ermit for Industrial <u>or Web-based</u> Production	100.00 Day	200.00 Day	100.00%	Increased for cost recovery based on staff time including the COLA and fringe rates.
5 Film P	ermit for Music Video	100.00 Day	100.00 Day	0.00%	
6 Film P	ermit for Short Subject Production	50.00 Day	50.00 Day	0.00%	
7 Film P	ermit for Still photography	50.00 Day	75.00 <u>Day</u>		Increased for cost recovery based on staff time including the COLA and fringe rates.

Oakland Parks, Recreation, & Youth Development Department

FY 2019-20 MASTER FEE SCHEDULE



R					
Effective J	luly 1, 2018	Current (FY 2018-19)	PROPOSED FEE (FY 2019-20)	%	Justification for Fee Change
DESCRIPTION	•	FEE UNIT	FEE UNIT	CHANGE	
MINISTRATION					
A. AMUSEMENT PARKS			·- "		
	ed for information only; they are set				· · · · · ·
	y service providers and not by the City				
of Oakland)					·
1 Children's Fairyland			•		
a. Admission	NE 9 dans in	10.00 Adult / Child	12,00 Adult / Child	20.000/	Increased cost of operations
1 Adults and C		5.00 Person	6.00 Person		Increased cost of operations
3 Children (Ur	n a School Group Weekday Only	No Charge	No Charge	0.00%	
2 Oakland Zoo at Knov	•	140 Charge	140 Charge	0.00%	-
	viano Park				
a. Admission	20	22.00-30.00 Person	22.00.20.00 Parent	0.000	
1 Adults (15 -	•		22.00-30.00 Person	0.00%	
2 Children (2 -	•	18.00-26.00 Person	18.00-26.00 Person	0.00%	
3 Children (Ur		No Charge	No Charge	0.00%	
4 Seniors (65-		18.00-26.00 Person	18.00-26.00 Person	0.00%	•
- 1	ts (15 - 64 Years)	17.00-25.00 Person	17.00-25.00 Person	0.00%	
- E	dren (2 - 14 Years)	14.00-22.00 Person	14.00-22.00 Person	0.00%	•
- 1	ors (65-79 Years)	14.00-22.00 Person	14.00-22.00 Person	0.00%	
8 Over Age 76		No Charge	No Charge	0.00%	
	or More) With Reservation (Two Weeks	•			
In Advance Notic	.e)	10.00.00.00.00.	40.00.00.00	0.000	
1 Adults		18.00-26.00 Person	18.00-26.00 Person	0.00%	
2 Children		14.00-22.00 Person	14.00-22.00 Person	0.00%	
3 Seniors		14.00-22.00 Person	14.00-22.00 Person	0.00%	
· .	or More) Without Reservation				
1 Adults		19.00-27.00 Person	19.00-27.00 Person	0.00%	
2 Children		15.00-23.00 Person	15.00-23.00 Person	0.00%	
3 Seniors		15.00-23.00 Person	15.00-23.00 Person	0.00%	
d. Rides					•
	ain / Roller Coaster / Sky Ride / Kiddie	1.50-6.00 Person	1.50-6.00 Person	0.00%	
Ride					



Effect	ive July 1, 2018	Current (FY 2018-19)	PROPOSED FEE (FY 2019-20)	%	Justification for Fee Change
FEE DESCRIPTION		FEE UNIT	FEE UNIT	CHANGE	
e. Parking					
1 Automo	biles	10.00-15.00 Entry	10.00-15.00 Entry	0.00%	
2 Bus		15.00-20.00 Entry	15.00-20.00 Entry	. 0.00%	
C. RENTAL FACILITIE e. Recreation	Centers and Studio One Arts Center				Change minimum on Weekends from 2
	imum weekdays, 4-hour minimum weekends)	•			to 4 hours
		•			
	rpose Room (2-Hour Minimum <u>Weekdays, 4- inimum Weekends</u>)				
a. Res	sident: Monday - Thursday	50.00-60.00 Hour	50.00-60.00 Hour	0.00%	
b. Res	sident: Friday, Saturday, Sunday	60.00-75.00 Hour	60.00-75.00 Hour	0.00%	
c. Nor	nresident: Monday - Thursday	60.00-72.00 Hour	60.00-72.00 Hour	0.00%	
d. Nor	nresident: Friday, Saturday, Sunday	72.00-90.00 Hour	72.00-90.00 Hour	0.00%	Change minimum on Weekends from 2 to 4 hours
e. Nor	n-Profit: Monday - Thursday	40.00 Hour	40.00 Hour	0.00%	
f. Nor	n-Profit Friday, Saturday, Sunday	50.00 Hour	50.00 Hour	0.00%	
g. Cor	porate: Monday - Thursday	75.00-90.00 Hour	75.00-90.00 Hour	0.00%	
h. Cor	porate: Friday, Saturday, Sunday	80.00-100.00 Hour	80.00-100.00 Hour	0.00%	
	g Room (2-Hour Minimum Weekdays, 4-hour m Weekends)				Change minimum on Weekends from 2 to 4 hours
a. Res	ident: Monday - Thursday	40.00 Hour	40.00 Hour	0.00%	
b. Res	ident: Friday, Saturday, Sunday	50.00 Hour	50.00 Hour	0.00%	
c. Nor	resident: Monday - Thursday	48.00 Hour	48.00 Hour	0.00%	
d. Nor	resident: Friday, Saturday, Sunday	60.00 Hour	60.00 Hour	0.00%	



Effec	tive July 1, 2018	Current (FY 2018-19)	PROPOSED FEE (FY 2019-20)	%	Justification for Fee Change
FEE DESCRIPTION		FEE UNIT	FEE UNIT	CHANGE	
e. No	on Profit: Monday - Thursday	15.00 Hour	Hour	66.67%	To cover actual staff costs
f. No	on Profit: Friday, Saturday, Sunday	20.00 Hour	30.00 Hour	50.00%	To cover actual staff costs
g. Co	orporate: Monday - Thursday	50.00 Hour	50.00 Hour		
h. Co	orporate: Friday, Saturday, Sunday	60.00 Hour	60.00 Hour	0.00%	
	asium, Practice (2-Hour Minimum Weekdays, 4- Minimum Weekends)				
a. Re	esident Monday - Thursday	50.00 Hour	50.00 Hour	0.00%	
b. Re	esident: Friday, Saturday, Sunday	60.00 Hour	60.00 Hour	0.00%	
c. No	onresident: Monday - Thursday	60.00 Hour	60.00 Hour	0.00%	
d. No	onresident: Friday, Saturday, Sunday	72.00 Hour	72.00 Hour	0.00%	
e. No	Profit: Monday - Thursday	45.00 Hour	45.00 Hour	0.00%	
f. No	on-Profit: Friday, Saturday, Sunday	55.00 Hour	55.00 Hour	0.00%	
g. Co	orporate: Monday - Thursday	90-110 Hour	90-110 Hour	0.00%	
h. Co	orporate: Friday, Saturday, Sunday	120-150 Hour	120-150 Hour	0.00%	
	asium, Games, Non-Sporting Events (2-Hour um Weekdays, 4-hour Minimum Weekends)				Change minimum on Weekends from 2 to 4 hours
a. Re	esident: Monday - Thursday	60.00-125.00 Hour	60.00-125.00 Hour	0.00%	
b. Re	esident: Friday, Saturday, Sunday	75.00-174.00 Hour	75.00-174.00 Hour	0.00%	
c. No	onresident: Monday - Thursday	72.00-150.00 Hour	72.00-150.00 Hour	0.00%	



₭ .		'					
	Effec	tive July 1, 2018	Current (FY 2018-19)	PROPOSE (FY 2019		%	Justification for Fee Change
FEE DESCRIPTION			FEE UNIT	FEE	UNIT	CHANGE	
	d. No	nresident: Friday, Saturday, Sunday	90.00-174.00 Hour	90.00-174.00	Hour	0.00%	
	e. No	n-Profit: Monday - Thursday	55.00- 90.00 Hour	55.00- 90.00	Hour	0.00%	
	f. No	n-Profit: Friday, Saturday, Sunday	68.00-120.00 Hour	68.00-120.00	Hour	0.00%	
	g. Co	rporate: Monday - Thursday	150.00-187.00 Hour	150.00-187.00	Hour	0.00%	· · · · · · · · · · · · · · · · · · ·
	h. Co	rporate: Friday, Saturday, Sunday	195.00-217.00 Hour	195.00-217.00	Hour	0.00%	
		Upper Hall/Theater (2-Hour Minimum days, 4-hour Minimum Weekends)					
	a. Re	sident: Monday - Friday, 8am - 8pm	78.00 Hour	78.00	Hour	0.00%	
		sident: Friday (8pm-12 Midnight), turday/Sunday (9 am-12 Midnight)	80.00 Hour	80.00	Hour	0.00%	Change minimum on Weekends from 2
	c. Re	sident: 12 Midnight - 1 am (Friday/Saturday)	200.00 Hour	200.00	Hour	0.00%	to 4 hours
	d. No	nresident: Monday - Friday, 8am - 8pm	78.00 Hour	78.00	Ноиг	0.00%	
		onresident: Friday (8pm-12 Midnight), Saturday/Sunday (9 -12 Midnight)	96. 0 0 Hour	96.00	Hour	0.00%	
;	f. No	president: 12 Midnight - 1 am (Friday/Saturday)	240.00 Hour	240.00	Hour	Ó.00%	
	g. Co	prorate: Monday - Thursday	117.00 Hour	117.00	Hour	0.00%	
I	h. Co	rporate: Friday, Saturday, Sunday	120.00 Hour	120.00	Hour	0.00%	
	Patio (<u>Weeke</u>	2-hour Minimum <u>Weekdays, 4-hour Minimum</u> ends)			•		
	a. Re	esident .	40.00-65.00 Hour	40.00-65.00	Hour	0.00%	Change minimum on Weekends from 2 to 4 hours
1	o. No	 	48.00-78.00 Hour	48.00-78.00	Hour	0.00%	
	c. No	n-Profit	32.00-52.00 Hour	32.00-52.00	Hour	0.00%	
	d. Co	rporate	60.00-98.00 Hour	60.00-98.00	Hour	0.00%	



E3						
	Effecti	ve July 1, 2018	Current (FY 2018-19)	PROPOSED FEE (FY 2019-20)	%	Justification for Fee Change
FEE DESCRIPTION			FEE UNIT	FEE UNIT	CHANGE	
		rd (2-Hour Minimum <u>Weekdays, 4-Hour</u> m Weekends)				Change minimum on Weekends from 2 to 4 hours
	a. Res	ident	100.00 Hour	100.00 Hour	0.00%	
i	b. Nor	- Resident	120.00 Hour	120.00 Hour	0.00%	
	c. Non	-Profit	80.00 Hour	80.00 Hour	0.00%	
•	d. Cor	porate	150.00 Hour	150.00 Hour	0.00%	
h. Lake	e Chabo	t Golf Course Clubroom (4 Hour Minimum)				
1 !	Resider	nts				
	a. Mai	n Club Room	90.00 Hour	100.00 Hour	11.11%	To cover the increased cost of operations (Drink station and a staff member)
	b. Mai	n Club Room and Club Café	140.00 Hour	150.00 Hour	7.14%	To cover the increased cost of operations (Drink station and a staff member)
	c. Mai	in Club Room, Café and Kitchen	170.00 Hour	170.00 Hour	0.00%	
	d. Maj	or Holiday Surcharge until 6pm	45.00 Hour	50.00 Hour	11.11%	To cover the increased cost of operations (Drink station and a staff member)
	e. Maj Non-Re	or Holiday Surcharge 6pm - 12am	35.00 Hour	100.00 Hour	185.71%	To cover the increased cost of
21		sidents n Club Room	108.00 Hour	125.00 Hour	15 74%	To cover the increased cost of
		n Club Room and Club Café	168.00 Hour	175.00 Hour		To cover the increased cost of
		Į -	204.00 Hour	204.00 Hour	0.00%	
		n Club Room, Café and Kitchen				<u> </u>
	d. Maj	or Holiday Surcharge until 6pm	45.00 Hour	50.00 Hour	11.11%	To cover the increased cost of operations (Drink station and a staff member)
	e. Maj	or Holiday Surcharge 6pm - 12am	35.00 Hour	100.00 Hour	185.71%	To cover the increased cost of operations (Drink station and a staff member)
i. Metro	opolitan	Golf Course Clubroom			_	
		ts Monday Thursday	160.00 Hour	Varies per Heur event/rental		There are no fees/hour for the banquet room or tent. Non-profit organizations



Effect	ive July 1, 2018	Current (FY 2018-19)	PROPOSED FEE (FY 2019-20)	%	Justification for Fee Change
FEE DESCRIPTION		FEE UNIT	FEE UNIT	CHANGE	
2 Reside	nts Friday Sunday	180.00 Hour	Varies per Hour	0.00%	IEUEIVE TO JU OII.
			event/rental		
3 Non-Pr	ofit Organizations	140.00 Hour	Varies per Hour	0.00%	
_			event/rental		
4 Corpor	ate Monday-Thursday	190.00 Hour	Varies per Hour	0.00%	
	r rate o all	005.00 11	event/rental	0.000	
5 Gorpon	ate Friday Sunday	225.00 Hour	Varies per Hour	0.00%	
A. TICKET SURCHAR	CE.	1.00 Ticket	event/rental 1,00 Ticket	0.00%	
A. HCKEI SUKCHAR	GE .	1:00 ricket	1.00 FICKEL	0.00%	
A. AQUATICS				•	
2 Boating Special	Programs				
h. Jack Londo	n Aquatic Center (JLAC) Toilet Access and		25.00 to 50.00 per hour	NEW	Cost recovery for staffing and cleaning
Custodial		·			building for restroom access
5 Boating Special	Events			•	
b. Lake Merrit	t Boating Center (LMBC) Facility Rental				
1 Rental	of Mosaic Lake Patio -Boating Events Only	40.00-65.00 Hour	40.00-65.00 Hour	0.00%	
	of Meeting Room or Classroom	15.00-60.00 Hour	15.00-60.00 Hour	0.00%	
	of Gated Hoist Enclosure - Boating Events				Location has been requested for special
	<u>-Profit Organizations</u> <u>sidents</u>		40.00 Hour 48.00 Hour	NEW	events and no fee exists. Fee is in line
	-Residents		56.00 Hour		with rental of Mosaic Lake Patio area. Provides discounted rate for non-profits
	porate		65.00 Hour	NEW	and Residents. Non profits at lowest fee,
					Residents 20% more, non-Residents 40% more, Corporate at highest fee.
D CAMPO					40% more, Corporate at highest ree.
B. CAMPS		05 00 050 00 7	05.00.400.00.0		
1 Recreation Day	Camps & Overnight Camps	25.00-350.00 Person	25.00-400.00 Person	14.29%	To partially recover increased personnel costs for Specialty Camps. Comparative
					analysis shows average Oakland
					specialty summer camps average \$414.
					City of Oakland Specialty camps hours are also longer by comparison (8am to
					5pm)



Effective July 1, 2	2018	Cur	rent	PROPOSE	ED FEE		
Lifective July 1, 1	.010		18-19)	(FY 201		%	Justification for Fee Change
FEE DESCRIPTION		FEE	UNIT	FEE	UNIT	CHAN	GE
	fees are included for information		***			-	
only: fees are set and charge and not by the City of Oaklar	ed directly by service provider					•	
- [-	•	450.00	Damas (Marie		Person / Week		Fee not in use; Fees for specific
a. All-Participants - Basic F	ee	450.00	Person / Week		FEISUH / VVCCK	U.U	programs and cancellations fee are
b. Reservation Cancellation	n More than 20 30 Days Notice	50.00	Cancellation		Cancellation	0.0	captured under Reservation Cancellation/Change
c. Family Camps				•			
1 Residents - Regular	(Lodging and Meals)						
a. Adult (18+)		72.00	Person/Day	86.00	Person/Day	19.4	1%
b. Teen (13-18)		65.00	Person/Day	78.00	Person/Day	20.0	0%
c. School-aged (12	? Years)	60.00	Person/Day	72.00	Person/Day	20.0	0%
d. Pre-School (2-5	Years)	45.00	Person/Day	55.00	Person/Day	22.2	2%
e. Infant (under 2)		No	Charge	No	Charge		
2 Nonresidents - Regu	ılar (Lodging and Meals)						
a. Adult (18+)		82.00	Person/Day	96.00	Person/Day	17.0	7%
b. Teen (13-18)		75.00	Person/Day	88.00	Person/Day	17.3	3%
c. School-aged (6-	12 Years)	70.00	Person/Day	82.00	Person/Day	17.1	% To align with signed contract between
d. Pre-School (2-5		55.00	Person/Day	65,00	Person/Day	18.1	Camps in Common and City of Oakland to cover the cost of operations
e. Infant (under 2)		No	Charge	No	Charge		
3 Residents/Nonreside							·
(Lodging and Meals-	4 nights or less)						
a. Adult (18+)		82.00	Person/Day	96.00	Person/Day	17.0	7%
b. Teen (13-18 yea	ars)	75.00	Person/Day	88.00	Person/Day	17.3	3%
c. School-aged (6-	12 Years)		Person/Day		Person/Day	17.1	1%
d. Pre-School (2-5	Years)		Person/Day		Person/Day	18.1	3%
e. Infant (under 2)		No	Charge	No	Charge	0.0	0%
4 Electricity Surcharge	•	5.00	Cabin/Day	5.00	Cabin/Day	0.0	0%
5 Additional Miscelland	eous Rates						-
a . O akland Parks a (Lodging and M e	and Recreation Group- cale)			·			
1 Adults (18+)	•	35.00	Person/Day		Person/Day	0.0	9%
½ Teen (13-18)	3 3.00	Person/Day		Person/Day	0.0	9%



PARKS & RECREATION

Effective July 1, 2018	Current (FY 2018-19)	PROPOSED FEE (FY 2019-20)	%	Justification for Fee Change
FEE DESCRIPTION	FEE UNIT	FEE UNIT	CHANGE	
3 6-12 Years	30.00 Person/Day	Person/Day	0.00%	
4 2-5 Years	21.00 Person/Day	Person/Day	0.00%	
b. Non Profit Rental Group Rate (Lodging and			, , –	Move to new section, "e. Rental Groups
1 Adults (18+)	35.00 Person / Day	Person / Day	0.00%	
2 Teen (13-18)	33.00 Person / Day	Person / Day	0.00%	
3 6-12 Years	30.00 Person-/ Day	Person / Day	0.00%	
4 2-5 Years	21.00 Person / Day	Person /:Day	0.00%	
6 Off-Season Rental Group Rate			_	Fee structure is no longer used.
a25 100 People	32.00-54.00		· —	Fee structure is no longer used.
b . 100 200 People	30.00-48.00		_	Fee structure is no longer used.
c. 200+ People	28.00-42.00		· —	Fee structure is no longer used.
7 Ropes Course			_	Fee structure is no longer used.
a. Off Season (20 Person Minimum)	15.00		0.00%	Fee structure is no longer used.
8 5 Reservation Cancellation/Change				
a. 20 30 Days or Less Notice	No	No		-
b. 21 31 Days or More Notice	50.00	50.00	0.00%	
c. Reservation Change	25.00	25.00	0.00%	The second secon
d. Youth Resident Camps			·	
1 Kamp Kidd / Sierra (ages 7 -12- 17)-6 5 nights	450.00 Person/Week	600.00 Person/Week	33.33%	
a. Reservation Cancellation			•	
1 20 30 Days or Less Notice	50.00 Refund	Refund	0.00%	
2 21 31 Days or More Notice	25.00 Cancellation	Cancellation	0.00%	
e. Rental Groups			·	
a. Oakland Parks and Recreation Group (Lodging and Meals)	• •			
1 Adults (18+)	35.00 Person/Day	35.00 Person/Day	0.00%	
2 Teen (13-18)	33.00 Person/Day	33.00 Person/Day	0.00%	
3 6-12 Years	30.00 Person/Day	30.00 Person/Day	0.00%	Move from section, *5. Additional
4 2-5 Years	21.00 Person/Day	21.00 Person/Day	0.00%	Miscellaneous Rates"
b. Non Profit Rental Group Rate (Lodging and	-	-	:	
1 Adults (18+)	35.00 Person / Day	35.00 Person / Day	0.00%	
2 Teen (13-18)	33.00 Person / Day	33.00 Person / Day	0.00%	

Parks and Recreation-8



Effective July 1, 2018	Current (FY 2018-19)	PROPOSED FEE (FY 2019-20)	%	Justification for Fee Change
FEE DESCRIPTION	FEE: UNIT	FEE UNIT	CHANGE	• .
3 6-12 Years	30.00 Person / Day	30.00 Person / Day	0.00%	
4 2-5 Years	21.00 Person / Day	21.00 Person / Day	0.00%	·
D. TENNIS	•	•		
1 Court Reservations				
a. Davies Tennis Stadium			. [
1 Adult	12.00 Court / Hour	12.00 Court / Hour	0.00%	
2 Senior Citizen Age 55+ rate, Mon - Fri, 9 am to 3 walk on only	pm, 10.00 Court / Hour	10.00 Court / Hour	0.00%	
3 Special Use of Club House for	125.00 One Hour	175.00 One Hour		Rate increase due to expanded rental
Leagues/Tournaments/Related Activities/Special I Private events/Use of all five courts included (Resident)	Use- Session	Session		space of all five tennis courts
4 Special Use of Club House for	150.00 One Hour	225.00 One Hour		Rate increase due to expanded rental
Leagues/Tournaments/Related Activities/Special U		Session	<u>}</u> :	space of all five tennis courts
Private events/Use of all five courts included (Non resident)	 -			
b. All Other Tennis Courts			. [
1 All other Tennis Courts - Everyday-Walk-On Play	10.00 Court / Hour	Free Court / Hour	0.00%	
2 Special Use/Leagues/Tournament Rentals-	45.00 Rental Plus	10.00 Rental Plus Court Fee	-77.78%	
Reservations	Court Fee			·
 c. Equipment Rental & Tennis Sales Tennis Racquets/Balts/Towels/Basket/Hitting Ball Machine/Souvenirs Stringing 	1.00-200.00 Use	1.00-200.00 Use	0.00%	
E. GOLF (These fees are included for information only; they a	are			
charged directly by service providers and not by the City o				
Oakland)				
1 Chabot Golf Course General Admission				
a. Standard Eighteen-Hole Course				
1 Monday - Friday, Before 2:00 p.m.		• •	T T	
a. Resident	26.00 Person	27.00 Person	3.85%	
b. Nonresidents (Monday-Friday Only)	31.00 Person	32.00 Person	3.23%	4
2 Monday - Friday, After 2 p.m.			}	
a. Resident	18.00 Person	19.00 Person	5.56%	



PARKS & RECREATION

Effective July 1, 2018	Current (FY 2018-19)	PROPOSED FEE (FY 2019-20)	%	Justification for Fee Change
FEE DESCRIPTION	FEE UNIT	FEE UNIT	CHANGE	
b. Nonresidents (Monday-Friday Only)	22.00 Person	23.00 Person	4.55%	
3 Monday - Friday, Senior (Over 60)				
a. Resident	19.00 Person	20.00 Person	5.26%	
b. Nonresidents (Monday-Friday Only)	22.00 Person	23.00 Person	4.55%	İ
4 Monday - Friday, After 1 pm, Resident Youth (Under 19 Years)	6.00 Person	7.00 Person	16.67%	Increase in rate to compensate for
5 Saturday, Sunday or Holiday, After 2:00 pm				wage increase
a. Resident	25.00 Person	26.00 Person	4.00%	
b. Nonresidents	32.00 Person	33.00 Person	3.13%	
6 Saturday, Sunday or Holiday, Before 2:00 pm				
a. Resident	36.00 Person	37.00 Person	2.78%	
b. Nonresidents	43.00 Person	44.00 Person	2.33%	· ·
7 "Super Twilight" Everyday, not more than 3 hours before official sunset time				
a. Resident	12.00 Person	13.00 Person	8.33%	
b. Nonresidents	13.00 Person	14.00 Person	7.69%	
b. Nine-Hole Course				
1 Adult (Any Day, Including Holidays)				
a. Resident	10.00 Person	11.00 Person	10.00%	
b. Nonresidents	11.00 Person	12.00 Person	9.09%	hole rates
2 Youth (Under 19 Years)	5.00 Person	6.00 Person	20.00%	Increase in rate to compensate for wage increase
e. Driving Range				
2 Large	11.00 105 Balls	12.00 105 Balls	9.09%	
b. Junior Program Token	4.00 30 balls	5.00 30 balls	25.00%	Large bucket rates
F. METROPOLITAN GOLF (These fees are included for information only; they are charged directly by service				
providers and not by the City of Oakland) 1 Residents				
a. Monday - Thursday	21.00 Cart	22.00 Cart	A:760/	No change to fee since 2003
1 9 Holes without cart	31.00 Cart	32.00 Cart		No change to fee since 2003
2 9 Holes with cart	31.00 Cart 31.00 Person	31.00 Person	0.00%	
3 18 Holes 'Daytime' without cart	31.00 Person	ST.UU FEISUII	0.00%	<u> </u>

Parks and Recreation-10



Effect	ive July 1, 2018	Current (FY 2018-19)	PROPOSED FEE (FY 2019-20)	: %	Justification for Fee Change
E DESCRIPTION		FEE UNIT	FEE UNIT	CHANGE	
4 18 Hole	es 'Daytime' with cart	47.00 Cart	48.00 Cart	2.13%	Daytime cart increase by \$1
p.m. dų	es 'Twilight' without cart {Twilight begins at 1:00 ring non daylight savings time (PST) and at m. during daylight savings time (DST).}	21.00 Cart		4.76%	No change to fee since 2003
6 18 Hole	es 'Twilight' with cart	31.00 Cart	32.00 Cart	3.23%	No change to fee since 2003
begins	es ' Super Twilight' without cart { Super Twilight at 2:30 p.m. during non daylight savings time and at 3:30 p.m. during daylight savings time	16.00 Person	16.00 Person	.0.00%	
8 18 Hole	es ' Super Twilight' with cart	26.00 Cart	26.00 Cart	0.00%	
9 18 Hole	es Junior (age 18 and under) without cart	15.00 Cart	15.00 Cart	0.00%	
10 18 Hole	es Junior (age 18 and under) with cart	31.00 Cart	32.00 Cart	3.23%	Daytime cart increase by \$1
11 18 Hole	es Senior (age 62 and over) cart included	36.00 Cart	36.00 Cart	0.00%	
b. Friday					
1 9 Holes	without cart	21.00 Cart	22.00 Cart	4.76%	No change to fee since 2003
2 9 Holes	with cart	31.00 Cart	32.00 Cart		No change to fee since 2003
3 18 Hole	s 'Daytime' without cart	31.00 Cart	31.00 Cart	0.00%	
1	s 'Daytime' with cart	47.00 Cart	48.00 Cart	2.13%	Daytime cart increase by \$1
p.m. du	is 'Twilight' without cart {Twilight begins at 1:00 ring non daylight savings time (PST) and at n. during daylight savings time (DST).}	30.00 Person	31.00 Persor	3.33%	No change to fee since 2003
6 18 Hole	s 'Twilight' with cart	40.00 Cart	41.00 Cart	2.50%	No change to fee since 2003
begins	s ' Super Twilight' without cart { Super Twilight at 3:00 p.m. during non daylight savings time nd at 5:00 p.m. during daylight savings time	25.00 Person	Person	n -100.00%	
8 18 Hole	s ' Super Twilight' with cart	35.00 Cart	35.00 Cart	0.00%	
9 18 Hole	s Junior (age 18 and under) without cart	15.00 Cart	15.00 Cart	0.00%	
10 18 Hole	s Junior (age 18 and under) with cart	31.00 Cart	32.00 Cart	3.23%	Daytime cart increase by \$1
11 18 Hole	s Senior (age 62 and over) cart included	36.00 Cart	Cart	-100.00%	
c. Weekends/	lolidays				
1 9 Holes	without cart	25.00 Person	26.00 Person	4.00%	No change to fee since 2003
2 9 Holes	with cart	35.00 Cart	36.00 Cart	2.86%	No change to fee since 2003
3 18 Hole	s 'Daytime' without cart	55.00 Person	56.00 Person	1.82%	First increase since 2008



Effective July 1, 2018	Current (FY 2018-19)	PROPOSED FEE (FY 2019-20)	%	Justification for Fee Change
EE DESCRIPTION	FEE UNIT	FEE UNIT	CHANGE	
4 18 Holes 'Daytime' with cart	55.00 Person	60.00 Person	9.09%	First increase since 2008
5 18 Holes Twilight without cart {Twilight begins at 1:00 p.m. during non daylight savings time (PST) and at 3:00 p.m. during daylight savings time (DST).}	30.00 Person	31.00 Person	3.33%	No change to fee since 2003
6 18 Holes 'Twilight' with cart	40.00 Cart	41.00 Cart	2.50%	No change to fee since 2003
7 18 Holes 'Super Twilight' without cart { Super Twilight begins at 3:00 p.m. during non daylight savings time (PST) and at 5:00 p.m. during daylight savings time (DST).}	25.00 Person	Person	-100.00%	
8 18 Holes ' Super Twilight' with cart	35.00 Cart	Cart	-100.00%	
9 18 Holes Junior (age 18 and under) without cart	20.00 Cart	Cart	-100.00%	
10 18 Holes Junior (age 18 and under) with cart	36.00 Cart	37.00 Cart	2.78%	Daytime cart increase by \$1
2 Nonresidents				
a. Monday - Thursday				
1 9 Holes without cart	25.00 Cart	26.00 Cart	4.00%	No change to fee since 2003
2 9 Holes with cart	35.00 Cart	36.00 Cart	2.86%	No change to fee since 2003
3 18 Holes 'Daytime' without cart	41.00 Person	41.00 Person	0.00%	
4 18 Holes 'Daytime' with cart	57.00 Person	58.00 Person	1.75%	Daytime cart increase by \$1
5 18 Holes Twilight without cart {Twilight begins at 1:00 p.m. during non daylight savings time (PST) and at 3:00 p.m. during daylight savings time (DST).}	25.00 Person	26.00 Person	0.00%	No change to fee since 2003
6 18 Holes 'Twilight' with cart	35.00 Cart	36.00 Cart	2.86%	No change to fee since 2003
7 18 Holes 'Super Twilight' without cart { Super Twilight begins at 3:00 p.m. during non daylight savings time (PST) and at 5:00 p.m. during daylight savings time (DST).}	20.00 Person	21.00 Person	5.00%	No change to fee since 2003
8 18 Holes 'Super Twilight' with cart	30.00 Cart	31.00 Cart	3.33%	No change to fee since 2003
9 18 Holes Junior (age 18 and under) without cart	15.00 Cart	15.00 Cart	0.00%	······································
10 18 Holes Junior (age 18 and under) with cart	36.00 Cart	32.00 Cart	-11.11%	Wrong fee listed
11 18 Holes Senior (age 62 and over) cart included	36.00 Cart	36.00 Cart	0.00%	
b. Friday				
1 9 Holes without cart	25.00 Cart	26.00 Cart		No change to fee since 2003
2 9 Holes with cart	35.00 Cart	36.00 Cart	2.86%	No change to fee since 2003
3 18 Holes 'Daytime' without cart	51.00 Cart	51.00 Cart	0.00%	



Effective July 1, 2018	Current (FY 2018-19)	PROPOSED FEE (FY 2019-20)	%	Justification for Fee Change
DESCRIPTION	FEE UNIT	FEE UNIT	CHANGE	
4 18 Holes 'Daytime' with cart	67.00 Cart	68.00 Cart	1.49%	Daytime cart increase by \$1
5 18 Holes 'Twilight' without cart {Twilight begins at 1:00 p.m. during non daylight savings time (PST) and at 3:00 p.m. during daylight savings time (DST).}	37.00 Cart	38,00 Cart	0.00%	No change to fee since 2003
6 18 Holes 'Twilight' with cart	47.00 Cart	48.00 Cart	2.13%	No change to fee since 2003
7 18 Holes 'Super Twilight' without cart { Super Twilight begins at 3:00 p.m. during non daylight savings time (PST) and at 5:00 p.m. during daylight savings time (DST).}	30.00 Person	30.00 Person	0.00%	
8 18 Holes ' Super Twilight' with cart	40.00 Cart	40.00 Cart	0.00%	
9 18 Holes Junior (age 18 and under) without cart	15.00 Cart	15.00 Cart	0.00%	
10 18 Holes Junior (age 18 and under) with cart	36.00 Cart	32.00 Cart	-11.11%	Wrong fee listed
11 18 Holes Senior (age 62 and over) cart included	36.00 Cart	36.00 Cart	0.00%	
c. Weekends/Holidays	•			
1 9 Holes without cart	30.00 Person	31.00 Person	3.33%	No change to fee since 2003
2 9 Holes with cart	40.00 Cart	41.00 Cart	2.50%	No change to fee since 2003
3 18 Holes 'Daytime' without cart	63.00 Cart	63.00 Cart	0.00%	
4 18 Holes 'Daytime' with cart	79.00 Cart	80.00 Cart	1.27%	Daytime cart increase by \$1
5 18 Holes 'Twilight' without cart {Twilight begins at 1:00 p.m. during non daylight savings time (PST) and at 3:00 p.m. during daylight savings time (DST).}	37.00 Cart	38.00 Cart	2.70%	No change to fee since 2003
6 18 Holes 'Twilight' with cart	47.00 Cart	48.00 Cart	2.13%	No change to fee since 2003
7 18 Holes 'Super Twilight' without cart { Super Twilight begins at 3:00 p.m. during non daylight savings time (PST) and at 5:00 p.m. during daylight savings time (DST).}	30.00 Person	30.00 Person	0.00%	
8 18 Holes ' Super Twilight' with cart	40.00 Cart	40.00 Cart	0.00%	
9 18 Holes Junior (age 18 and under) without cart	20.00 Cart	20.00 Cart	0.00%	
10 18 Holes Junior (age 18 and under) with cart	36.00 Cart	37.00 Cart	2.78%	Daytime cart increase by \$1

Oakland Public Works

FY 2019-20 MASTER FEE SCHEDULE

EXHIBIT A: A-5
Oakland Public Works



PUBLIC WORKS

Effective July 1, 2019

CURRENT FEE (FY 2018-19)

PROPOSED FEE (FY 2019-20)

				Justification for Fee Change
FEE DESCRIPTION			CHANGE	
	FEE UNIT	FEE UNIT		
ENVIRONMENT				
				· · · · · · · · · · · · · · · · · · ·
			_	
A. FACILITIES USAGE FEE			-	
4 Security Guard-Services			-	
a. Regular Rate	23.34 Hour		_100.00%	Move to Maintenance & Internal Services
b. Holiday/Overtime Rate	35.91 Hour		<u>-100,00%</u>	Move to Maintenance & Internal Services
2 Custodian Services	66.85 Hour		_100,00%	Move to Maintenance & Internal Services
3 Custodial Services-Supervisor 1				Move to Maintenance & Internal Services
a. Normal Operating Hours	101.79 Hour		_100.00%	Move to Maintenance & Internal Services
4 Stationary Engineering Services		•		Move to Maintenance & Internal Services
a. Normal Operating Hours	413.42 Hour		-100,00%	Move to Maintenance & Internal Services
5 Chief Stationary Engineer				Move to Maintenance & Internal Services
a. Normal Operating Hours	450.41 Hour		-100.00%	Move to Maintenance & Internal Services
6 Non City Event Public Address/Sound System/Podium Set Up	52.00 Hour		-100.00%	Move to Maintenance & Internal Services
7 Room Rental			-1	Move to Maintenance & Internal Services
a. City Hall Hearing Room (Two Hour Minimum)	104.00 Hour		-100.00%	Move to Maintenance & Internal Services
b. City Hall 1st or 3rd Floor Lobby Or Mezzanine, Each (Two- Hour Minimum)	104.00 Hour		- 100.00%	Move to Maintenance & Internal Services
s. Kitchen Use in Civic Center Complex facility	67.60 Hour		-100.00%	Move to Maintenance & Internal Services
d: Lionel-J-Wilson Building-Lobby (Two Hour Minimum)	104.00 Hour		-100,00%	Move to Maintenance & Internal Services
e. Dalziel Building Lobby (Two-Hour-Minimum)	104.00 Hour		-100.00%	Move to Maintenance & Internal Services
8 Overtime Service Fee for Billing Outside Parties or Agencies	Actual Cost		_	
for Work Performed				
B. REPAIRS FOR DAMAGE TO CITY PROPERTY			-1	
4 Maintenance Mechanic			-	
a. Normal Operating Hours	98.56 Hour		_100,00%	Move to Maintenance & Internal Services
2 Plumber			-	
a. Normal Operating Hours	121.08 Hour		_100.00%	Move to Maintenance & Internal Services
3 Carpenter			-[
a. Normal Operating Hours	113.45 Hour		-100.00%	Move to Maintenance & Internal Services
4 Electrician			-1	
a. Normal Operating Hours	124.21 Hour		_100.00%	Move to Maintenance & Internal Services
5 Construction & Maintenance Mechanic			-1	
a. Normal Operating Hours	113.45 Hour		<u>-100,00%</u>	Move to Maintenance & Internal Services
6 Painter			-1	
a. Normal Operating Hours	113.42 Hour		-100.00%	Move to Maintenance & Internal Services



PUBLIC WORKS

Effective July 1, 2019

CURRENT FEE (FY 2018-19)

PROPOSED FEE (FY 2019-20)

Justification for Fee Change

FEE DESCRIPTION

CHANGE FEE UNIT FEE UNIT Move to Maintenance & Internal Services 7 Material Actual Cost KEEP OAKLAND CLEAN & BEAUTIFUL A. SERVICE FEE FOR BILLING OUTSIDE PARTIES OR AGENCIES FOR WORK PERFORMED 1 Public Works Supervisor II 147.87 Hour New Fee to be added back from previous years 127.73 Hour New Fee to be added back from previous years 2 Public Works Supervisor I 113.67 Hour 0.22% Adjusted for Current Staffing Cost 113,42 Hour 3 4 Painter 107.08 Hour New Fee to be added back from previous years 4 Heavy Equipment Operator 108.98 Hour New Fee to be added back from previous years 5 Heavy Equipment Operator (Plus Premiums) 0.23% New Fee to be added back from previous years 96.42 Hour 6-2 Street Sweeper Operator 96.64 Hour 0,22% Adjusted for Current Staffing Cost 7 3 Street Maintenance Leader 102.30 Hour 102.53 Hour 8 Street Maintenance Leader (Plus Premiums) New Fee to be added back from previous years 104.04 Hour 9 4 Public Works Maintenance Worker 80.51 Hour 80.70 Hour 0.24% Adjusted for Current Staffing Cost 10 Public Works Maintenance Worker (Plus Premiums) 82.13 Hour New Fee to be added back from previous years 11 5 All Other Staff Actual Cost **Actual Cost** Actual Cost 12 6 Materials Actual Cost B. OVERTIME SERVICE FEE FOR BILLING OUTSIDE PARTIES Actual Cost Actual Cost OR AGENCIES FOR WORK PERFORMED C. INVESTIGATION, ENFORCEMENT, REMOVAL AND DISPOSAL OF ILLEGAL DUMPING Actual Cost Actual Cost Actual Cost = PWMW staff time + WMAC Tipping Fee 1 Removal and Disposal Trash, Debris and Garbage (1 Hour (Overage Rate) 2 Investigation and Enforcement (1 Hour Minimum) New Fee - Actual Cost = EEO investigation and Actual Cost enforcement staff time Actual Cost + 20% New Fee - Actual Cost = EEO staff time + Fine 3 Unlawful Encroachment & Restoration Fee - Public Street/ Sidewalk Area 42 Abuse Unlawful Use of Public Litter Container Receptacles Actual Cost = EEO staff time Actual Cost Actual Cost D. REMOVAL OF ILLEGALLY UNLAWFULLY PLACED ADVERTISING MATERIALS AND GRAFFITI FROM CITY **FACILITIES** 113.42 226.84-Hour 0.23% Adjusted for Current Staffing Cost -1 Removal and Restoration (Two Hours Minimum) 113.68 Hour New Fee Per OMC 2 Unlawfully Placed Advertisement 100.00 Each 3 Graffiti Investigation and Enforcement (1 Hour Minimum) New Fee - Actual Cost = EEO staff time Actual Cost E. BARRICADES AND SAFETY BARRIERS 1 Rental Fee Market Rate a. 18" Cone 1.00 Each Per Day 1.00 Each Per Day b. Barricade (Delivery & Pick-up) 0.23% Adjusted for Current Staffing Cost 1 Request 274.21 Request 274.84 Request



PUBLIC WORKS

PROPOSED FEE Effective July 1, 2019 **CURRENT FEE** % (FY 2018-19) (FY 2019-20) Justification for Fee Change CHANGE FEE DESCRIPTION FEE UNIT FEE UNIT 2.25 Each Per Day 2.25 Each Per Day 0.00% 2 Barricade Rental c. Special Event Crowd Control Barriers (Delivery & Pick-up) 0.23% Adjusted for Current Staffing Cost 1 Request 457.00 Request 458.07 Request 0.00% Market Rate 7.75 Barrier / Day 7.75 Barrier / Day 2 Charge per barrier 0.00% Actual Cost 3 Paper No Parking Signs 0.30 per sign 0.30 per sign 2 Replacement of Lost or Damaged Safety Barriers 0.00% Actual Cost a. 18" Cone 11.00 Each 11.00 Each 92.00 Each 0.00% Actual Cost 92.00 Each b. Barricade 0.00% Actual Cost c. Barrier 185.00 Each 185.00 Each PARK MAINTENANCE A. SERVICE FEE FOR REPAIRING DAMAGE TO LANDSCAPING AND PLANTS (OTHER THAN TREES) 1 Gardener Crew Leader 96.51 Hour 96.72 Hour 0.22% Adjusted for Current Staffing Cost 2 Gardener II 81.35 Hour 81.53 Hour 0,22% Adjusted for Current Staffing Cost 3 Park Attendant (PT) 36.34 Hour 37.30 Hour 2.64% Adjusted for Current Staffing Cost 4 Park Supervisor II 128.56 Hour 144.97 Hour 12,76% Adjusted for Current Staffing Cost 5 Park Supervisor ! 1.20% Adjusted for Current Staffing Cost 123.74 Hour 125.23 Hour 6 Irrigation Repair Specialist 103.75 Hour 104.04 Hour 0.28% Adjusted for Current Staffing Cost 99.10 Hour 0.24% Adjusted for Current Staffing Cost 7 Park Equipment Operator 98,86 Hour 8 Materials Actual Cost Actual Cost B. SERVICE FÉE FOR PARK CLEANUP RELATED TO SPECIAL **EVENTS** 128.56 Hour 144.97 Hour 12.76% Adjusted for Current Staffing Cost 1 Park Supervisor II 1.20% Adjusted for Current Staffing Cost 2 Park Supervisor I 123.74 Hour 125.23 Hour 3 Gardener Crew Leader 96.51 Hour 96.72 Hour 0.22% Adjusted for Current Staffing Cost 0.22% Adjusted for Current Staffing Cost 4 Gardener II 81.35 Hour 81.53 Hour 2.64% Adjusted for Current Staffing Cost 5 Park Attendant (PT) 36.34 Hour 37.30 Hour 6 Cardboard Litter Boxes 4.00 Each 4.00 Each 0.00% Actual Cost ENVIRONMENTAL SERVICES DIVISION A. ENVIRONMENTAL CONSULTATION (PRIVATE PROJECTS) 1 Labor Actual Cost **Actual Cost** B. HARD COPY PLAN AND REPORT REVIEW - CONSTRUCTION & DEMOLITION RECYCLING 1 Labor 1.20% Adjusted for Current Staffing Cost a. Recycling Specialist 176.85 1.5 Hours 178.98 1.5 Hours



PUBLIC WORKS

Effective July 1, 2019

CURRENT FEE (FY 2018-19)

PROPOSED FEE

collected

%

(FY 2019-20) Justification for Fee Change CHANGE FEE DESCRIPTION FEE UNIT FEE UNIT C. ONLINE PLAN REVIEW - CONSTRUCTION & DEMOLITION RECYCLING 1 Labor 60,00 0.5 Hours 60.00 0.5 Hours 0.00% a. Recycling Specialist D. EXEMPTIONS FROM MINIMUM REQUIRED COLLECTION SERVICE (2ND UNIT) - APPLICATION REVIEW & INSPECTION 1 Labor 152.76 1.5 Hours 154.59 1.5 Hours 1.20% Adjusted for Current Staffing Cost a. Program Analyst I E. EXEMPTIONS FROM MINIMUM REQUIRED COLLECTION SERVICES (2ND UNIT) - ANNUAL VERIFICATION 1 Labor 152.76 1.5 Hours 154.59 1.5 Hours 1.20% Adjusted for Current Staffing Cost a. Program Analyst I F. SELF HAUL PERMIT - APPLICATION REVIEW AND INSPECTION 1 Labor a. Recycling Specialist 707.40 6 Hours 715.92 6 Hours 1.20% Adjusted for Current Staffing Cost G. SELF HAULING PERMIT - ANNUAL VERIFICATION 1 Labor 471.60 4 Hours 477.28 4 Hours 1.20% Adjust for Current Staffing Cost a. Recycling Specialist H. NON-DISPOSAL FACILITY ELEMENT AMENDMENT PROCESSING AND IMPLEMENTATION 1 Labor Actual Cost Actual Cost a. Staff Time I. CONSTRUCTION & DEMOLITION NON EXCLUSIVE FRANCHISE 1 Application Fee 500.00 Each 500.00 Each 0.00% 2 Administrative Fee 10.00 Per load of 10.00 Per load of 0.00% construction & construction & demolition debris demolition

debris collected



PUBLIC WORKS

Effective July 1, 2019

. CURRENT FEE

PROPOSED FEE

	(FY 2018-19)	(FY 2019-20)	%	
				Justification for Fee Change
FEE DESCRIPTION			CHANGE	
	FEE UNIT	FEE UNIT		
3 Late Fee	2% Amount of City Fees owing for	2% Amount of City Fees owing for current	0.00%	
	current month.	month, and additional		
	and additional	for unpaid balance for		
·	for unpaid	each thirty (30)		4
	balance for each	calendar day period)		
	thirty (30) calendar day			
	period)			
TREE SERVICES DIVISION				
A. TREE AND SIDEWALK SERVICES				
1 Service Fee for Street Tree Planting				
a. Concrete Cutting of Sidewalk to Create New Tree Well	Actual Cost	Actual Cost		
b. Plant 15 Gallon Size Tree	427.56 Each	470.00 Each	9.93%	Adjusted for Current Staffing Cost
c. Plant 24 Inch Box Size Tree	720.35 Each	784.00 Each	8.84%	Adjusted for Current Staffing Cost
2 Tree Removal Permits			_	
a. Non-development tree permit (1-10 Trees)	434.20 Permit	479.05 Permit	10.33%	Adjusted for Current Staffing Cost
b. Non-development tree permit (11-100 Trees) plus \$10,00	434.20 Permit	479.05 Permit		Adjusted for Current Staffing Cost
per free	+ 10.00 Per Tree 434.20 Permit	+ 10.00 Per Tree 479.05 Permit	40.330	Adjusted for Current Staffing Cost
 c. Development tree permit (1-10 Trees to be Reviewed for Removal) 	434.20 Permit		10.33%	Adjusted for Current Statung Cost
d. Development tree permit	434.20 Permit	479.05 Permit		Adjusted for Current Staffing Cost
(11-100 Trees to be Reviewed for Removal plus \$10 per tree over 10 trees)	+ 10.00 Per Tree over 10 Trees	+ 10.00 Per Tree over 10 Trees		
e. Development tree permit	434.20 Permit	479.05 Permit	_	Adjusted for Current Staffing Cost
(Over 100 Trees to be Reviewed for Removal)	+ \$125.83 Per Hour	+ \$125.83 Per Hour		
f. Appeal of the Tree Removal Permit			-	
Non-development fee permit	618.90 Appeal	697.88 Appeal	<u>12.76%</u>	Adjusted for Current Staffing Cost
2 Development tree permit	864.06 Appeal	974.34 Appeal	<u>12.76%</u>	
3 City Owned Tree Apeal	618.90 Appeal	697.88 Appeal	12.76%	
4 City Hazardous Tree Apeal	618.90 Appeal	697.88 Appeal	<u>12.76%</u>	Adjusted for Current Staffing Cost
g. Undeveloped Property, Replacement Tree In Lieu Fee	619.00 Tree	619.00 Tree	0.00%	Adjusted for Current Staffing Cost
3 Service Fee for Damaged Trees			_[Adjusted for Current Staffing Cost
a. Large Size Trees			_[Adjusted for Current Staffing Cost
(DBH), Species, Condition, and Location Determine the Value	Actual Cost	Actual Cost	-	Actual Cost
of a Damaged Tree. Developed by the International Society of				
Arboriculture (ISA). Trunk Diameter Damages are Calculated on ah Individual Basis According to the Formula.				·
C. C. T. T. T. C.				



PUBLIC WORKS

PROPOSED FEE Effective July 1, 2019 **CURRENT FEE** % (FY 2019-20) (FY 2018-19) Justification for Fee Change CHANGE **FEE DESCRIPTION** FEE UNIT FEE UNIT b. Trees of Replaceable Size 9.93% Adjusted for Current Staffing Cost 427.56 Tree 470.00 Tree 1 15-Gallon Tree Size 720.35 Tree 8.84% Adjusted for Current Staffing Cost 784.00 Tree 2 24 Inch Box-Sized Tree c. Partially Damaged Tree 1 Percentage of Damage is Estimated by Tree Services Division Using the ISA Formula Above. 975.34 each 12.75% Adjusted for Current Staffing Cost 4 View Preservation Claim Appeal 865.06 each **B. SERVICE FÉE FOR CITY ARBORIST** Actual Cost Actual Cost A. FACILITIES USAGE FEE 1 Security Guard Services 25.26 Hour 8.23% Moved from Environment a. Regular Rate 23.34 Hour 0.00% Moved from Environment b. Holiday/Overtime Rate 35.01 Hour 35.01 Hour 3.22% Moved from Environment 2 Custodian Services 66.85 Hour 69.00 Hour 3 Custodial Services Supervisor 1 1.20% Moved from Environment Normal Operating Hours 103.01 Hour 101.79 Hour 4 Stationary Engineering Services a. Normal Operating Hours 113.67 Hour 0.22% Moved from Environment 113.42 Hour 5 Chief Stationary Engineer 1.20% Moved from Environment a. Normal Operating Hours 150.41 Hour 152.22 Hour 6 Non-City Event Public Address/Sound System/Podium Set-Up 0.00% Moved from Environment 52.00 Hour 52.00 Hour 7 Room Rental a. City Hall Hearing Room (Two-Hour Minimum) 104.00 Hour 104.00 Hour 0.00% Moved from Environment 0.00% Moved from Environment b. City Hall 1st or 3rd Floor Lobby Or Mezzanine, Each (Two-104.00 Hour 104.00 Hour Hour Minimum) c. Kitchen Use in Civic Center Complex facility 67.60 Hour 67.60 Hour 0.00% Moved from Environment d. Lionel J Wilson Building Lobby (Two-Hour Minimum) 104.00 Hour 104.00 Hour Moved from Environment Moved from Environment e. Dalziel Building Lobby (Two-Hour Minimum) 104.00 Hour 104.00 Hour 8 Overtime Service Fee for Billing Outside Parties or Agencies Actual Cost Actual Cost for Work Performed B. REPAIRS FOR DAMAGE TO CITY PROPERTY 1 Maintenance Mechanic 0.23% Moved from Environment a. Normal Operating Hours 98.79 Hour 98.56 Hour 2 Plumber



PUBLIC WORKS

	Master i ce ochedule				
	Effective July 1, 2019	CURRENT FEE	PROPOSED FEE		
		(FY 2018-19)	(FY 2019-20)	%	
					Justification for Fee Change
FEE DESCRIPTION				CHANGE	
		FEE UNIT	FEE UNIT		
a. No	mal Operating Hours	121.08 Hour	121.35 Hour	0.22%	Moved from Environment
3 Carpen	ter ·			_	
a. No	mal Operating Hours	113.45 Hour	122.08 Hour	<u>7.61%</u>	Moved from Environment
4 Electric	i <mark>an</mark>			_	
a. No	mal Operating Hours	124.21 Hour	124.48 Hour	0.22%	Moved from Environment
5 Constru	ction & Maintenance Mechanic			_	
a. Nor	mal Operating Hours	113.45 Hour-	113.70 Hour	0.22%	Moved from Environment
6 Painter					
a. Nor	mal Operating Hours	113.42 Hour	113.67 Hour	0.22%	Moved from Environment
7 Materia		Actual Cost	Actual Cost		Moved from Environment
FLEET MANAG	EMENT & MAINTENANCE		en e		
A. SALE OF F		Cost + 15% Gallon	Cost + 20% Gallon		
B. TAXI CAB I		178.50 50% of Initial	178.50 50% of Initial	0.00%	
b. IAAI CADI	INST ECTION	inspection cost	inspection cost	0.00%	
C PENTAL O	FCHANGEABLE MESSAGE BOARD	Actual Cost	Actual Cost		
D. TAXI CAB I	RE-INSPECTION	140,00 Re-Inspec.	140.00 Re-Inspec.	0.00%	
SEWERS & ST	ORM DRAIN MAINTENANCE				
A. BOARDING	OF WINDOWS AND DOORS				
Personnel S	 ervices Fee Schedule				
	Operating Hours	438.61 2 Hours	439.46 2 Hours	0.19%	Adjusted for Current Staffing Cost
- 8:00 a	im to 4:30 PM, Monday Through Friday Except				
Holiday		,			
2 Not Dur	ing Normal Operating Hours	621.42 2 Hours	622.69 2 Hours	0.20%	Adjusted for Current Staffing Cost
B. SERVICE F	EE FOR BILLING OUTSIDE PARTIES OR				
AGENCIES	FOR WORK PERFORMED				
1 Sewer N	/aintenance Leader	110.35 Hour	110.60 Hour	0.23%	Adjusted for Current Staffing Cost
2 Sewer N	faintenance Leader Plus Premium	117.03 Hour	117.03 Hour	0.00%	Adjusted for Current Staffing Cost
3 Public V	Vorks Supervisor II	143.25 Hour	147.87 Hour	3.23%	Adjusted for Current Staffing Cost
4 Public V	Vorks Supervisor I	123.74 Hour	127.73 Hour	<u>3.22%</u>	Adjusted for Current Staffing Cost
5 Street M	laintance Leader	102.30 Hour	102.53 Hour	0.22%	Adjusted for Current Staffing Cost
6 Street M	aintance Leader (plus Premiums)	108.58 Hour	108.58 Hour	0.00%	Adjusted for Current Staffing Cost
7 Heavy E	quipment Operator	106.85 Hour	107.08 Hour	0.22%	Adjusted for Current Staffing Cost
8 Heavy E	quipment Operator (plus Premiums)	113.36 Hour	113.36 Hour	0.00%	Adjusted for Current Staffing Cost
9 Public V	Vorks Maintenance Worker	80.51 Hour	80.70 Hour	0.24%	Adjusted for Current Staffing Cost
10 Public V	Vorks Maintenance Worker (plus Premiums)	85.44 Hour	85.44 Hour	0.00%	Adjusted for Current Staffing Cost
11 Sewer M	aintenance Worker	84.94 Hour	87.71 Hour	<u>3.26%</u>	Adjusted for Current Staffing Cost
12 Sewer N	aintenance Worker (Plus Premiums)	90.35 Hour	90.35 Hour	0.00%	Adjusted for Current Staffing Cost
				L	



PUBLIC WORKS

	Master Fee Schedule				
	Effective July 1, 2019	CURRENT FEE	PROPOSED FEE	•	
		(FY 2018-19)	(FY 2019-20)	%	
				CHANGE	Justification for Fee Change
FEE DESCRIPTION		FEE UNIT	FEE UNIT	CHANGE	
40.00	0.0	FEE UNIT Actual Cost	Actual Cost		
13 All Other		1-1/2 Times Hour	1-1/2 Times Hour	-	
	SERVICE FEE FOR BILLING OUTSIDE PARTIES IES FOR WORK PERFORMED	1-1/2 Times trout	1-02 titles flour		
ENGINEERING	& CONSTRUCTION				
ENGINEERING	PLANNING & DESIGN				
A. ENGINEERI	NG REVIEW	192.00 Hour	192.00 Hour	0.00%	Adjusted for Current Staffing Cost
B. SEWER MIT	IGATION FEE	Per Engineering Review Finding	Per Engineering Review Finding		
C. SEWER DIS	CHARGE AUTHORIZATION	768.00 Application	768.00 Application	0.00%	Adjusted for Current Staffing Cost
D. WILL SERV	E LETTER .	108.36 1/2 Hour	108.36 1/2 Hour	0.00%	
PROJECT DELI	VERY				
A. MATERIALS	TESTING SERVICE	162.00 Hour	163.96 Hour	1.21%	Adjusted for Current Staffing Cost
WATERSHED P	ROGRAM				
A. CREEK FIEL	D INSPECTION		•		
40.10		745 DO Japanestica	745 00 Inangetion	0.00%	Adjusted for Current Staffing Cost
	etermination Inspection Fee	745.08 Inspection 2302.19 Appeal	745.08 Inspection 2302.19 Appeal		Adjusted for Current Staffing Cost
	etermination Appeals (4 hours Minimum) se Over 4 Hours	• •	• •		Adjusted for Current Staffing Cost
•		575,55 Hour	575.55 Hour		
	ER INSPECTION FEE			0.000/	4
	(CA Industrial General Permit)	370.21 Inspection	370.21 Inspection	0.00%	
2 industria 3 Commer	it (No CA Industrial General Permit)	273.95 Inspection 185.10 Inspection	273.95 Inspection 185.10 Inspection	0.00%	
	Inspection Fee	148.08 Hour	148.08 Hour	0.00%	
ery to the state of the state o	R LATERALS / RIGHT OF WAY MANAGEN	Filling page transfer days with the Signal Street and English was the law.			
	FOR ISSUANCE OF A PERMIT AS REQUIRED BY	TO THE STATE OF THE PARTY OF TH	er Karto, en el l'alconomier de la California de la Participa de la California de la California de la California	<u>a ki hilike lajan palika</u>	
	NUNICIPAL CODE SECTION 13.08, BUILDING				. '
	ND BUILDING SEWER CONNECTIONS				A Company of the Comp
1 Sewer R inspection	epair, Extension or Replacement including tap				
a. With	in Private Property (Includes maxium of 2 ections)	344.38 Inspection	344.38 Inspection	0.00%	Adjusted for Current Staffing Cost
b. With	in Private Property and Sidewalks/Roadway udes maximum of 3 inspections)	516.57 Inspection	516.57 Inspection	0.00%	Adjusted for Current Staffing Cost
(IIICI	accomment or o moposition			1	



c. Administrative Fee

PUBLIC WORKS

CURRENT FEE PROPOSED FEE Effective July 1, 2019 % (FY 2018-19) (FY 2019-20) Justification for Fee Change CHANGE **FEE DESCRIPTION** FEE UNIT FEE UNIT 172.19 Inspection 172.19 Inspection 0.00% c. Additional Inspections During Normal Hours d. Additional Inspections Not During Normal Hours 258,28 Inspection 258.28 Inspection 0.00% 0.00% Adjusted for Current Staffing Cost 2 Sewers, New Building Connection including tap inspection 992.33 Inspection 992,33 Inspection 0.00% Adjusted for Current Staffing Cost 3 Sewer or Septic Tank Abandonment 290.89 Inspection 290.89 Inspection 4 Sewer, Common Private 686.13 Parcel 686.13 Parcel 0.00% Adjusted for Current Staffing Cost a. During Normal Working Hours 0.00% Adjusted for Current Staffing Cost b. Not During Normal Operating Hours 1029.20 Parcel 1029.20 Parcel 0.00% Adjusted for Current Staffing Cost 5 Voluntary Repair with EBMUD Incentive Program 172.19 Inspection 172.19 Inspection No Fee 6 Voluntary Repair Coordinated with City Project No Fee B. COMMENCING WORK FOR WHICH A PERMIT, IN ACCORDANCE WITH OAKLAND MUNICIPAL CODE SECTIONS 12.04.110, 12.32, 13.08.040, AND 12.12 ET. AL. IS REQUIRED WITHOUT FIRST HAVING OBTAINED A PERMIT 1 Contractor use of unmarked vehicles to evade Oakland 1,000.00 Each 1,000,00 Each Occurrence 0.00% Municipal Code 12.12 et. al. requirement to notify Oakland Occurrence Public Works. 2 Failure to notify the City of the time and project locations or 1,000.00 Each 1,000.00 Each Occurrence 0.00% inform the City of the names, time and locations of all Occurrence subcontractors/contractors employed by you when working in the City Right-Of-Way per Oakland Municipal Code 12.12 et. 3 Work Commenced Double All Permit Double All Fees Permit 4 Investigation of Work 172.19 Inspection 172.19 Inspection 0.00% 5 Work Commenced and Completed Prior to Inspection Quadruple Permit Quadruple Permit All Fees All Fees C. SEWER ABATEMENT 1 Voluntary a. Construction Contract Actual Cost Actual Cost b. Interest on the Unpaid Balance 10% Year 10% Year 0.00% c. Interest on the Unpaid Balance, Low Income Loan 5% Year 5% Year 0.00% Program d. Administrative Fee 674.17 Abatement 674.17 Abatement 0,00% Adjusted for Current Staffing Cost 2 Mandatory a. Construction Contract Actual Cost Actual Cost b. Collection Surcharge 2% Abatement 2% Abatement 0.00%

1,738.67 Abatement

1,738.67 Abatement

0.00% Adjusted for Current Staffing Cost



PUBLIC WORKS

Effective July 1, 2019

CURRENT FEE (FY 2018-19)

PROPOSED FEE

%

(FY 2019-20) Justification for Fee Change CHANGE **FEE DESCRIPTION** FEE UNIT FEE UNIT D. REPAIR OF SIDEWALK, DRIVEWAYS, CURBS, AND GUTTERS 1 Repair of City tree damaged sidewalk by private property a. Collection Surcharge No Fee No Fee b. Administrative Fee No Fee No Fee E. UTILITY CROSS BORE SEWER MAIN ABATEMENT 1 Permit to Abate (Includes maximum of 2 inspections) 344.38 Inspection 344.38 Inspection 0.00% 2 Additional Inspections During Normal Hours 172.19 Inspection 172.19 Inspection 0.00% 3 Additional Inspections Not During Normal Hours 258.28 Inspection 0.00% 258.28 Inspection ADMINISTRATION A. PERMIT APPLICATION FEE 1 Building, Electrical, Mechanical, Plumbing Permits a. Filing 13.00 Permit 13.00 Permit 0.00% b. Routing - Project Value \$2,000 or Less 44.00 Permit 44.00 Permit 0.00% c. Routing - Project Value \$2,001 or Greater 57.00 Permit 57.00 Permit 0.00% d. Routing - Application and Issuance by Internet 57.00 Permit 57.00 Permit 0.00% 2 All Other Permits and All Other Engineering Process and Approval Requests (Application) a. Filing 13.00 Permit 13.00 Permit 0.00% b. Routing 57.00 Permit 57.00 Permit 0.00% 3 Mailing and Handling Charges Per 25 Count for Permit Actual cost Actual cost or or Mailing Application Forms Mailing 11.00 11.00 minimum minimum 13.00 Verification 13.00 Verification 4 Service Charge for Verification of Proof of License and 0.00% Workers Compensation Information Required by State Law for Approval of Permit Application 5 Zoning Sign-Off 72.00 Sign-Off 72.00 Sign-Off 0.00% B. PLANS/MAP PHOTO COPY (COPIES LESS THAN 11"x17") 1.00 Map 1.00 Map 0.00% C. DOCUMENT RESEARCH FEE 64.00 per hour 64.00 per hour 0.00% D. PROCESS BILLING APPEALS AND REFUND REQUESTS 110.00 Appeal 110.00 Appeal 0.00% THAT ARE DETERMINED TO BE UNFOUNDED E. PROCESS BILLING APPEALS WITH REFERRAL TO 318.00 Appeal 318.00 Appeal 0.00% "COLLECTIONS"



PUBLIC WORKS

Effective July 1, 2019

CURRENT FEE (FY 2018-19)

PROPOSED FEE

%

(FY 2019-20) Justification for Fee Change CHANGE FEE DESCRIPTION FEE UNIT FEE UNIT 110.00 Appeal 110.00 Appeal 0.00% F. PROCESS BILLING APPEALS FOR SECOND RESEARCH/REVIEW 344.00 Each 0.00% G. PROCESSING SECURITY DEPOSITS (BONDS, CASH, 344.00 Each CERTIFICATE OF DEPOSITS, ETC.) 14.75% All Permit \$ 14.75% All Permit \$ Code 0.00% H. RECORDS MANAGEMENT & TECHNOLOGY ENHANCEMENT Code Enforcement Fees, FEE Enforcement Cost, Penalties, & Fees. Cost. Interest Penalties, & Interest I. COLLECTIONS - PERMITS & CODE ENFORCEMENT 1.70% Lien 0.00% 1 Alameda County Collection Surcharge on General Levy 1.70% Lien 3.00% Lien 3.00% Lien 0.00% 2 City Collection Transfer to or Rescission from County 3 Interest on Unpaid Fees and Penalties 10.00% Annual 10.00% Annual 0.00% J. COURIER SERVICE Actual Cost Each Actual Cost Each K. CERTIFICATION OF DOCUMENTS 1.00 Page 1.00 Page 0.00% ENGINEERING A. EASEMENT - DEDICATION OR VACATION 1 City Council Action 4,980.00 Easement Easement -100.00% -100.00% 2 City Engineer Action 2,564.00 Easement Easement 3 Shared Access Engineering Review 1,804.00 Easement Easement -100.00% B. REVIEW OF PUBLIC INFRASTRUCTURE PERMIT 1.000.00 Plan / 1 \$1 to \$5,000 Construction Valuation 1,000.00 Plan / Improvement 0.00% Improvement 3,046.00 Plan / 2 \$5,001 to \$10,000 Construction Value 3,046.00 Plan / Improvement 0.00% Improvement 3 \$10,001 - \$50,000 Construction Value 3,046.00 1st \$10,000 3,046.00 1st \$10,000 73.00 Each Additional 73.00 Each Additional \$1,000 or \$1,000 or Fraction Fraction Thereof Thereof 4 \$50,001 - \$100,000 Construction Value 5.966.00 1st \$50.000 5.966.00 1st \$50.000 52.00 Each Additional 52.00 Each Additional \$1,000 or \$1,000 or Fraction Fraction Thereof Thereof



PUBLIC WORKS

Effective July 1, 2019

CURRENT FEE (FY 2018-19)

PROPOSED FEE (FY 2019-20)

Justification for Fee Change CHANGE FEE DESCRIPTION FEE UNIT FEE UNIT 8,566.00 1st \$100,000 8,566,00 1st \$100,000 5 \$100,001 - \$500,000 Construction Value 47.00 Each Additional 47,00 Each Additional \$1,000 or Fraction \$1,000 or Fraction Thereof Thereof 27,366,00 1st \$500,000 27.366.00 1st \$500.000 6 \$500,000 - \$2,500,000 Construction Value 45.00 Each Additional 45.00 Each Additional \$1,000 or Fraction \$1,000 or Fraction Thereof Thereof 117,366,00 1st \$2,500.000 117,366,00 1st \$2,500,000 7 Over \$2,500,000 Construction Value 21.00 Each Additional 21.00 Each Additional \$1,000 or \$1,000 or Fraction Fraction Thereof Thereof 8 General Plan Surcharge (Assessed On All P-JOB Permits) 0.1% of Review 0.1% of Review Construction Construction Valuation Valuation 9 Extension of P-Job Permit for Work Incomplete After One Year 909.00 Plan/ 909.00 Plan/ Improvement Improvement 10 Review of Plan Revisions a. Regular Working Hours 174.00 Hour or Fraction 174.00 Hour or Fraction of 0.00% b. Outside of Regular Working Hours 262.00 Hour or Fraction 262.00 Hour or Fraction of 0.00% C. CONSULTATION REQUESTED FOR PRELIMINARY REVIEW 174,00 Hour or Fraction 174.00 Hour or Fraction of of OF IMPROVEMENTS AND CONSTRUCTION PROJECTS D. EIR ENGINEERING REVIEW 1.395.00 Review 1.395.00 Review 1 Application 0.00% 2 Revisions 174.00 Hour or Fraction 174.00 Hour or Fraction of 0.00% of E. PERMIT APPLICATION REVIEW 1 Permit Application Review and Processing Outside of Regular 262.00 Hour or Fraction 262.00 Hour or Fraction of 0.00% Working Hours F. MISCELLANEOUS ENGINEERING REVIEW 1 Regular Working Hours 174.00 Hour or Fraction of 174,00 Hour or Fraction 0.00% 2 Outside of Regular Working Hours 262.00 Hour or Fraction 262.00 Hour or Fraction of 0.00% of



Effective July 1, 2019

PUBLIC WORKS

CURRENT FEE (FY 2018-19)

PROPOSED FEE (FY 2019-20)

FEE DESCRIPTION

FEE DESCRIPTION	•		CHANGE
<u> </u>	FEE UNIT	FEE UNIT	
AA. PRIVATE SEWER ASSESSMENT DISTRICT (PSAD)			
1 Application	Actual Cost	Actual Cost	
2 Assessment Collection	Actual Cost	Actual Cost	

Finance Department

FY 2019-20 MASTER FEE SCHEDULE

EXHIBIT A: A-6 Finance Department



FINANCE DEPARTMENT

Effective July 1, 2019

CURRENT FEE FY 2018-19

PROPOSED FEE (FY 2019-20)

CHANGE

Justification for Fee Change

FEE DESCRIPTION

Į.					Justification for Fee Change
EE DESCRIPTION		FEE UNIT	FEE UNIT	CHANGE	
FINANCIAL MANA	AGEMENT				
B. CITY SUBSC	RIPTION ADMINISTRATIVE SERVICE CHARGE AS				
ALLOWED BY	OAKLAND MUNICIPAL CODE SECTION			1.5	
8.28.190					
1 Basic Fee		96.00 Invoice	116.00 Invoice	<u>20.83%</u>	Increased to full cost recovery
					based on staff time including
					the COLA, fringe and overhead rates & increase in OM costs
					for fee.
2 Percentag	e Fee*	10% Amount Owed	10% Amount Owed	0.00%	105,1001
		for Refuse	for Refuse		
		Collection	Collection		1
		Service	Service		
J. DEMAND LET	TER / RESEARCH & PROCESSING FEE	125.00 Request	<u>150.00</u> Request		Increased to full cost recovery based on staff time including
					the COLA, fringe and overhead
					rates & increase in OM costs
					for fee.
L. INFORMATIO	N RELATING TO BUSINESS TAX CERTIFICATES	94.00 Per Hour, or	115.00 Per Request	<u>22.34%</u>	
		Fraction there of plus cost of			
		materials			
O. SPECIAL EVE	NT PERMIT	80.00 Per Application	90.00 Per Permit	12.50%	Increased to full cost recovery
·		••			based on staff time including
					the COLA, fringe and overhead
					rates & increase in OM costs for fee.
Q. ADMINISTRAT	TIVE SERVICE CHARGE AS ALLOWED BY	125.00 Per Lien	150.00 Per Lien		Increased to full cost recovery
OAKLAND MU	INICIPAL CODE SECTION 4.20.070				based on staff time including
					the COLA, fringe and overhead
			· ·		rates & increase in OM costs for fee.
S. ADMINISTRAT	TIVE SERVICE CHARGE AS ALLOWED BY	125.00 Per Lien	150.00 Per Lien		Increased to full cost recovery
1	INICIPAL CODE SECTION 5.04.260	120.00 1 01 2011	<u> </u>		based on staff time including
					the COLA, fringe and overhead
					rates & increase in OM costs
					for fee.



FINANCE DEPARTMENT

Effective July 1, 2019	CURRENT FEE FY 2018-19	PROPOSED FEE (FY 2019-20)	% Justification for Fee	Change
FEE DESCRIPTION	FEE UNIT	FEE UNIT	CHANGE	
T. CITYWIDE LIEN ADMINISTRATION FEE	125.00 Per Lien	150.00 Per Lien	20.00% Increased to full co- based on staff time the COLA, fringe ar rates & increase in for fee.	including d overhead
V. NOTICE OF VIOLATION FEE - NON PROCURMENT OF A BUSINESS CERTIFICATE	120.00 Per Note	155.00 Per Issuance	29.17% Increased to full control based on staff time the COLA, fringe ar rates & increase in for fee.	including d overhead
Y. PARKING PROMISSORY NOTE MAINTENANCE FEE	95.00 Per Note	100.00 Per Note	5.26% Increased to full co- based on staff time the COLA, fringe ar rates & increase in for fee.	including d overhead

Oakland Fire Department

FY 2019-20 MASTER FEE SCHEDULE

EXHIBIT A: A-7
Oakland Fire Department

City of Oakland Master Fee Schedule Effective July 1, 2019

FIRE DEPARTMENT

CURRENT FEE (FY 2018-19)

PROPOSED FEE (FY 2019-20)

		(F1)	2010-19)	(F1 20	15-20)	/0
FEE DESCRIPTION		FEE	UNIT	FEE	UNIT	CHANGE
ADMINISTRATION						
A. DUPLICATION / REPRODUCT 1 Public Documents/Records						
Viewing And/Or Copyin	etation Mgmt Records Available For g From Archives	45.00	1 1 1 1 1 1 1 1 1 1 1 1 1 1 1 1 1 1 1	45.00		0.00%
b. Fire Incident Report		65.00	P/H or fraction of	65.00	P/H or fraction of	0.00%
Plans/Map Photo Copy (Co Public Documents (Prepara Invoice, Demand, Notice, D Termination, etc.) B. APPEALS	ition & Processing of; Order,	0.84 85.00	Map P/H or fraction of	0.84 65.00	Map PIH or fraction of	0.00% 0.00%
1 Plan Review						
	Appeals Code Technically or Deviations Management Staff Time	203.83	Appeal	203.83	Appeal	0.00%
	olations Found During Plan nspection Requiring Field Review by	405.48	ltem	405,48	ltem	0.00%
	Regarding Code Requirements Still in the Design Stage	1,014.79	Appeal	1,014.79	Appeal	0.00%
4 Grade IV - Danger Other City Departm	ous Building Code and Appeals by nents	1,014.79	Appeal	1,014.79	Appeal	0.00%
2 Code Enforcement						
a. Filing/Processing Fee b. Conduct Appeals Hear 1 Internal Appeal He		297.57	Appeal Hour or Fraction of Hour or Fraction of	297.57	Appeal Hour or Fraction of Hour or Fraction of	0.00% 0.00% 0.00%
2 Internal Appeal He	aring - Level 2	233.81	Hour or Fraction of	233.81	Hour or Fraction of	0.00%
3 Internal Appeal He	aring - Level 3	249.86	Hour or Fraction of	249.86	Hour or Fraction of	0.00%
4 Internal Appeal He	aring - Level 4 - For Direct Bill	Actual	Cost	Actual	Cost	
1 Alameda County Collection	Surcharge on Liens		Lien		Lien	0.00%
2 Interest on Property Fees a 3 Court Action	nd Penalties	Actual cost,	Per Year, Based on Unpaid Balance Instance	11% Actual cost,	Per Year, Based on Unpaid Balance after Instance	0.00%
D. COMPLIANCE PLAN		215.00 minimum		215.00 minimum		
1 Building/Property not declar	red substandard	410.00	Plan	410.00	Plan	0.00%
2 Building/Property declared	substandard	1,364.00	Plan	1,364.00	Plan	0.00%
3 Vegetation Management Fi	re Protection Plan Review	246.00	P/H - 1 Hr Min	246.00	P/H - 1 Hr Min	0.00%
E. FIRE SERVICES IMPACT FEE 1 Administrative Appeal Fee	s		Square Foot Appeal		Square Foot Appeal	0,00% 0.00%
2 Records Management Fee		1.00	Per Transaction	1.00	Per Transaction	0.00%
3 Technology Enhancement		2.00	Per Transaction	2.00	Per Transaction	0.00%
F. FALSE ALARM FEES as prov			Ingidanga	700.00	Insidonos	40.000
 False Alarm Penalties-Com Transmission Within 6 Mon False Alarm Penalties-Resi Within 6 Months 			Incidence		Incidence	19.26% 19.26%

29 Liquid Petroleum Gas (LPG)

Effective July 1, 2019

CURRENT FEE (FY 2018-19)

PROPOSED FEE (FY 2019-20)

FIRE DEPARTMENT

%

CHANGE **FEE DESCRIPTION** FEE UNIT FEE UNIT 3 Late Payment Penalty on False Alarm Invoices That Are Not Pald Within 30 Days The larger of invoice Amount The larger of 25% of Invoice Amount invoice amount or 25% of Invoice G. SUBPOENA FEES 1 Witness Fee (Not Related to Employee's Duties) 57.00 + 0.6 Request + Mileage 57.00 + 0.6 Request + Mileage 0.00% 2 Witness Fee (Related to Employee's Duties) 171.00 Request or Actual 171.00 Request or Actual Cost Cost H. LATE FEES (Assessed as a percentage of permit fee based on length of time after date of the renewal letter as follows) 10% Delinquent Permit 1 30-60 Days 10% Delinquent Permit 0.00% /Inspection Fee /Inspection Fee 20% Delinquent Permit 20% Delinquent Permit 0.00% 2 61-90 Days /Inspection Fee /Inspection Fee 3 Over 90 Days 50% Delinquent Permit 50% Delinquent Permit 0.00% /Inspection Fee /Inspection Fee **Actual Cost Actual Cost** I. MAILING J. FAILURE TO COMPLY WITH A STOP WORK ORDER 10x All Permit/Inspection 10x All Permit/Inspection Fees

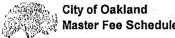
K SPECIAL EVENTS/FIRE WATCH	Actual Cost	Actual Cost	
PERMITS			
A. OPERATIONAL PERMITS as required by the Oakland Fire Code			
1 Aerosol Product Level 2 and Level 3	174.00 Year	204.52 Year	17.54%
2 Amusement Buildings	174.00 Per Bldg/Instance	204.52 Per Bldg/instance	<u>17.54%</u>
3 Aviation Facilities	474 CO Venul lange	204 E2 Veerillenene	47 E 40/
a. Aircraft Repair/Servicing Hanger	174.00 Year/Hanger	204.52 Year/Hanger	<u>17.54%</u> 17.54%
b. Aircraft Refueling Vehicle	174.00 Year/Vehicle	204.52 Year/Vehicle	
4 Camival/Fair/Circus	174.00 Instance	204.52 Instance	<u>17.54%</u>
5 Cellulose Nitrate Film	174.00 Year	204.52 Year	<u>17.54%</u>
6 Christmas Tree Lots	174.00 Each	204.52 Each	<u>17.54%</u>
7 Combustible Dust Producing Operations	174.00 Year	204.52 Year	<u> 17.54%</u>
8 Combustible Fibers	174.00 Year	204.52 Year	<u>17.54%</u>
9 Combustible Liquids (C/L) - Class II or III Liquids - Store, Handle, Use, Dispense, and/or Temporarily Place Tank Out of	174.00 Year	204.52 Year	<u>17.54%</u>
10 Combustible Materials (Store/Handle)	174.00 Year	204.52 Year	<u>17.54%</u>
11 Compressed Gases (storage, use & handling of flammable and non-flammable compressed gases)	174.00 Year	204.52 Year	<u>17.54%</u>
12 Corrosive Materials (storage, use & handling)	174.00 Year	204.52 Year	<u>17.54%</u>
13 Covered Mail Buildings			
a, Use of Open Flame	174.00 Year/Instance	204.52 Year/Instance	17.54%
b. Display liquid- or Gas Fired Equipment	174.00 Year/Instance	204.52 Year/Instance	<u>17.54%</u>
c. Placement of Concession Equipment	174.00 Year/instance	204.52 Year/Instance	<u>17.54%</u>
d. Display of Highly Combustible Goods	174.00 Year/Instance	204.52 Year/Instance	17.54%
14 Cryogenic Fluids	174.00 Year	204.52 Year	17.54%
15 Cutting/Welding/Hot works	174.00 Year	204.52 Year	17.54%
16 Exhibits & Trade Shows	174.00 Year	204.52 Year	<u>17.54%</u>
17 Explosives: Store, Handle, Transport, Use	174.00 Year	204.52 Year	<u>17.54%</u>
18 Fire Hydrants & Valves, Use of	174,00 Instance	204.52 Instance	17.54%
19 Fireworks Public Display - One Time	174.00 Instance	204,52 Instance	<u>17.54%</u>
20 Flammable Liquids - Store, Handle, Use, Dispense	174.00 Year	204.52 Year	17.54%
21 Flammable Finishes (spray, dip, powder-coating, etc.)	174.00 Instance	204.52 Instance	<u>17.54%</u>
22 Fruit/Crop Ripening	174.00 Year	204.52 Year	<u>17.54%</u>
23 Hazardous Materials	174.00 Year	204.52 Year	17.54%
24 High-Piled Storage	1 74 .00 Year	204.52 Year	17.54%
25 Hot Work/Welding/Cutting Operations	174.00 Year/Instance	204.52 Year/Instance	17.54%
26 Industrial Ovens	174.00 Year	204.52 Year	17.54%
27 Lumber Yards	174:00-Year	204.52 Year	17:54%
28 Liquid/Gas Fueled Vehicles/Equipment in Assembly Buildings	174.00 Vehicle/instance	204,52 Vehicle/Instance	17.54%
20 English Cut I to Co. (I DO)			



Effective July 1, 2019	CURRENT FEE (FY 2018-19)	PROPOSED FEE (FY 2019-20)	%
E DESCRIPTION	FEE UNIT	FEE UNIT	CHANG
a. Storage or Use of	174.00 Year	204.52 Year	17.54%
b. Cargo Tanker Transport	174.00 Year/Truck	204.52 Year/Truck	17.54%
30 Magnesium (Melt, Cast, Heat-treat, Grind)	174.00 Year	204.52 Year	17.54%
31 Miscellaneous Combustible Storage	174.00 Year	204.52 Year	17.54%
32 Open Burning	174.00 Instance	204,52 Instance	17.54%
33 Open Flames, Candles, and Torches			
a. Paint Removal	174.00 Year	204.52 Year	17.54%
b. Used in Wildfire Risk Area	174.00 Instance	204.52 Instance	17.54%
 c. Assembly, Restaurant/Drinking Establishments 	174.00 Year	204.52 Year	17.54%
d. Ceremonial	174.00 Instance	204.52 Instance	17.54%
e. Public Exhibition/Demonstration	174.00 instance	204.52 Instance	<u>17.54%</u>
f. Outdoor Cooking Establishment/Vendor	174.00 Year	204.52 Year	<u>17.54%</u>
g. Application of Roof Covering	174.00 Instance	204.52 Instance	<u>17.54%</u>
34 Places of Assembly (50 + persons)	174.00 Year/Instance	204.52 Year/Instance	17.54%
35 Pyrotechnic Special Effects Material (Use and Handling)	174.00 Instance	204.52 Instance	17.54%
36 Pyroxylin Plastics: Storage or Handling	174.00 Year	204.52 Year	17.54%
37 Refrigeration Equipment (Operation of)	174.00 Year	204.52 Year	17.54%
38 Repair Garages	174.00 Year	204.52 Year	<u>17.54%</u>
39 Roof Top Heliports	174.00 Year	204.52 Year	17.54%
40 Spraying or Dipping Operations	174.00 Year	204.52 Year	17.54%
41 Tents, Canopies, and/or Temporary Membrane Structures 42 Tires	174.00 Structure	204.52 Structure	17.54%
a. Rebuilding and/or Re-threading	174.00 Year	204,52 Year	17.54%
b. Storage of Spare Tires and Tire Byproducts	174.00 Year	204,52 Year	<u>17.549</u>
43 Waste Handling Plants/Recycler (wrecking yards, junk yards, waste handling facilities)	174.00 Year	204.52 Year	17.549
44 Wood products/Mill B. CONSTRUCTION PERMITS as required by the Oakland Fire	174.00 Year	204.52 Year	<u>17.549</u>
Code			
1 Plan Review	487.23 Base Fee / Hr	585.70 Base Fee / Hr	20.219
2 Expedited Plan Review Charge	779.35 P/H - 2 Hr Min	878.55 P/H - 2 Hr Min	12.739
3 Automatic Fire Extinguishing Systems installation - All 13	487.23 P/H - 1 Hr Min	585.70 P/H - 1 Hr Min	20.219
4 All Pre-Engineered Systems (FM200, UL300, etc.)	487.23 P/H - 1 Hr Min	585.70 P/H - 1 Hr Min	20,219
5 Private Hydrant/Dry Horizontal Standpipe	487.23 P/H - 2 Hr Min	585.70 P/H - 2 Hr Min	20.219
6 Underground Mains/Feeds	487.23 P/H - 2 Hr Min	585.70 P/H - 2 Hr Min	20.219
7 Fire Pumps and Related Equipment	487.23 P/H - 2 Hr Mln	585.70 P/H - 2 Hr Min	20.219
8 System Modification/Repairs - Tenant Improvement (TI)	487.23 P/H - 2 Hr Min	585.70 P/H - 2 Hr Min	20.219
9 Battery System Installation	487.23 P/H - 2 Hr Min	585.70 P/H - 2 Hr Min	20.219
10 Combustible and Flammable Liquids System Installation (C/L) -	487.23 P/H - 2 Hr Min	585.70 P/H - 2 Hr Min	20.219
11 Compressed Gases Installation, Repair, Abandon, Remove or	487.23 P/H - 1 Hr Min	585.70 P/H - 1 Hr Min	20.219
12 Cryogenic Fluids (Installation or Alteration to Outdoor Storage	487.23 P/H - 1 Hr Min	585,70 P/H - 1 Hr Min	20.219
13 Emergency Responder Radio Coverage System (Installation or	487.23 P/H - 1 Hr Min	585,70 P/H - 1 Hr Min	20.219
14 Fire Alarm and Detection Systems and related Equipment	487,23 P/H - 1 Hr Min 487,23 P/H - 1 Hr Min	<u>585.70 P/H - 1 Hr Min</u> 585.70 P/H - 1 Hr Min	20.219 20.219
15 Fire Pumps and Related Equipment	487,23 P/H - 1 Hr Min	585.70 P/H - 1 Hr Min	20.219
16 Hazardous Materiais (install, Repair, Abandon, Remove, Place 17 Industrial Ovens	487.23 P/H - 2 Hr Min	585.70 P/H - 2 Hr Min	20,219
18 Spraying or Dipping Booth, Tank or Room	487.23 P/H - 2 Hr Min	585.70 P/H - 2 Hr Min	20.219
19 Standpipe System	487.23 P/H - 2 Hr Min	585.70 P/H - 2 Hr Min	20.219
20 Tents, Canopies, and/or Temporary Membrane Structures	487.23 P/H - 1 Hr Min	585.70 P/H - 1 Hr Min	20.219
21 Evacuation	•	55517.8 1_1111_1 11011	
a. Fire Safely Plan	487.23 P/H - 1 Hr Min	585.70 P/H - 1 Hr Min	20.219
b. Evacuation Map/Plan	487.23 P/H - 1 Hr Min	585,70 P/H - 1 Hr Min	20,219
22 Miscellaneous			
a. Zoning Requests	487.23 P/H - 1 Hr Min	585,70 P/H - 1 Hr Min	20.21
b. Parcel Map Walver Review	487.23 P/H - 1 Hr Min	585.70 P/H - 1 Hr Min	20.21
c. Tentative Parcel Map	487,23 P/H - 1 Hr Min	585.70 P/H - 1 Hr Min	20,21
d, Site Utility Review	487.23 P/H - 1/2 Hr Min	585:70 P/H - 1/2 Hr Min	20:21
e. EBMUD Meter Approval	487.23 P/H - 1/2 Hr Min	585.70 P/H - 1/2 Hr Min	20.219
f. As-Builts	487.23 P/H - 1/2 Hr Min	585.70 P/H - 1/2 Hr Min	20.219
g. Resubmittals	487.23 P/H - 1/2 Hr Min	585.70 P/H - 1/2 Hr Min	20.219
23 Plan Check/Processing Fee for Building Permits	65% Bldg Permit	65% Bldg Permit	0.00%



Effective July 1, 2019	CURRENT FEE (FY 2018-19)	PROPOSED FEE (FY 2019-20)	%
FEE DESCRIPTION	FEE UNIT	FEE UNIT	CHANGE
24 Security Bars			
 a. New/Existing Bedroom Window Security Bar Installations/Retrofitting 1 First Unit 	85,00 Permit	85.00 Permit	0.00%
2 Second or more Unit/Room	30.00 Each	30.00 Each	0.00%
b. Certification of Compliance - Contractor Certified			
1 Permit Fee - First Unit	39.00 Permit	39.00 Permit	0.00%
2 Permit Fee - Two or More Units	16.00 Each	16.00 Each	0.00%
25 Consultation Requested For Preliminary Review Of Improvements And Construction Projects (One-Hour Minimum)	487.23 P/H - 1/2 Hr Min	585.70 P/H - 1/2 Hr Min	<u>20.21%</u>
26 Processing Request For Alternate Materials Or Method Of Construction (AMMR) a. Grade I - Code Deviations Requiring Limited Staff Time 	48 7.23 <i>P/H - 1/2</i> Hr Min	585.70 P/H - 1/2 Hr Min	20.21 <u>%</u>
b. Grade II - Code Violations Found During Plan Checking or	487.23 P/H - 1/2 Hr Min	585.70 P/H - 1/2 Hr Min	20.21%
Field inspection c. Grade III - Appeals Regarding Code Requirements When Projects are Still in the Design Stage	487.23 P/H - 1/2 Hr Min	585.70 P/H - 1/2 Hr Min	20.21%
VSPECTIONS			
nspections are authorized under the California Fire Code as adopted by the City of Oakland. Fees are charged in accordance with Government Code Section 66014.			
A, INSPECTION CONDUCTED BY FPB INSPECTOR	369.51 P/H - 1 HR MIN	409.04 P/H - 1 HR MIN	10,70%
B. AFTER OFF HOURS INSPECTION CONDUCTED BY FPB	553.72 P/H - 2.5 MIN	613.56 P/H - 2.5 MIN	10.81%
C. INSPECTION CONDUCTED BY FPB - RESIDENTIAL GROUP R-	369.51 P/H - 1 Hr Min	409.04 P/H - 1 Hr Min	<u>10.70%</u>
D, INSPECTION WARRANT E. COMPLAINT INSPECTION	Actual Cost Instance	Actual Cost Instance	10.70%
F. CANCELLED INSPECTIONS - Equal to or less than 24 hours	369.51 P/H - 1 HR MIN 369.51 Penalty Fee	409.04 P/H - 1 HR MIN 409.04 Penalty Fee	10.70% 10.70%
G. HIGH-RISE BUILDINGS INSPECTIONS (Occupiable space => 75 feet above point of access)	double i dilany i do	190.04 Ghany 1 Go	10.70.70
Annual Inspection	0.015 Cents Per Sqit	0.015 Cents Per Sqft	0.00%
Re-Inspection	369.51 P/H - 1 Hr Min	409,04 P/H - 1 Hr Min	10.70%
H. MID-RISE BUILDINGS INSPECTIONS =>4 stories (Floor of Penthouse excluded as a Story for Residential Property Only, Not Classified as a High-Rise)	369.51 P/H - 1 Hr Min	409.04 P/H - 1 Hr Min	<u>10.70%</u>
I, INSPECTION CONDUCTED BY AN ENGINE COMPANY			
1 Annual Inspection	158.00 Inspection	158.00 Inspection	0.00%
2 Re-Inspection	75.00 Inspection	75.00 Inspection	0.00%
3 Self-Inspection Certification	75.00 Certification	75.00 Certification	0.00%
CARE FACILITIES defined by Oakland Fire Code Chapter 2 New/Modified Care Facility as Identified by Department of Adult Residential Facilities			
Proposed Facility Inspection 25 or less persons	369.51 P/H - 1/2 Hr Min Per	409.04 P/H - 1/2 Hr Min Per	10.70%
2 Proposed Facility Inspection 28 or more persons	Insp 369.51 P/H - 1/2 Hr Min Per Insp	<u>Insp</u> 409.04 <u>P/H - 1/2 Hr Min Per</u> Insp	10.70%
3 State Final Fire Clearance Request	369.51 P/H - 1/2 Hr Min Per Insp	409.04 P/H - 1/2 Hr Min Per	10.70%
Congregate Living Health Facilities Proposed Facility Inspection 25 or less persons	369.51 P/H - 1/2 Hr Min Per Insp	409.04 P/H - 1/2 Hr Min Per Insp	<u>10.70%</u>
2 Proposed Facility Inspection 26 or more persons	369.51 P/H - 1/2 Hr Min Per Insp	409,04 P/H - 1/2 Hr Min Per Insp	10.70%
3 State Final Fire Clearance Request	369.51 P/H - 1/2 Hr Min Per	409.04 P/H - 1/2 Hr Min Per	10.70%
c. Foster Family Homes	Insp	<u>Insp</u>	
1 Proposed Facility Inspection 25 or less persons	369.51 P/H - 1/2 Hr Min Per	409.04 P/H - 1/2 Hr Min Per	10.70%
2 Proposed Facility Inspection 26 or more persons	insp 369.51 P/H - 1/2 Hr Min Per Insp	Insp 409.04 P/H - 1/2 Hr Min Per Insp	<u>10.70%</u>
3 State Final Fire Clearance Request	369.51 P/H - 1/2 Hr Min Per Insp	409.04 P/H - 1/2 Hr Min Per Insp	10.70%
d-Group Homes 1 Proposed Facility Inspection 25 or less persons	369.51 P/H - 1/2 Hr Min Per	409.04 P/H - 1/2 Hr Min Per	10.70%
, , , , , , , , , , , , , , , , , , , ,	Insp	<u>Insp</u>	
2 Proposed Facility Inspection 26 or more persons	369.51 P/H - 1/2 Hr Min Per Insp	409.04 P/H - 1/2 Hr Min Per Insp	10.70%



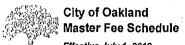
Effective July 1, 2019	CURRENT FEE (FY 2018-19)	PROPOSED FEE (FY 2019-20)	%
EE DESCRIPTION	FEE UNIT	FEE UNIT	CHANGE
3 State Final Fire Clearance Request	369.51 P/H - 1/2 Hr Min Per Insp	409.04 P/H - 1/2 Hr Min Per Insp	10.70%
e. Intermediate Care for Developmentally Disabled	369.51	409.04	10.70%
1 Proposed Facility Inspection 25 or less persons	369.51 P/H - 1/2 Hr Min Per Insp	409.04 P/H - 1/2 Hr Min Per Insp	<u>10.70%</u>
2 Proposed Facility Inspection 26 or more persons	369.51 P/H - 1/2 Hr Min Per Insp	409,04 P/H - 1/2 Hr Min Per insp	10.70%
3 State Final Fire Clearance Request	369.51 P/H - 1/2 Hr Min Per Insp	409.04 P/H - 1/2 Hr Min Per Insp	10.70%
 f. Intermediate Care for Developmentally Disabled Nursing 1 Proposed Facility Inspection 25 or less persons 	369,51 P/H - 1/2 Hr Min Per Insp	409.04 409.04 P/H - 1/2 Hr Min Per Insp	10.70%
2 Proposed Facility Inspection 26 or more persons	369.51 P/H - 1/2 Hr Min Per Insp	409.04 P/H - 1/2 Hr Min Per Insp	10.70%
3 State Final Fire Clearance Request	369.51 P/H - 1/2 Hr Min Per Insp	409.04 P/H - 1/2 Hr Min Per Insp	<u>10.70%</u>
g. Nurseries	·		
1 Proposed Facility Inspection 25 or less persons	369.51 P/H - 1/2 Hr Min Per Insp	409.04 P/H - 1/2 Hr Min Per Insp	10.70%
2 Proposed Facility Inspection 26 or more persons	369,51 P/H - 1/2 Hr Min Per Insp	409.04 P/H - 1/2 Hr Min Per insp	10.70%
3 State Final Fire Clearance Request	369.51 P/H - 1/2 Hr Min Per Insp	409.04 P/H - 1/2 Hr Min Per Insp	<u>10.70%</u>
 Residential Care for Elderfy (RCFE) 1 Proposed Facility Inspection 25 or less persons 	369.51 P/H - 1/2 Hr Min Per Insp	409.04 P/H - 1/2 Hr Min Per Insp	10.70%
2 Proposed Facility Inspection 26 or more persons	369.51 P/H - 1/2 Hr Min Per Insp	409.04 P/H - 1/2 Hr Min Per Insp	10.70%
3 State Final Fire Clearance Request	369,51 P/H - 1/2 Hr Min Per Insp	409.04 P/H - 1/2 Hr Min Per Insp	10.70%
Chronically III Proposed Facility Inspection 25 or less persons	369.51 P/H - 1/2 Hr Min Per Insp	409.04 P/H - 1/2 Hr Min Per Insp	10.70%
2 Proposed Facility Inspection 26 or more persons	369.51 P/H - 1/2 Hr Min Per Insp	409.04 P/H - 1/2 Hr Min Per Insp	<u>10.70%</u>
3 State Final Fire Clearance Request	369.51 P/H - 1/2 Hr Min Per Insp	409.04 P/H - 1/2 Hr Min Per Insp	10.70%
j. Rehabilitation Houses	·		
 Halfway Houses Proposed Facility Inspection 25 or less persons 	369.51 369.51 P/H - 1/2 Hr Min Per	409.04 409.04 P/H - 1/2 Hr Min Per	10.70% 10.70%
b. Proposed Facility Inspection 28 or more persons	Insp 369,51 P/H - 1/2 Hr Min Per	<u>Insp</u> 409.04 P/H - 1/2 Hr Min Per	10.70%
c. State Final Fire Clearance Request	Insp 369.51 P/H - 1/2 Hr Min Per	Insp 409.04 P/H - 1/2 Hr Min Per	10.70%
2 Community Correctional Centers	Insp	<u>Insp</u>	
a. Proposed Facility Inspection 25 or less persons	369.51 P/H - 1/2 Hr Min Per Insp	409.04 P/H - 1/2 Hr Min Per Insp	10.70%
b. Proposed Facility Inspection 26 or more persons	369.51 P/H - 1/2 Hr Min Per insp	409.04 P/H - 1/2 Hr Min Per Insp	10.70%
c. State Final Fire Clearance Request	369.51 P/H - 1/2 Hr Min Per Insp	409.04 P/H - 1/2 Hr Min Per Insp	<u>10.70%</u>
 Community Correction Reentry Centers Proposed Facility Inspection 25 or less persons 	369.51 P/H - 1/2 Hr Min Per	409.04 P/H - 1/2 Hr Min Per	10.70%
b. Proposed Facility Inspection 26 or more persons	Insp 369,51 P/H - 1/2 Hr Min Per	Insp 409,04 P/H - 1/2 Hr Min Per	10.70%
c. State Final Fire Clearance Request	Insp 369.51 P/H - 1/2 Hr Min Per Insp	Insp 409.04 P/H - 1/2 Hr Min Per Insp	10.70%
4 Community Treatment Programs		iiişk	
a. Proposed Facility Inspection 25 or less persons	369.51 P/H - 1/2 Hr Min Per Insp	409.04 P/H - 1/2 Hr Min Per Insp	10.70%
b. Proposed Facility Inspection 26 or more persons	369,51 P/H - 1/2 Hr Min Per Insp	409,04 P/H - 1/2 Hr Min Per Insp	10,70%
c. State Final Fire Clearance Request	369.51 P/H - 1/2 Hr Min Per Insp	409.04 P/H - 1/2 Hr Min Per Insp	10.70%
5 Work Furlough Programs	,		40 800
a. Proposed Facility Inspection 25 or less persons	369.51 P/H - 1/2 Hr Min Per Insp 369.51 P/H - 1/2 Hr Min Per	409.04 P/H - 1/2 Hr Min Per Insp	10.70%
b. Proposed Facility Inspection 26 or more persons	369.51 P/H - 1/2 Hr Min Per Insp	409.04 P/H - 1/2 Hr Min Per Insp	10.70%




CURRENT FEE (FY 2018-19)	PROPOSED FEE (FY 2019-20)	%
FEE UNIT	FEE UNIT	CHANGE
369.51 P/H - 1/2 Hr Min Per	409.04 P/H - 1/2 Hr Min Per	10.70%
insp 369.51 P/H - 1/2 Hr Min Per	<u>Insp</u> 409.04 P/H - 1/2 Hr Min Per	10.70%
Insp 369.51 P/H - 1/2 Hr Min Per	Insp 409.04 P/H - 1/2 Hr Min Per	10.70%
369.51 P/H - 1/2 Hr Min Per	409.04 P/H - 1/2 Hr Min Per	10.70%
insp 369.51 P/H - 1 Hr Min Per Insp	<u>Insρ</u> 409.04 <u>P/H - 1 Hr Min Per</u> <u>Insp</u>	10.70%
369.51 P/H - 1 Hr Min Per	409.04 P/H - 1 Hr Min Per	10.70%
369.51 P/H - 1 Hr Min Per	409.04 P/H - 1 Hr Min Per	<u>10.70%</u>
369.51 P/H - 1 Hr Min Per	409.04 P/H - 1 Hr Min Per	10.70%
369.51 P/H - 1 Hr Min Per	409.04 P/H - 1 Hr Min Per	10.70%
369,51 P/H - 1 Hr Min Per	409.04 P/H - 1 Hr Min Per	10.70%
369.51 P/H - 1 Hr Min Per	409.04 P/H - 1 Hr Min Per	10.70%
369.51 P/H - 1 Hr Min Per	409.04 P/H - 1 Hr Min Per	10.70%
369,51 P/H - 1 Hr Min Per	409.04 P/H - 1 Hr Min Per	<u>10.70%</u>
369,51 P/H - 1 Hr Min Per	409.04 P/H - 1 Hr Min Per	10.70%
369.51 P/H - 1/2 Hr Min Per	INSD 409.04 P/H - 1/2 Hr Min Per	<u>10.70%</u>
369.51 P/H - 1/2 Hr Min Per	409.04 P/H - 1/2 Hr Min Per	10.70%
369.51 P/H - 1/2 Hr Min Per	409.04 P/H - 1/2 Hr Min Per	10.70%
·	•	40.700
Insp	Insp	10.70%
insp	Insp	10.70%
Insp	409.04 P/H - 1/2 Hr Min Per Insp	<u>10.70%</u>
369,51 P/H - 1/2 Hr Min Per	409.04 P/H - 1/2 Hr Min Per	10,70%
369.51 P/H - 1/2 Hr Min Per	409.04 P/H - 1/2 Hr Min Per	10.70%
369.51 P/H - 1/2 Hr Min Per	409.04 P/H - 1/2 Hr Min Per	10.70%
369.51	<u>409.04</u>	10.70%
Insp	<u>Insp</u>	10.70%
Insp	<u>Insp</u>	10.70%
369,51 P/H - 1/2 Hr Min Per Insp	409.04 P/H - 1/2 Hr Min Per Insp	10.70%
369.51 P/H - 1/2 Hr Min Per	409.04 P/H - 1/2 Hr Min Per	10.70%
369.51 P/H - 1/2 Hr Min Per	409.04 P/H - 1/2 Hr Min Per	<u>10.70%</u>
369.51 P/H - 1/2 Hr Min Per	409.04 P/H - 1/2 Hr Min Per	10.70%
369.51 P/H - 1/2 Hr Min Per	409.04 P/H - 1/2 Hr Min Per	10.70%
369.51 P/H - 1/2 Hr Min Per	Insp 409.04 P/H - 1/2 Hr Min Per	10.70%
Insp 369.51 P/H - 1/2 Hr Min Per	Insp 409.04 P/H - 1/2 Hr Min Per	10.70%
	FEE UNIT 369.51 P/H - 1/2 Hr Min Per Insp 369.51 P/H - 1 2 Hr Min Per Insp	September Sept




A All Other State/County Fire Clearance Requests 2 EXISTING CARE FACILITY a. Residential Care for the Elderly (RCFE). (Pursuant to Health and Safety Code Section 1569.84, neither the State Fire Marshal nor any local public entity shall charge any fee for enforcing fire inspection regulations pursuant to state law or regulations or local ordinance, with respect to residential-care facilities for the elderly (RCFE) which service six or fewer persons 1 Six or fewer persons 2 Seven or more persons b. All others Classifications K. SECURITY BARS Inspection/Investigation Fees L. COMPLIANCE PLAN INSPECTIONS (Verify/Monitor Progress) M. COMMENCE OR COMPLETE WORK FOR WHICH PERMITS ARE REQUIRED BY THE OAKLAND FIRE CODE WITHOUT FIRST HAVING OBTAINED THE REQUIRED PERMITS & INSPECTIONS 1 Work Commenced without Permit 2 Investigation/inspection of Unpermitted Work 3 Work Completed Without Permit Quantifications	369.5 369.5 369.5 369.5 00.5	1 P/H - 1 Hr Min	409.04 409.04 409.04 409.04 409.04 Double All Fees	P/H - 1/2 Hr Min Per Insp P/H - 1 Hr Min P/H - 1 Hr Min	% CHANG 10.70% 10.70% 10.70% 10.70%
2 EXISTING CARE FACILITY a. Residential Care for the Elderly (RCFE). (Pursuant to Health and Safety Code Section 1569.84, neither the State Fire Marshal nor any local public entity shall charge any fee for enforcing fire inspection regulations pursuant to state law or regulations or local ordinance, with respect to residential-care facilities for the elderly (RCFE) which service six or fewer persons) 1 Six or fewer persons 2 Seven or more persons b. All others Classifications K. SECURITY BARS Inspection/investigation Fees L. COMPLIANCE PLAN INSPECTIONS (Verify/Monitor Progress) M. COMMENCE OR COMPLETE WORK FOR WHICH PERMITS ARE REQUIRED BY THE OAKLAND FIRE CODE WITHOUT FIRST HAVING OBTAINED THE REQUIRED PERMITS & INSPECTIONS 1 Work Commenced without Permit 2 Investigation/inspection of Unpermitted Work 3 Work Completed Without Permit	369.5 369.5 369.5 369.5 Double All Fee	1 P/H - 1/2 Hr Min Per Insp 1 P/H - 1/2 Hr Min Per Insp 1 P/H - 1/2 Hr Min Per Insp 1 P/H - 1 Hr Min 1 P/H - 1 Hr Min 1 P/H - 1 Hr Min	409.04 409.04 409.04 409.04 Double All Fees 409.04	P/H - 1/2 Hr Min Per Insp P/H - 1/2 Hr Min Per Insp P/H - 1/2 Hr Min Per Insp P/H - 1 Hr Min P/H - 1 Hr Min	10.70% 10.70% 10.70%
a. Residential Care for the Elderty (RCFE). (Pursuant to Health and Safety Code Section 1569,84, neither the State Fire Marshal nor any local public entity shall charge any fee for enforcing fire inspection regulations pursuant to state law or regulations or local ordinance, with respect to residential-care facilities for the elderty (RCFE) which service six or fewer persons) 1 Six or fewer persons 2 Seven or more persons 5. All others Classifications K. SECURITY BARS Inspection/investigation Fees L. COMPLIANCE PLAN INSPECTIONS (Verify/Monitor Progress) M. COMMENCE OR COMPLETE WORK FOR WHICH PERMITS ARE REQUIRED BY THE OAKLAND FIRE CODE WITHOUT FIRST HAVING OBTAINED THE REQUIRED PERMITS & INSPECTIONS 1 Work Commenced without Permit 2 Investigation/inspection of Unpermitted Work 3 Work Completed Without Permit	369.5 369.5 369.5 Double All Fee	1 P/H - 1/2 Hr Min Per Insp 1 P/H - 1/2 Hr Min Per Insp 1 P/H - 1/2 Hr Min Per Insp 1 P/H - 1 Hr Min 1 P/H - 1 Hr Min	409.04 409.04 409.04 409.04 Double All Fees 409.04	P/H - 1/2 Hr Min Per Insp P/H - 1/2 Hr Min Per Insp P/H - 1/2 Hr Min Per Insp P/H - 1 Hr Min P/H - 1 Hr Min	10.70% 10.70% 10.70%
(Pursuant to Health and Safety Code Section 1569.84, neither the State Fire Marshal nor any local public entity shall charge any fee for enforcing fire inspection regulations pursuant to state law or regulations or local ordinance, with respect to residential-care facilities for the elderly (RCFE) which service six or fewer persons) 1 Six or fewer persons 2 Seven or more persons b. All others Classifications K. SECURITY BARS Inspection/Investigation Fees L. COMPLIANCE PLAN INSPECTIONS (Verify/Monitor Progress) M. COMMENCE OR COMPLETE WORK FOR WHICH PERMITS ARE REQUIRED BY THE OAKLAND FIRE CODE WITHOUT FIRST HAVING OBTAINED THE REQUIRED PERMITS & INSPECTIONS 1 Work Commenced without Permit 2 Investigation/Inspection of Unpermitted Work 3 Work Completed Without Permit	369.5 369.5 369.5 Double All Fee	Insp 1 P/H - 1/2 Hr Min Per Insp 1 P/H - 1/2 Hr Min Per Insp 1 P/H - 1 Hr Min 1 P/H - 1 Hr Min 1 P/H - 1 Hr Min s Permit Fee 1 P/H - 1 Hr Min	409.04 409.04 409.04 409.04 Double All Fees 409.04	Insp P/H1/2 Hr Min Per Insp P/H1/2 Hr Min Per Insp P/H1 Hr Min P/H1 Hr Min	10.70% 10.70% 10.70%
shall charge any fee for enforcing fire inspection regulations pursuant to state law or regulations or local ordinance, with respect to residential-care facilities for the elderly (RCFE) which service six or fewer persons 1 Six or fewer persons 2 Seven or more persons b. All others Classifications K. SECURITY BARS Inspection/investigation Fees L. COMPLIANCE PLAN INSPECTIONS (Verify/Monitor Progress) M. COMMENCE OR COMPLETE WORK FOR WHICH PERMITS ARE REQUIRED BY THE OAKLAND FIRE CODE WITHOUT FIRST HAVING OBTAINED THE REQUIRED PERMITS & INSPECTIONS 1 Work Commenced without Permit 2 Investigation/inspection of Unpermitted Work 3 Work Completed Without Permit	369.5 369.5 369.5 Double All Fee	Insp 1 P/H - 1/2 Hr Min Per Insp 1 P/H - 1/2 Hr Min Per Insp 1 P/H - 1 Hr Min 1 P/H - 1 Hr Min 1 P/H - 1 Hr Min s Permit Fee 1 P/H - 1 Hr Min	409.04 409.04 409.04 409.04 Double All Fees 409.04	Insp P/H1/2 Hr Min Per Insp P/H1/2 Hr Min Per Insp P/H1 Hr Min P/H1 Hr Min	10.70% 10.70% 10.70%
regulations pursuant to state law or regulations or local ordinance, with respect to residential-care facilities for the elderly (RCFE) which service six or fewer persons) 1 Six or fewer persons 2 Seven or more persons b. All others Classifications K. SECURITY BARS Inspection/investigation Fees L. COMPLIANCE PLAN INSPECTIONS (Verify/Monitor Progress) M. COMMENCE OR COMPLETE WORK FOR WHICH PERMITS ARE REQUIRED BY THE OAKLAND FIRE CODE WITHOUT FIRST HAVING OBTAINED THE REQUIRED PERMITS & INSPECTIONS 1 Work Commenced without Permit 2 Investigation/inspection of Unpermitted Work 3 Work Completed Without Permit	369.5 369.5 369.5 Double All Fee	Insp 1 P/H - 1/2 Hr Min Per Insp 1 P/H - 1/2 Hr Min Per Insp 1 P/H - 1 Hr Min 1 P/H - 1 Hr Min 1 P/H - 1 Hr Min s Permit Fee 1 P/H - 1 Hr Min	409.04 409.04 409.04 409.04 Double All Fees 409.04	Insp P/H1/2 Hr Min Per Insp P/H1/2 Hr Min Per Insp P/H1 Hr Min P/H1 Hr Min	10.70% 10.70%
ordinance, with respect to residential-care facilities for the elderly (RCFE) which service six or fewer persons) 1 Six or fewer persons 2 Seven or more persons b. All others Classifications K. SECURITY BARS Inspection/investigation Fees L. COMPLIANCE PLAN INSPECTIONS (Verify/Monitor Progress) M. COMMENCE OR COMPLETE WORK FOR WHICH PERMITS ARE REQUIRED BY THE OAKLAND FIRE CODE WITHOUT FIRST HAVING OBTAINED THE REQUIRED PERMITS & INSPECTIONS 1 Work Commenced without Permit 2 Investigation/inspection of Unpermitted Work 3 Work Completed Without Permit	369.5 369.5 369.5 Double All Fee	Insp 1 P/H - 1/2 Hr Min Per Insp 1 P/H - 1/2 Hr Min Per Insp 1 P/H - 1 Hr Min 1 P/H - 1 Hr Min 1 P/H - 1 Hr Min s Permit Fee 1 P/H - 1 Hr Min	409.04 409.04 409.04 409.04 Double All Fees 409.04	Insp P/H1/2 Hr Min Per Insp P/H1/2 Hr Min Per Insp P/H1 Hr Min P/H1 Hr Min	10.70% 10.70% 10.70%
2 Seven or more persons b. All others Classifications K. SECURITY BARS Inspection/investigation Fees L. COMPLIANCE PLAN INSPECTIONS (Verify/Monitor Progress) M. COMMENCE OR COMPLETE WORK FOR WHICH PERMITS ARE REQUIRED BY THE OAKLAND FIRE CODE WITHOUT FIRST HAVING OBTAINED THE REQUIRED PERMITS & INSPECTIONS 1 Work Commenced without Permit 2 Investigation/inspection of Unpermitted Work 3 Work Completed Without Permit Que	369.5 369.5 369.5 Double All Fee	Insp 1 P/H - 1/2 Hr Min Per Insp 1 P/H - 1/2 Hr Min Per Insp 1 P/H - 1 Hr Min 1 P/H - 1 Hr Min 1 P/H - 1 Hr Min s Permit Fee 1 P/H - 1 Hr Min	409.04 409.04 409.04 409.04 Double All Fees 409.04	Insp P/H1/2 Hr Min Per Insp P/H1/2 Hr Min Per Insp P/H1 Hr Min P/H1 Hr Min	10.70% 10.70% 10.70%
b. All others Classifications K, SECURITY BARS Inspection/investigation Fees L. COMPLIANCE PLAN INSPECTIONS (Verify/Monitor Progress) M. COMMENCE OR COMPLETE WORK FOR WHICH PERMITS ARE REQUIRED BY THE OAKLAND FIRE CODE WITHOUT FIRST HAVING OBTAINED THE REQUIRED PERMITS & INSPECTIONS 1 Work Commenced without Permit 2 Investigation/inspection of Unpermitted Work 3 Work Completed Without Permit	369.5 369.5 Double All Fee 369.5	1 P/H - 1/2 Hr Min Per Insp 1 P/H - 1/2 Hr Min Per Insp 1 P/H - 1 Hr Min 1 P/H - 1 Hr Min s Permit Fee 1 P/H - 1 Hr Min	409.04 409.04 409.04 Double All Fees 409.04	P/H - 1/2 Hr Min Per Insp P/H - 1/2 Hr Min Per Insp P/H - 1 Hr Min P/H - 1 Hr Min	10.70% 10.70%
K. SECURITY BARS Inspection/investigation Fees L. COMPLIANCE PLAN INSPECTIONS (Verify/Monitor Progress) M. COMMENCE OR COMPLETE WORK FOR WHICH PERMITS ARE REQUIRED BY THE OAKLAND FIRE CODE WITHOUT FIRST HAVING OBTAINED THE REQUIRED PERMITS & INSPECTIONS 1 Work Commenced without Permit 2 Investigation/inspection of Unpermitted Work 3 Work Completed Without Permit Que	369.5 389.5 Double All Fee 369.5	Insp 1 P/H - 1 Hr Min 1 P/H - 1 Hr Min s Permit Fee 1 P/H - 1 Hr Min	409.04 409.04 Double All Fees 409.04	Insp P/H - 1 Hr Min P/H - 1 Hr Min	10,70%
Inspection/investigation Fees L. COMPLIANCE PLAN INSPECTIONS (Verify/Monitor Progress) M. COMMENCE OR COMPLETE WORK FOR WHICH PERMITS ARE REQUIRED BY THE OAKLAND FIRE CODE WITHOUT FIRST HAVING OBTAINED THE REQUIRED PERMITS & INSPECTIONS 1 Work Commenced without Permit 2 Investigation/inspection of Unpermitted Work 3 Work Completed Without Permit Que	369.5 Double All Fee 369.5	1 P/H - 1 Hr Mln s Permit Fee 1 P/H - 1 Hr Mln	409.04 Double All Fees 409.04	<u>P/H - 1 Hr Min</u>	
COMPLIANCE PLAN INSPECTIONS (Verify/Monitor Progress) M. COMMENCE OR COMPLETE WORK FOR WHICH PERMITS ARE REQUIRED BY THE OAKLAND FIRE CODE WITHOUT FIRST HAVING OBTAINED THE REQUIRED PERMITS & INSPECTIONS 1 Work Commenced without Permit 2 Investigation/inspection of Unpermitted Work 3 Work Completed Without Permit Que	369.5 Double All Fee 369.5	1 P/H - 1 Hr Mln s Permit Fee 1 P/H - 1 Hr Mln	409.04 Double All Fees 409.04	<u>P/H - 1 Hr Min</u>	
ARE REQUIRED BY THE OAKLAND FIRE CODE WITHOUT FIRST HAVING OBTAINED THE REQUIRED PERMITS & INSPECTIONS 1 Work Commenced without Permit 2 Investigation/Inspection of Unpermitted Work 3 Work Completed Without Permit Qu	369.5	1 P/H - 1 Hr Min	409.04	Permit Fee	
2 Investigation/inspection of Unpermitted Work 3 Work Completed Without Permit Qu	369.5	1 P/H - 1 Hr Min	409.04	Permit Fee	
3 Work Completed Without Permit Qu					
N. FOOD TRUCK			Quadruple All Fees	<u>P/H - 1 Hr Min</u> Permit Fee	10.70%
O. NON-PROFIT SPECIAL EVENT			<u>204.52</u> 204.52	Year Instance	added added
AZARDOUS MATERIALS MANAGEMENT					
increasions are puthorized under the California Fire Code on					
Inspections are authorized under the California Fire Code as adopted by the City of Oakland. Fees are charged in accordance with Government Code Section 68014.					
A. HAZARDOUS MATERIALS INSPECTION	381.5	0 P/H - 1 HR MIN	409,04	P/H - 1 HR MIN	7.22%
B. AFTER HOURS HAZARDOUS MATERIALS INSPECTION	572.2	5 P/H - 2.5 MIN	<u>613.56</u>	<u>P/H - 2.5 MIN</u>	7.22%
C. SPILLS, LEAKS AND CONTAMINATED SITES					
Spills, Leaks and Contaminated Sites Oversight (Hourly	381.5	0 P/H - 1 HR MIN	<u>409.04</u>	P/H - 1 HR MIN	7.22%
D. TANK/PIPELINES PERMITS - ALL TANK TYPES					
1 Tank/Pipelines Permits - Plan Review (Installation, Modification,		3 P/H - 1 Hr Min		P/H - 1 Hr Min	<u>20,21%</u>
2 Tank/Pipelines Permits - Inspection (Installation, Modification, HAZARDOUS MATERIALS - (Install, Repair, Abandon, E. Remove, Place Temporarily out of Service, Close, or Substantially Modify a Storage Facility or Area)	487.2	3 P/H - 1 Hr Min	<u>585.70</u>	P/H - 1 Hr Min	20.21%
1 Hazardous Materials - Plan Review	487 2	3 P/H - 1 Hr Min	585.70	P/H - 1 Hr Min	20.21%
2 Hazardous Materials - Expedited Plan Review		5 P/H - 2 Hr Min		P/H - 2 Hr Min	12.73%
F. HAZARDOUS MATERIALS EMERGENCY RESPONSE			<u>v. 0.100</u>	2. (1.)	14.107
1 Emergency Response - Specialized Contractor Services	Actua	al Cost	Actual	Cost	
2 Emergency Response - Materials/Products		al Cost	Actual		
AZARDOUS FIRE AREA					
A. FIRE HAZARD CLEARANCE- Administrative Fee	4 040 00	Dronarts	4 040 60	Dronaute	0.000
B. Re-Inspection		Property	1,212.08		0.00%
	33U.Z	7 Property	409,04	<u>Property</u>	<u>23.B5%</u>
UBLIC EDUCATION/TRAINING					
A. EMERGENCY PREPAREDNESS PLANNING					
1 Private Business - Employee Training		0 Hour + Materials		Hour + Materials	0.00%
2 Public / Non-Profit Organization - Employee Training	92.0	0 Hour + Materials	92.00	Hour + Materials	0.00%
B. NON-CERTIFIED CPR TRAINING/FIRST AID TRAINING	4P 0	O Student/6 Max	77.00	Obode alight	V 202.
1 Private Business 2 Public / Non Broft Organization				Student/6 Max	0.00%
2 Public / Non Profil Organization C. EMERGENCY PREPAREDNESS SUPPLIES AND EQUIPMENT	75.0	0 Student/6 Max	75.00	Student/6 Max	0.00%
1 CORE Module I Workbook, "Individual & Family Preparedness"	9.0	0 Book	9.00	Book	0,00%



Effective July 1, 2019	CURRENT FEE (FY 2018-19)	PROPOSED FEE (FY 2019-20)	%
E DESCRIPTION	FEE UNIT	FEE UNIT	CHANG
2 CORE Module II Workbook, "Developing Neighborhood	29.00 Book	29,00 Book	0.00%
Emergency Response Teams" 3 CORE Module III Workbook, "An Advanced Emergency Preparedness Workbook for Hands-on Training"	29.00 Book	29.00 Book	0.00%
4 CORE Workbook Set, Modules I, II and III	68.00 Set	68.00 Set	0.00%
D. CONFINED SPACE TRAINING	370.00 Class	370.00 Class	0.00%
E. AED CLASS	64.00 Person	64.00 Person	0.00%
F. FIRST AID & CPR CLASSES	64.00 Person	64.00 Person	0.00%
G. FIRST AID CLASS	50.00 Person	50.00 Person	0.00%
H. HEALTHCARE PROVIDER CLASS	50.00 Person	50.00 Person	0.00%
1. HEARTSAVER CPR CLASS	36.00 Person	36.00 Person	0.00%
1 (3) Paramedic Classes	199.00 Class	199.00 Class	0.00%
2 EMT Certification	45.00 Certification	45.00 Cartification	0.00%
J. FIRE EXTINGUISHER TRAINING 1 Private Businesses	518.00 Per Class	519 00 Day Class	0.000
2 Public Businesses	123.00 Per Class	518.00 Per Class 123.00 Per Class	0.00% 0.00%
K. PUBLIC EDUCATION/ TRAINING FEE	Person / Day	Person / Day	0.0076
CIDENT RECOVERY FEES	Person / Day	Person / Day	
A. CONFINED SPACE RECOVERY (6 Person)	2,809,00 Incident	825.00 Hour	-70.63%
B. RECOVERY FOR EMERGENCY RESPONSE EXPENSES AS			
1 Fire Chief	232.00 Hour	282.00 Hour	21.55%
2 Deputy Chief 3 Battation Chief	218.00 Hour 178.00 Hour	252.00 Hour 200.00 Hour	15.60% 12.36%
4 Fire Marshal	170,00 Hour	203.40 Hour	added
5 Assistant Fire Marshal (Sworn)	151.00 Hour	179.00 Hour	18,549
6 Assistant Fire Marshal (Civilian)	145.00 Hour	164.00 Hour	<u>13.10%</u>
7 Captain	147.00 Hour	166.00 Hour	12.939
8 Lieutenant 9 Engineer	137.00 Hour 129.00 Hour	154.00 Hour 144.00 Hour	<u>12.419</u> 11.639
10 Firefighter	117,00 Hour	132.00 Hour	12.829
11 Fire Communications Supervisor	104.00 Hour	131.00 Hour	25.969
12 Sr. Fire Communications Dispatcher	95,00 Hour	113.00 Hour	18.95%
13 Fire Communications Dispatcher	83.00 Hour	95,00 Hour	14.469
14 Fire Engine Company (<u>4 Person)</u> 15 Fire Prevention Bureau Inspector, Civilian	515.00 Hour 130.00 Hour	587.00 Hour 98.00 Hour	<u>13.98%</u> -24.62%
16 Fire Protection Engineer	108.00 Hour	115,00 Hour	6.48%
17 Fire Suppression District Inspector	73.00 Hour	82.00 Hour	12.33%
18 Haz Mal Engine Company	546,00 Hour	825,00 Hour	<u>51.10</u> %
19 Sr. Haz Mat Inspector	123.00 Hour	111.00 Hour	<u>-9.76%</u>
20 Haz Mat II Inspector 21 Fire Investigator	123.00 Hour 127.00 Hour	<u>105.00</u> Hour 151.00 Hour	<u>-14,639</u> 18,909
22 Truck Company (4 Person)	518.00 Hour	562.00 Hour	8.49%
23 Truck Company (5 Person)	643.00 Hour	707.00 Hour	9.95%
23 Captain / Paramedic	152.00 Hour	152.00 Hour	
24 Lieulenant / Paramedio	141.00 Hour	141.00 Hour	
25 Engineer / Paramedic 26 Firefighter Paramedic – 4th year	133.00 Hour 122.00 Hour	<u>133.00</u> <u>Hour</u> 122.00 <u>Hour</u>	0.000
27 Firefighter / Paramedic - 3rd year	119,00 Hour	119.00 Hour	0.00%
28 Firefighter / Paramedic - 2nd year	116.00 Hour	116.00 Hour	
29 Firelighter / Paramedic 1st year	113,00 Hour	113.00 Hour	
30 Firefighter / Paramedic 12-18 months	108.00 Hour	408.00 Hour	
31 Firefighter / Paramedic 9-12 months 32 Firefighter / Paramedic 6 9 months	101.00 Hour 90.00 Hour	101.00 Hour 90.00 Hour	
33 Firefighter / Paramedic - 1-6 months	84.00 Hour	84.00 Hour	
34 Paramedie Engine Company	490.00 Hour	490,00 Hour	
23 Fire Engine	89.00 Hour	89.00 Hour	0.00%
24 Fire Truck 25 Management Assistant-Administrative Services Manager I	99.00 Hour 103.00 Hour	99.00 Hour	0,00%
25 Management Assistant Administrative Services Manager I 26 Administrative Analyst I	78.00 Hour	119,30 Hour 90.00 Hour	15,839 15,389
27 Administrative Assistant II	68,00 Hour	77.00 Hour	13.249
28 Administrative Assistant	•	67.00 Hour	<u>q.1.</u>
29 Fire Inspector Supervisor		117.00 Hour	
C. FIRE APPARATUS FEES FOR OPERATIONS RESPONSE	472.00 Uove	507 00 L1	04.45
1 Glass A Pumper Type I Apparatus (4 person) 2 Aerial Apparatus (4 person)	473.00 Hour 630:00 Hour	587.00 Hour 562.00 Hour	24.109 -10.79
3 Tanker Type VI Apparatus (2 person)	394.00 Hour	298.00 Hour	-10.79°
4 Attack Type III Truck (3 4 person)	394.00 Hour	587.00 Hour	48.98%
5 Heavy Rescue Truck (2 5 person)	525.00 Hour	707.00 Hour	34.679
6 Command Unit (1 2 person)	263.00 Hour	298.00 Hour	13.319



§ Effective July 1, 2019	CURRENT FEE (FY 2018-19)	PROPOSED FEE (FY 2019-20)	%
EE DESCRIPTION	FEE UNIT	FEE UNIT	CHANGE
8 Rehab Unil (1 person) Blke Medic (2 person)	79.00 Hour	290,00 Hour	
8 Staff Vehicle (1 person)	79.00 Hour		
9 Fire/Medic ATV (2 person)	158.00 Hour	290.00 Hour	<u>83,54%</u>
10 Rescue Boat (4 person)		587.00 Hour	
11 Aerial Apparatus (5 person) D. HAZ-MAT SUPPLIES FEES FOR OPERATIONS RESPONSE	And the second second	707.00 Hour	
1 Absorbent	15.00 Bag	15.00 Bag	0.00%
2 Drum Liners	8,00 Each	8,00 Each	0.00%
3 Lite-Dri	21.00 Per 50lb Bag	21.00 Per 50lb Bag	0.00%
4 Top-Sol	32.00 Bag	32.00 Bag	0.00%
5 Barricade Tape	21.00 Roll	21,00 Roll	0.00%
6 Poly Sheeting	52.00 Roll	52.00 Roll	0.00%
7 Plug & Patch Kit	32,00 Each	32,00 Each	0.00%
8 Disposable Coveralis	21.00 Each	21,00 Each	0.00%
9 Latex Gloves	5.00 Pair	5.00 Pair	0.00%
10 Disposable Goggles	11.00 Pair	11.00 Pair	0.00%
E. DAMAGED OR CONTAMINATED PROTECTIVE EQUIPMENT			
1 Helmet	368.00 Each	368,00 Each	0.00%
2 Nomex Hood	47.00 Each	47.00 Each	0.00%
3 Bunker Coat	1,166.00 Each	1,166.00 Each	0.00%
4 Bunker Pants	945.00 Each	945.00 Each	0.00%
5 FF Boots	210.00 Each	210.00 Each	0.00%
6 FF Gloves	48.00 Each	48.00 Each	0.00%
7 PASS Device SCBA Repair by Fire Equipment Technician F. SPECIALIZED FIRE PROTECTION SUPPLIES FEES FOR	210.00 Each	78,00 Hour	<u>-62.86%</u>
1 AFFF Foam	Actual Cost	Actual Cost	
2 Class A Foam	Actual Cost Actual Cost	Actual Cost Actual Cost	
3 Light Water	Actual Cost	Actual Cost	
4 Super-all	Actual Cost	Actual Cost	
5 Micro-blaze	Actual Cost	Actual Cost	
G. DAMAGED OR CONTAMINATED FIREFIGHTING EQUIPMENT		Alottaal Coot	
1 Hose 1.0" (each 50")	Actual Cost	Actual Cost	
2 Hose 1.75" (each 50')	Actual Cost	Actual Cost	
3 Hose 2.5" (each 50')	Actual Cost	Actual Cost	
4 Hose 3.0" (each 50')	Actual Cost	Actual Cost	
5 Hose 5.0" (each 100')	Actual Cost	Actual Cost	
8 Hose 1.0" Booster (each 50")	Actual Cost	Actual Cost	
7 SCBA Air Mask	Actual Cost	Actual Cost	
8 SCBA Air Mask Complete	Actual Cost	Actual Cost	
9 SCBA Spare Cylinders	Actual Cost	Actual Cost	
10 12' Roof Ladder 11 14' Roof Ladder	Actual Cost	Actual Cost	
12 24' Extension Ladder	Actual Cost Actual Cost	Actual Cost Actual Cost	
13 35' Extension Ladder	Actual Cost	Actual Cost Actual Cost	
14 A-frame Combo Ladder	Actual Cost	Actual Cost	
15 Thermal Imaging Camera	Actual Cost	Actual Cost	
16 Motorola Portable Radio	Actual Cost	Actual Cost	
17 Fog Nozzle 1.5-1.75"	Actual Cost	Actual Cost	
18 Fog Nozzie 1.0"	Actual Cost	Actual Cost	
19 Fog Nozzle 2.5"	Actual Cost	Actual Cost	
20 Fog Nozzie 2.5" Playpipe	Actual Cost	Actual Cost	
21 Fog Nozzle 2.5" Master	Actual Cost	Actual Cost	
22 Stacked Tips with Shaper	Actual Cost	Actual Cost	
23 Deluge Monitor without Pie and Tips	Actual Cost	Actual Cost	
24 Foam Aerator Tube	Actual Cost	Actual Cost	
25 8' Attic Folding Ladder	Actual Cost	Actual Cost	
26 10" Attlc Folding Ladder 27 Push Broom	Actual Cost	Actual Cost	
28 Shovels	Actual Cost Actual Cost	Actual Cost	
29 Large Scoops	Verrial Cost	Actual Cost	
H. RESCUE EQUIPMENT USE FEE FOR OPERATIONS			
1 Spreaders	289.00 Hour	289,00 Hour	0.00%
2 Culters	289.00 Hour	289.00 Hour	0.00%
3 Ram	289.00 Hour	289.00 Hour	0.00%
4 Porta Power	89.00 Hour	89.00 Hour	0.00%
5 Ajax Cutting Tool	26,00 Hour	26.00 Hour	0.00%
6 Acetylene Cutting Kit	194.00 Hour	194.00 Hour	0.00%_
7 Milwaukee Saws-all	68.00 Hour	68.00 Hour	0.00%
8 Air Impact Tools	89.00 Hour	89.00 Hour	0.00%
9 Air Bags	315.00 Hour	315.00 Hour	0.00%
10 Tripod	237.00 Hour	237.00 Hour	0.00%
11 Stabilization Jack	237.00 Hour	237,00 Hour	0.00%



Effective July 1, 2019	CURRENT FEE (FY 2018-19)	PROPOSED FEE (FY 2019-20)	. %
FEE DESCRIPTION	FEE UNIT	FEE UNIT	CHANGE
I. FIRE EQUIPMENT USE FEE FOR OPERATIONS RESPONSE			
1 Camera with Pictures (each set)	37.00 Each	Actual Cost	
2 Cellular Phone w/ Long Distance Charge (each call)	26.00 Each	Actual Cost	
3 Command Light	263.00 Each	Actual Cost	
4 Tripod Light	26.00 Each	Actual Cost	
5 Hand Lights	16.00 Each	Actual Cost	
6 Water Extinguisher	16.00 Each	Actual Cost	
7 ABC Extinguisher	42.00 Each	Actual Cost	
8 CO2 Extinguisher	42.00 Each	Actual Cost	
9 Purple K Extinguisher	79.00 Each	Actual Cost	
10 Chain Saw	53.00 Each		
11 Rescue (K-12) or Partner Saw		Actual Cost	
12 Generator	42.00 Each	Actual Cost	
	47.00 Each	Actual Cost	
13 PPV Fans	63.00 Each	Actual Cost	
14 Halligan Tool	21.00 Each	Actual Cost	
15 Bolt Cutters	21.00 Each	Actual Cost	
16 Salvage Covers	32.00 Each	Actual Cost	
17 Hall Runner	21.00 Each	Actual Cost	
18 Rolls of Plastic	58.00 Each	Actual Cost	
19 Gas Plug/Gasoline Plug Kit	47.00 Each	Actual Cost	
20 Explosive Meter	189.00 Each	Actual Cost	
21 SCBA	95.00 Each	Actual Cost	
22 Refill SCBA Bottle	11.00 Each	Actual Cost	
23 Barricade/Scene Tape	21.00 Each	Actual Cost	
24 Tank, Portable/Fold-a-tank	158.00 Each	Actual Cost	
25 Flappers/Fire Brooms	18.00 Each	Actual Cost	
26 K-lool	21.00 Each	Actual Cost	
27 Stokes Basket w/ Bridle	89.00 Each	Actual Cost	
28 Windshield Tool	11.00 Each	Actual Cost	
29 Kendrix Extrication Device	100.00 Each	Actual Cost	
30 Thermal Imaging Camera	105.00 Each	Actual Cost	
31 Axes	21.00 Each	Actual Cost	
32 Pike Poles	21.00 Each	Actual Cost	
33 Pry Bars	21.00 Each	Actual Cost	
34 Shovels	18.00 Each	Actual Cost	
35 Scoops	18.00 Each	Actual Cost	
36 Brooms	13.00 Each	Actual Cost	
J MOTOR VEHICLE ACCIDENTS		-	
1 Level 1	450,00 Incident	450.00 Incident	0.00%
includes scene safety & investigation (including traffic control,			
2 Level 2	470.00 Incident	470,00 incident	0.00%
includes level 1 services as well as clean-up and material		Traige Majagin	0.0070
3 Level 3	720,00 Incident	720.00 Incident	0.00%
Include Scene Safety & Investigation, Fire Suppression,	, 20100 Moldon	720.00 moldon	0.0070
4 Level 4	1,220.00 Incident	1,220,00 Incident	0.00%
includes level 1 & 2 services as well as Extrication (heavy	1,220.00 moldent	1,220.00 incluent	0,00%
K. HAZARDOUS MATERIAL			
	450 00 1111		
1 Level 1	450.00 Incident	450.00 Incident	0.00%
Basic Response - billing will include engine response, first			_
2 Level 2	1,514.00 Incident	1,514.00 Incident	0.00%
Intermediate response - billing will include engine response,			
3 Level 3	2,780.00 Plus Disposol Fee	2,780.00 Plus Disposol Fee	0.00%
Advance Response - billing will include engine response, first	450.00 Incident	450.00 Incident	0.00%
L. STRUCTURE FIRES			
1 Structure Fire Team			

Office of the City Attorney

FY 2019-20 MASTER FEE SCHEDULE

EXHIBIT A: A-8
Office of the City Attorney



CITY ATTORNEY

	Effective July 1, 2019	CURRENT FEE (FY 2018-19)	PROPOSED FEE (FY 2019-20)	%	Justification for Fee Change
FEE DESCRIPTI	ON	FEE UNIT	FEE UNIT	CHANGE	
A. CITY ATT	ORNEY'S HOURLY RATES			·	
1. Depu	ty City Attorney I	220.32 Hour	222.52 Hour		Change due to 1% COLA approved for Local 21
2 Depu	y City Attorney II	297.55 Hour	300.53 Hour		Change due to 1% COLA approved for Local 21
3 Дери	ty City Attorney III	328.21 Hour	331.49 Hour		Change due to 1% COLA approved for Local 21
4 Depu	ty City Attorney IV	361.15 Hour	364.76 Hour		Change due to 1% COLA approved for Local 21
5 [.] Depu	ty City Attorney V	397.49 Hour	401.46 Hour		Change due to 1% COLA approved for Local 21
6 Parak	egal	172.62 Hour	174.35 Hour		Change due to 1% COLA approved for Local 21
7 Claim	Investigator III	224.87 Hour	227.12 Hour		Change due to 1% COLA approved for Local 21
8 Speci	al Counsel	417.96 Hour	422.14 Hour		Change due to 1% COLA approved for Local 21
9 Neight	corhood Law Corps Attorney	102.21 Hour	103.23 Hour		Change due to 1% COLA approved for Local 21
			•	[

Oakland Public Library

FY 2019-20 MASTER FEE SCHEDULE

EXHIBIT A: A-9
Oakland Public Library



OAKLAND PUBLIC LIBRARY

Effective July 1, 2019	CURRENT FEE (FY 2018-19)	PROPOSED FEE (FY 2019-2020)	%	Justification for Fee Change
FEE DESCRIPTION	FEE UNIT	FEE UNIT	CHANGE	3
A: FEE FOR THE REPLACEMENT OF AN OAKLAND PUBLIC- LIBRARY CARD	2.00 Card			Charge is obsolete
B. SERVICE-FEE FOR THE REPLACEMENT OF AN OAKLAND PUBLIC LIBRARY BOOK, EQUIPMENT, TOOLS OR OTHER MATERIAL THAT IS LOST OR DAMAGED BEYOND USE	Actual Cost	Actual Cost		Text only edit.
1 Main Library, Branch Libraries & AAMLO Conference Rooms				<u> </u>
a. Group III	30.00 Hour	30.00 Hour	0.00%	
b. Group II	15.00 Hour	15.00 Hour	0.00%	
c. Group I	No Fee	No Fee	0.0070	
2 AAMLO Museum Gallery	110 1 00			
a. Staffing Fee (2-Hour-Minimum)	55.00 Hour	55.00 Hour	0.00%	Text only edit.
b. Set-Up Fee (Mandatory, Non-refundable)	200.00 Use	200.00 Use	0.00%	
c. Custodial Fee (2-Hour Minimum)	45.00 Hour	45.00 Hour		Text only edit.
d. Security Fee (2 Hour Minimum)	18.00 Hour	18.00 Hour		Text only edit.
e. Damage Deposit (Refundeable)	1,500.00 Deposit	1,500.00 Deposit	0.00%	Total Gray Gold
f. Gallery Rental Fee	1,100,00 Event	1,100.00 Event	0.00%	
i. Gallery Rental Fee	1,100.00 Event	1,100.00 Event	0.0076	
D. OVERDUE FEES				Overdue fines are referred to here as "fees" for clarity to the public.
1 Adult Material				
a. For-Printed Materials and Music CDs	0.25 Item / Day			To eliminate a barrier to
b. For Audio Books	1.00 Item / Day			service.
e. For Visual Media (DVD, BD, VHS, etc.) 2 Juvenile and Young Adult (YA) Material	1.00 Item / Day			
a. For Printed Materials and Music CDs	No Fee Item / Day			To eliminate a barrier to
b. For Audio Books	No Fee Item / Day			service.
c. For Visual Media (DVD, BD, VHS, etc.)	1.00 Item / Day			, ,
3 Tools				4.4
a. For Tools with a value under \$20	1.00 Item / Day			To reduce a barrier to service
b. For Tools with a value up to between \$20 and \$50	2.00 Item / Day	1.00 Item / Day	-50.00%	(Line b: no reduction for tools
c. For Tools with a value between \$50-\$51 and \$200	5.00 Item / Day	2.00 Item / Day	-60.00%	with a value under \$20; 50%
d. For Tools with a value between over \$200 and \$400	10.00 Item / Day	5.00 Item / Day	E0 000/	reduction for tools with a value between \$20-\$50)
e. For Tools with a value over \$400	20.00 Item / Day		00.0,010	between \$20-\$50)
E. SCAN OF PHOTOGRAPHS AND DOCUMENTS TO CD	Actual Cost	Actual Cost		Text only edit.
F. PUBLIC ACCESS MICROFORM COPYING FEE	0.15 Page	0.15 Page	0.00%	
G. FEE FOR PRINTING FROM A PUBLIC ACCESS COMPUTER			1	
1 Black and White	0.15 Page	0.15 Page	0.00%	
2 Color	0.13 Page	0.50 Page	0.00%	
		_	0.0076	
H. PHOTO REPRINT FEE	Actual Cost	Actual Cost		



OAKLAND PUBLIC LIBRARY

Effective July 1, 2019	CURRENT FEE (FY 2018-19)	PROPOSED FEE (FY 2019-2020)	%	Justification for Fee Change
FEE DESCRIPTION	FEE UNIT	FEE UNIT	CHANGE	
I. ANNUAL CHARGE FOR LIBRARY CARD FOR RESIDENT IN A "NON-QUALIFYING JURISDICTION"	100.00 Year	100.00 Year		Text only edit, change "O" to a "Q"
J. COLLECTION AGENCY FEE FOR RECOVERY OF DELINQUENT MATERIALS	Actual Cost			Charge is obsolete
K. BOOK COVER REPLACEMENT FEE	0.50 Book Cover			Charge is obsolete
L. BARCODE REPLACEMENT FEE	0.50 Bar Code			Charge is obsolete
M. INTERLIBRARY LOAN PROCESSING-FEE	2.00 Request			Charge is obsolete
N. COPY/MAILING FEE	2.00 Request			Charge is obsolete
O. OVERDUE FINE ON LAPTOP COMPUTER CHECKOUT	5.00 Per Hour	5.00 Per Hour	0.00%	
P. SERVICE-FEE FOR REPLACEMENT OF A LOST OR DAMAGED LINK + BORROWED ITEM	115.00 Per Item	115.00 Per Item	0.00%	Text only edit.
Q. OVERDUE FINE FOR LINK + MATERIAL	1.00 Per-Day / Item			To eliminate a barrier to service.

Human Services Department

FY 2019-20 MASTER FEE SCHEDULE

EXHIBIT A: A-10 Human Services Department



HUMAN SERVICES

	Effective July 1, 2019		CURRENT FEE (FY 2018-19)	PROPOSED FEE (FY 2019-20)	%
FEE DESCRIPTION	ON		FEE UNIT	FEE UNIT	CHANGE
A. MULTIPL	JRPOSE SENIOR CENTERS				
15 Rent	al Fee Set-Up and Take-Down				0.00%
a. E	East Oakland Senior Center - Rental Re	evenue	150.00 Event	200,00 Event	33.33%
b. V	Nest Oakland Senior Center - Rental F	Revenue	150.00 Event	200.00 Event	33.33%
c. E	Downtown Oakland Senior Center - Rei	ntal Revenue	450.00 Event	200,00 Event	33.33%
d. 1	North Oakland Senior Center - Rental F	Revenue	450.00 Event	200.00 Event	33.33%
STICKER	OWN OAKLAND SENIOR CENTER PAR R FEE. MEMBERS OF THE SENIOR (E TO PURCHASE A STICKER.				
ELIGIBLE TO FORDHASE A STICKER.			3.00 Per Vehicle/ Yr	8.00 Per Vehicle/ Y	<u>166.67%</u>
D. Case Ma	nagement Voluntary and Manditory	Fees			
1 F	Fee for Services, Non-Med-ICal Eligible	Clients		350.00 Month	New
2 P	Fee for Services, Healthcare Institution	s		500,00 Month	New

Contract & Compliance Department

FY 2019-20 MASTER FEE SCHEDULE



CITY ADMINISTRATOR

Effective July 1, 2019

PROPOSED FEE (FY 2019-20)

23.00 Annual

<u>New</u>

		The second secon
CONT	RACT COMPLIANCE AND EMPLOY	MENT SERVICES
(SOC	INI FOLITY)	

E. MINIMUM WAGE & LABOR STANDARDS ENFORCEMENT FEE

FEE DESCRIPTION	FEE UNIT	FEE UNIT	CHANGE
CONTRACT COMPLIANCE AND EMPLOYMENT SERVICES (SOCIAL EQUITY)			
A. LCP TRACKER USAGE FEE			
1 LCP TRACKER USAGE FEE (for contracts <= \$5 million)	160.00 Month	160.00 Month	0.00%
2 LCP TRACKER USAGE FEE (for contracts >= \$5 million)	320.00 Month	320.00 Month	0.00%
B. ISupplier REGISTRATION FEE	25.00 Each	25.00 Each	
B. STAFF FEE FOR NON COMPLIANCE INVESTIGATIONS & LOCAL EMPLOYMENT PROGRAM (LEP) SHORTFALL CLOSEOUTS			
1 LEP Non Compliance Investigations & Closeouts	50% of shortfall penalties	50% of shortfall penalties	0.00%
C. LEP-NON-COMPLIANCE PENALTY ASSESSMENT		450%-of-deficient hours	4
1 LEP-Non-Compliance Investigations & Closeoute			
D. STAFF FEE FOR THE LCP TRACKER USAGE FEE PAYMENT PROCESSING			
1 LCP Tracker usage fee payment monthly processing		\$35.00 per transaction	New

CURRENT FEE

(FY 2018-19)

N/A

Oakland Animal Services Department

FY 2019-20 MASTER FEE SCHEDULE



Effective July 1, 2019

H. TRANSFER FEE FOR OWNERSHIP CHANGE

CURRENT FEE (FY 2018-19)

10.00 Animal

PROPOSED FEE (FY 2019-2020)

25.00 Animal

150.00%

		(FY 2018-19)	(FY 2019-2020)	%
FEE DESCRIPTION		FEE UNIT	FEE UNIT	CHANGE
ANIMAL SHELTER				
A. DOG LICENSE (UNALTERED) A MUNICIPAL CODE SECTION 3-8				
1 1 Year		100.00 Dog	100.00 Dog	0.00%
2 2 Years		150.00 Dog	175.00 Dog	16.67%
3 3 Years		175.00 Dog	225.00 Dog	28.57%
B. DOG LICENSE FOR DOG BELO AS REQUIRED BY OAKLAND MI 9.02-6.04.030				
1 1 Year		50.00	75.00 <u>Dog</u>	50,00%
2 2 Years		77.25	131.25 Dog	75.00%
3 3 Years		87.50	168,75 Dog	92.86%
C. DOG LICENSE FOR A SPAYED ALLOWED BY OAKLAND MUNIC SECTION 3-9-02 6,04.030	- · · · · · - ·			
1 1 Year		10.00 Dog	15.00 Dog	50.00%
2 2 Years		15.00 Dog	28.00 Dog	86,67%
3 3 Years		25,00 Dog	40.00 Dog	<u>60,00%</u>
D. DOG LICENSE FOR SPAYED OF BELONGING TO SENIOR CITIZE OAKLAND MUNICIPAL CODE SE	EN AS ALLOWED BY			
1 1 Year		5.00 Dog	11.25 Dog	125.00%
2 2 Years		7.50 Dog	21,00 Dog	180.00%
3 3 Years		12.50 Dog	30.00 Dog	<u>140.00%</u>
E. DUPLICATE METAL TAG AS AL MUNICIPAL CODE SECTION 3-6		8.00 Each	8.00 Each	0.00%
F. DUPLICATE METAL TAG FOR D	OG BELONGING TO SENIOR	2,00 Each	2.00 Each	0.00%
G. PENALTY FEE FOR FAILURE T WITHIN 60 DAYS OF EXPIRED 1 OAKLAND MUNICIPAL CODE SECTION 3-9.02 6.04.030		15.00 (Maximum Dog / Month of 50.00)	15.00 (Maximum Dog / Month of 50.00)	0.00%

NOTICE OF PUBLIC HEARING

NOTICE IS HEREBY GIVEN that on May 7, 2019, a public hearing will be held with respect to the proposed amendment to Ordinance Number 13497 C.M.S., the Fiscal Year 2018-19 Master Fee Schedule, to modify the fees charged by various City Offices, Departments, Bureaus, and Agencies. Upon final adoption of the Ordinance, the amended fees will remain in effect until amended or repealed by ordinance.

The hearing will commence at 6:30 p.m. or as soon thereafter as the matter can be heard, and will be held in the City Council Chambers located on the Third Floor of City Hall, One Frank H. Ogawa Plaza, Oakland, California 94612. Interested persons wishing to express their views on the proposed amendment may attend the public hearing or, prior to the time of the hearing, submit written comments. Written comments should be addressed to the City Clerk's Office, Second Floor of City Hall, One Frank H. Ogawa Plaza, Oakland California 94612.

Dated: April 9, 2019.