

FILE® OPPICE OF THE ONLY CHEEL BAKLAHD

2018 JUL -3 AM 10: 06

AGENDA REPORT

TO: Sabrina B. Landreth

FROM: Mark Sawicki

City Administrator

Director, EWD

SUBJECT:

Property BID Annual Reports And Assessment Payment Approval

DATE:

June 8, 2018

City Administrator Approval

Date:

RECOMMENDATION

Staff Recommends That City Council Adopt The Following Pieces Of Legislation:

- 1) A Resolution (A) Approving The Fiscal Year 2017-18 Annual Reports Of The Fruitvale Property Business Improvement District Of 2011, The Lakeshore/Lake Park Business Improvement Management District Of 2012, The Jack London Improvement District, The Temescal/ Telegraph Business Improvement District 2015, And The Laurel Business Improvement District 2016 Advisory Boards; (B) Confirming The Continuing Annual Assessment For Each District And For The Koreatown/Northgate Community Benefit District 2017 For Fiscal Year 2018-19; And (C) Authorizing Payment Of The City's Cumulative Fiscal Year 2018-19 Fair Share Assessment In An Approximate Amount Of \$26,453.74 For City-Owned Properties In The Fruitvale District, The Jack London District, The Temescal District, And The Koreatown District 2017; AND
- 2) The Oakland Redevelopment Successor Agency (ORSA) Governing Body Adopt a Resolution Authorizing Payment Of ORSA's Cumulative Fiscal Year 2018-19 Fair Share Assessment In An Approximate Amount Of \$707.98 For One Oakland Redevelopment Successor Agency-Owned Property In The Koreatown/Northgate Community Benefit District 2017.

EXECUTIVE SUMMARY

Pursuant to local enabling legislation (Ordinance No. 12190 C.M.S., 1999), City Councilappointed advisory boards for each property-based Business Improvement District (BID), also known as Community Benefit Districts (CBDs), must submit annual reports to the City for review and approval. The reports include any proposed changes to the boundaries of the district, a description of improvements and activities to be provided in the upcoming fiscal year (FY), an estimate of the cost of providing the improvements and activities, the method and basis of levying the assessment, the amount of any surplus or deficit revenues to be carried over from a

Sabrina B. Landreth, City Administrator
Subject: Property BID Annual Reports And Assessment Payment Approval

Date: June 8, 2018

previous FY, and any contribution to be made from sources other than the levied assessment. Adoption of the proposed resolution would approve the FY 2017-18 annual reports for the Fruitvale BID, the Lakeshore BID, the Jack London Improvement District, the Temescal BID, and the Laurel BID; confirm the continuing annual assessment for each district and for the Koreatown/Northgate CBD 2017 for FY 2018-19; and authorize payment of a cumulative fair share assessment of approximately \$25,440.90 on City property located within the above districts. Adoption of the proposed ORSA resolution would authorize payment of a cumulative fair share assessment of approximately \$707.98 on ORSA property located in the Koreatown CBD.

In FY 2018-19 the above special assessment districts will collectively generate an estimated \$2,771,254 of special assessment revenues (\$394,690 from the Fruitvale BID; \$164,114 from the Lakeshore BID; \$908,115 from the Jack London Improvement District; \$540,851 from the Temescal BID 2015; \$198,095 from the Laurel BID; and \$565,388 from the Koreatown CBD).

Funds generated will be used to pay for special benefit services outlined in each district's approved Management Plan (on file with the Office of the City Clerk) and annual report (contained in *Exhibit A* to the proposed resolution). Services include, but are not limited to, private security, sidewalk cleaning, public right of way beautification, as well as marketing and promotions, including sponsorship of seasonal special events.

The FY 2017-18 annual reports indicate no changes to the boundaries of any of the districts or to the original method and basis of levying the assessments; however, the Fruitvale BID, Lakeshore BID, Jack London Improvement District, and Laurel BID advisory boards are requesting an allowable five percent increase to the assessments for FY 2018-19. And, the Temescal BID advisory board is requesting an allowable three percent increase to FY 2018-19 assessments.

BACKGROUND / LEGISLATIVE HISTORY

In 1999, the City Council approved the City of Oakland Business Improvement Management District Ordinance (Ordinance No. 12190, C.M.S.) which allows for the formation of property-based assessment districts to undertake a range of services within the assessment area, independent from government, to further the economic viability of affected commercial neighborhoods.

That same year the City Council also authorized initiation of the Neighborhood Business Improvement District (NBID) Program (Resolution No. 75323 C.M.S.) to assist neighborhood representatives in their attempts to form business and property-based assessment districts.

Pursuant to the above legislative actions the special assessment districts were formed as follows:

Item: _____ CED Committee July 17, 2018

Page 2

- The Fruitvale BID on July 19, 2011, pursuant to Resolution No. 83500 C.M.S.
- The Lakeshore BID on July 17, 2012, pursuant to Resolution No.84004 C.M.S.
- The Jack London BID, July 16, 2013, pursuant to Resolution No. 84534 C.M.S.
- The Temescal BID, July 29, 2014, pursuant to Resolution No. 85148 C.M.S.
- The Laurel BID, July 7, 2015, pursuant to Resolution No. 85682 C.M.S.
- The Koreatown CBD, July 18, 2017. Pursuant to Resolution No. 86864 C.M.S.

Each district was formed for a 10-year term.

ANALYSIS AND POLICY ALTERNATIVES

Adoption of the proposed resolutions will enable the above special assessment districts to continue providing special benefit services such as enhanced cleaning, district beautification, private security, and marketing and promotional activities. These services are intended to improve the conditions and image of the affected business corridors and to stimulate ongoing economic revitalization within the surrounding commercial neighborhood.

City Council may approve the BID annual reports (*Exhibit A* to the proposed Resolution) as filed by district Advisory Boards or may modify any particular in the reports and approve them as modified. Any modifications shall be made pursuant to Section 4.48.10 of the Oakland BIMD Ordinance, except that any proposed increase in the amount of the levy above levels previously noticed and approved must be approved as provided in Sections 4.4870 through 4.48.140.

If Council chooses to postpone approval of the BID FY 17-18 annual reports, then requested increases to FY 18-19 assessments will not be possible. This is because assessment rolls revised to include increases to the FY 18-19 assessments must be submitted to the County no later than August 2018 to be included in the FY 18-19 property tax bills.

FISCAL IMPACT

Since BIDs are self-initiated, self-funded, and self-administered entities, there are no anticipated fiscal impacts for the City associated with continuance of the above-referenced BIDs other than payment of fair share assessments on City and ORSA property located within the districts (\$25,440.90 and \$707.98, respectively). Details of those payments appear below.

Given the approximate \$2,744,092 of private funds that will be leveraged, the above City and ORSA payments may be considered a reasonable and productive expenditure of public funds.

Pursuant to State Proposition 218, the City and ORSA must pay their fair share of assessments on City and ORSA owned property within the above-referenced special assessment districts. This is because public as well as private properties are considered to derive special benefits from the activities of the districts.

Affected City and ORSA properties are listed in Table 1 below:

Item:		
CED	Com	mittee
Ju	ly 17	, 2018

Date: June 8, 2018

Table 1: List of City and ORSA properties subject to FY 2018-19 BID Assessment Levies

District	strict APN Legal Site Description		Site Description	Annual Assessment	Fund Source No. *
Fruitvale	25-722-26	City	Josie de la Cruz Park	\$8,112.29	1
Fruitvale	33-2130-35-2	City	3510 International Blvd.	\$785.22	1
Fruitvale	33-2135-26-2	City	Foothill Blvd	\$4,786.37	1
Fruitvale	32-2084-51	City	3600 Foothill Blvd	\$1,033.19	1
Fruitvale	32-2115-37-1	City	3566 Foothill Blvd	\$636.05	1
Fruitvale	25-719-7-1	City	3050 International Blvd	\$3,161.97	1
Fruitvale	32-2084-50	City	3614 Foothill Blvd	\$486.00	2
Fruitvale	32-2115-38-1	City	3550 Foothill Blvd	\$1,156.48	2
Koreatown	8-648-16-3	City	2100 Telegraph	\$3,814.12	1
Koreatown	9-684-5-1		404 26th Street	\$ 663.81	1
Temescal	14-1219-3	City	5205 Telegraph Ave (Temescal Library)	\$1,818.24	1
			CITY TOTAL	\$26,453.74	
Koreatown	8-649-10	ORSA	2016 Telegraph Ave	\$ 707.98	3
			ORSA TOTAL	\$ 707.98	
			GRAND TOTAL	\$27,161.72	

^{*}See below table for corresponding Fund Source Numbers.

Funds to pay FY 2018-19 assessments on City and ORSA properties include a combination of the following funding sources in the approximate amounts shown in *Table 2* below:

Table 2: List of Funding Sources for Payment of FY 2018-19 BID Assessments on City and ORSA Properties:

Fund Source No.	Coding Block	Amount
1	General Purpose Fund (1010)/Citywide Activities Organization (90591)/Taxes and Assessments (53511)/Business Improvement District Project (1000147)/IP50	\$24,811.26
2	Central City East Taxable Bond Fund (5643)/Central City East Redevelopment Organization (85246)/Taxes and Assessments (53511)/Administrative Project (1000019)/SC18	\$1,642.48
3	Central District Projects Fund (5610)/Central District Redevelopment Organization (85245)/ Taxes and Assessments (53511)/ Downtown Capital Project (1000169)/SC13	\$ 707.98

Other than the above assessments, there is no further direct fiscal impact anticipated with adoption of the proposed resolutions. Operations in the related business improvement districts are self-funded by the special assessments generated by the districts themselves.

Item: _____ CED Committee July 17, 2018 Date: June 8, 2018

Page 5

Regarding collection of the assessments, the City Treasury Division will directly bill tax exempt entities, not on the County Assessor's property tax roll. For taxable entities, the County of Alameda will add the assessment as a line item to the annual property tax bill of each affected property owner and remit the amount collected to the City, less the County's collection fee of approximately 1.7 percent of total assessments billed. The City, in turn, will disburse the funds to the district, less a one percent City cost recovery administrative fee. Collectively, the one percent administrative fee is estimated to total approximately \$27,467 in FY 2018-19 and will be deposited into the General Purpose Fund (1010) primarily to offset the cost of staffing support from the City's Finance Management Bureau and the Economic and Workforce Development Department. This arrangement is pursuant to written agreements between the City and each applicable district's designated non-profit management corporation.

Until disbursed, the BID assessments will be held in special trust funds (one for each district) established by the City's Finance Management Bureau. The trust fund number is: Miscellaneous Trusts Fund (7999)/Treasury Operations Unit Organization (08721)/Pass Thru Assessments Account (24224)/Administrative Project (1000007).

PUBLIC OUTREACH / INTEREST

For the City Council to adopt the proposed resolutions, enabling legislation does not require City staff to conduct public outreach other than the required posting on the City's website. District stakeholders, however, did perform outreach necessary to secure advisory board consensus sufficient to generate the proposed annual reports and proposed FY 2018-19 district budgets (contained in *Exhibit A* to the proposed City resolution).

COORDINATION

The City Controller's Bureau of the Finance Management Department and the Office of the City Attorney were consulted in the preparation of this report and/or its attachments and exhibits.

SUSTAINABLE OPPORTUNITIES

Economic: BID assessments will fund activities which are intended to support the eventual increase of property, sales, and business tax revenues, as well as, increased job opportunities, and on-going economic development of affected commercial districts.

Environmental: Receipt of ongoing special assessment revenue streams will enable applicable districts to continue efforts to strengthen and beautify the physical image of the affected commercial neighborhoods by providing special benefit services such as litter pickup, sidewalk steam cleaning, landscaping, public art, directional signage, and pubic safety capital improvements.

Social Equity: The above special assessment districts will incorporate members of the affected commercial neighborhood into a productive and proactive entity representing the interests of

> Item: CED Committee July 17, 2018

that community. Stakeholders themselves will administer revenues generated by the district which supports community self-empowerment.

ACTION REQUESTED OF THE CITY COUNCIL

Staff Recommends That City Council Adopt The Following Pieces Of Legislation:

- 1) A Resolution (A) Approving The Fiscal Year 2017-18 Annual Reports Of The Fruitvale Property Business Improvement District Of 2011, The Lakeshore/Lake Park Business Improvement Management District Of 2012, The Jack London Improvement District, The Temescal/ Telegraph Business Improvement District 2015, And The Laurel Business Improvement District 2016 Advisory Boards; (B) Confirming The Continuing Annual Assessment For Each District And For The Koreatown/Northgate Community Benefit District 2017 For Fiscal Year 2018-19; And (C) Authorizing Payment Of The City's Cumulative Fiscal Year 2018-19 Fair Share Assessment In An Approximate Amount Of \$26,453.74 For City-Owned Properties In The Fruitvale District, The Jack London District, The Temescal District, And The Koreatown District 2017; AND
- 2) The Oakland Redevelopment Successor Agency (ORSA) Governing Body Adopt a Resolution Authorizing Payment Of ORSA's Cumulative Fiscal Year 2018-19 Fair Share Assessment In An Approximate Amount Of \$707.98 For One Oakland Redevelopment Successor Agency-Owned Property In The Koreatown/Northgate Community Benefit District 2017.

For questions regarding this report, please contact Maria Rocha, BID Program Manager, at 510-238-6176.

Respectfully submitted,

MARK SAWICKI

Director, Economic and Workforce Development

a Hamp

Prepared by:

Maria Rocha, BID Program Manager

Item: ______ CED Committee July 17, 2018 FILED STREET FOR STEEL STATES

2010 JUL -3 AM 10: 06

OAKLAND CITY COUNCIL

Approved as 16

form and legality

R	ES	OL	UT	ION	l	No).	C.	M	. S	3	
K	ES	OL	UT	IOI	ı	NO).	C.	. W	٠,		5

RESOLUTION (A) APPROVING THE FISCAL YEAR 2017-2018 ANNUAL REPORTS OF THE FRUITVALE PROPERTY BUSINESS IMPROVEMENT DISTRICT OF 2011, THE LAKESHORE/LAKE PARK BUSINESS IMPROVEMENT MANAGEMENT DISTRICT OF 2012, THE JACK LONDON IMPROVEMENT DISTRICT, THE TEMESCAL/TELEGRAPH BUSINESS IMPROVEMENT DISTRICT 2015, AND THE LAUREL BUSINESS IMPROVEMENT DISTRICT 2016 ADVISORY BOARDS; (B) CONFIRMING THE CONTINUING ANNUAL ASSESSMENT FOR EACH SAID DISTRICT AND FOR THE KOREATOWN/NORTHGATE COMMUNITY BENEFIT DISTRICT 2017 FOR FISCAL YEAR 2018-2019; AND (C) AUTHORIZING PAYMENT OF THE CITY'S CUMULATIVE FISCAL YEAR 2018-2019 FAIR SHARE ASSESSMENT IN AN APPROXIMATE AMOUNT OF \$26,453.74 FOR CITY-OWNED PROPERTIES IN THE FRUITVALE DISTRICT, THE JACK LONDON DISTRICT, THE TEMESCAL DISTRICT AND THE KOREATOWN DISTRICT

WHEREAS, the City of Oakland Business Improvement Management District (BIMD) Ordinance allows for the formation of business improvement management districts (Chapter 4.48, Ordinance 12190. 1999); and

WHEREAS, affected property owners petitioned to form the Fruitvale Property Business Improvement District of 2011 ("Fruitvale BID"), the Lakeshore/Lake Park Business Improvement Management District of 2012 ("Lakeshore BID"), the Jack London Improvement District ("Jack London BID"), the Temescal/Telegraph Business Improvement District 2015 ("Temescal BID"), the Laurel Business Improvement District 2015 ("Laurel BID"), and the Koreatown/Northgate Community Benefit District 2017 ("Koreatown CBD") (together, the "Districts") under said legislation to undertake the Management Plans for the Districts ("Plans") which are on file with the City Clerk; and

WHEREAS, the Plans provide for enhanced services such as new security, crime prevention, beautification, parking resolution, sidewalk sweeping, economic development, lighting, and marketing activities with the intent of creating a positive atmosphere in the District areas (as more specifically identified in their respective Plans); and

WHEREAS, the Plans were prepared in accord with the provisions of the law overseeing the formation of the Districts as referenced above, and have been filed with the City; and

WHEREAS, pursuant to the requirements of the law the Districts were established as follows:

- o the Fruitvale BID on July 19, 2011 pursuant to Resolution No. 83500 C.M.S.;
- o the Lakeshore BID on July 17, 2012 pursuant to Resolution No. 84004 C.M.S.;
- o the Jack London BID on July 16, 2013, pursuant to Resolution No. 84534 C.M.S.;
- o the Temescal BID on July 29, 2014, pursuant to Resolution No. 85148 C.M.S;
- o the Laurel BID, July 7, 2015, pursuant to Resolution No. 85682 C.M.S.;
- o the Koreatown CBD, July 18, 2017, pursuant to Resolution No. 86864 C.M.S.; and

WHEREAS, the FY 2017-2018 Annual Reports (attached in *Exhibit A*) have been prepared by the District Advisory Boards and filed with the City Clerk; and

WHEREAS, the FY 2017-2018 Annual Report for the Fruitvale BID includes a determination and recommendation by the District Advisory Board for a 5% increase in the amount of the annual assessment beginning in fiscal year 2018-2019 for the Fruitvale BID, which is within the maximum annual assessment increase set forth in the approved plan; and

WHEREAS, the FY 2017-2018 Annual Report for the Lakeshore BID includes a determination and recommendation by the District Advisory Board for a 5% increase in the amount of the annual assessment beginning in fiscal year 2018-2019 for the Lakeshore BID, which is within the maximum annual assessment increase set forth in the approved plan; and

WHEREAS, the FY 2017-2018 Annual Report for the Jack London Improvement District includes a determination and recommendation by the District Advisory Board for a 5% increase in the amount of the annual assessment beginning in fiscal year 2018-2019 for the Jack London Improvement District, which is within the maximum annual assessment increase set forth in the approved plan; and

WHEREAS, the FY 2017-2018 Annual Report for the Temescal BID includes a determination and recommendation by the District Advisory Board for a 3% increase in the amount of the annual assessment beginning in fiscal year 2018-2019 for the Temescal BID, which is within the maximum annual assessment increase set forth in the approved plan; and

WHEREAS, the FY 2017-2018 Annual Report for the Laurel BID includes a determination and recommendation by the District Advisory Board for a 5% increase in the amount of the annual assessment beginning in fiscal year 2018-2019 for the Laurel BID, which is within the maximum annual assessment increase set forth in the approved plan; and

WHEREAS, the City Council desires to approve and confirm the FY 2017-2018 Annual Reports, and the continuing annual assessments for the Districts for fiscal year 2018-2019; and

WHEREAS, the City owes a cumulative fiscal year 2018-2019 fair share assessment of \$26,453.74 for the following City-owned properties:

Table 1: List of City and ORSA properties subject to FY 2018-2019 BID Assessment Levies

District	APN	Site Description	Annual
			Assessment
Fruitvale	25-722-26	Josie de la Cruz Park	\$8,112.29
Fruitvale	33-2130-35-2	3510 International Blvd.	\$785.22
Fruitvale	33-2135-26-2	Foothill Blvd	\$4,786.37
Fruitvale	32-2084-51	3600 Foothill Blvd	\$1,033.19
Fruitvale	32-2115-37-1	3566 Foothill Blvd	\$636.05
Fruitvale	25-719-7-1	3050 International Blvd	\$3,161.97
Fruitvale	32-2084-50	3614 Foothill Blvd	\$486.00
Fruitvale	32-2115-38-1	3550 Foothill Blvd	\$1,156.48
Koreatown	8-648-16-3	2100 Telegraph	\$3,814.12
Koreatown	9-684-5-1	404 26 th Street	\$ 663.81
Temescal	14-1219-3	5205 Telegraph Ave	\$1,818.24
		(Temescal Library)	
		CITY TOTAL	\$26,453.74

; and

WHEREAS, it is possible that additional properties will be transferred to City of Oakland ownership during fiscal year 2018-2019, thus increasing the City's fair share assessments; and

WHEREAS, funds to pay the assessments owed by the City will be budgeted as follows:

For assessor parcel numbers 25-722-26, 33-2130-35-2, 33-2135-26-2, 32-2084-51, 32-2115-37-1, 25-719-7-1, 14-1219-3, 9-684-5-1, and 8-648-16-3 funds will be budgeted in General Purpose Fund (1010)/Citywide Activities Organization (90591)/Taxes and Assessments (53511)/Business Improvement District Project (1000147)/IP50

For assessor parcel numbers 32-2084-50 and 32-2115-38-1 funds will be budgeted in Central City East Taxable Bond Fund (5643)/Central City East Redevelopment Organization (85246)/Taxes and Assessments (53511)/ Project (1000151)/SC18

; and

WHEREAS, until disbursed, BID assessments will be held in a special trust fund established by the Finance and Management Agency on behalf of the Districts in Miscellaneous Trusts Fund (7999)/Treasury Operations (08721)/Pass Thru Assessments Account (24224)/Administrative Project (1000007); now therefore be it

RESOLVED that the City of Oakland does hereby find that the Advisory Boards for the Downtown CBD, the Lake Merritt CBD, the Fruitvale BID, the Lakeshore BID, the Jack London BID, the Temescal BID, and the Laurel BID were duly appointed by Resolutions of the City Council and have filed their Annual Reports for the 2017-2018 fiscal year as required by law; and be it

FURTHER RESOLVED that the FY 2017-2018 Annual Reports and the continuing annual assessments for the Fruitvale BID, the Lakeshore BID, the Jack London BID, the Temescal BID, and the Laurel BID for the 2017-2018 fiscal year are hereby approved, adopted, and confirmed and the City Council does hereby levy and direct the collection of the assessments for the 2018-2019 fiscal year in accordance with the assessment formulas as provided for in the five Annual Reports and the Plans on file with the City Clerk; and be it

FURTHER RESOLVED that the continuing annual assessment for the Koreatown CBD is hereby confirmed and the City Council does hereby levy and direct the collection of the assessments for the 2018-2019 fiscal year in accordance with the assessment formula as provided for in the Koreatown/Northgate Community Benefit District 2017 Management District Plan on file with the City Clerk; and be it

FURTHER RESOLVED that the FY 2017-2018 Annual Report and the continuing annual assessments for the Fruitvale BID for the 2018-2019 fiscal year are hereby approved, adopted, and confirmed, including a 5% increase in the amount of annual assessments recommended by the Fruitvale BID Advisory Board, beginning in fiscal year 2018-2019 and the City Council does hereby levy and direct the collection of the assessments for the 2018-2019 fiscal year in accordance with the assessment formula as provided for in the Annual Report and the Plan on file with the City Clerk; and be it

FURTHER RESOLVED that the FY 2017-2018 Annual Report and the continuing annual assessments for the Lakeshore BID for the 2018-2019 fiscal year are hereby approved, adopted, and confirmed, including a 5% increase in the amount of annual assessments recommended by the Lakeshore BID Advisory Board, beginning in fiscal year 2018-2019 and the City Council does hereby levy and direct the collection of the assessments for the 2018-2019 fiscal year in accordance with the assessment formula as provided for in the Annual Report and the Plan on file with the City Clerk; and be it

FURTHER RESOLVED that the FY 2017-2018 Annual Report and the continuing annual assessments for the Jack London Improvement District for the 2018-2019 fiscal year are hereby approved, adopted, and confirmed, including a 5% increase in the amount of annual assessments recommended by the Jack London Improvement District Advisory Board, beginning in fiscal year 2018-2019 and the City Council does hereby levy and direct

the collection of the assessments for the 2018-2019 fiscal year in accordance with the assessment formula as provided for in the Annual Report and the Plan on file with the City Clerk; and be it

FURTHER RESOLVED that the FY 2017-2018 Annual Report and the continuing annual assessments for the Temescal BID for the 2018-2019 fiscal year are hereby approved, adopted, and confirmed, including a 3% increase in the amount of annual assessments recommended by the Temescal BID Advisory Board, beginning in fiscal year 2018-2019 and the City Council does hereby levy and direct the collection of the assessments for the 2018-2019 fiscal year in accordance with the assessment formula as provided for in the Annual Report and the Plan on file with the City Clerk; and be it

FURTHER RESOLVED that the FY 2017-2018 Annual Report and the continuing annual assessments for the Laurel BID for the 2018-2019 fiscal year are hereby approved, adopted, and confirmed, including a 5% increase in the amount of annual assessments recommended by the Laurel BID Advisory Board, beginning in fiscal year 2018-2019 and the City Council does hereby levy and direct the collection of the assessments for the 2018-2019 fiscal year in accordance with the assessment formula as provided for in the Annual Report and the Plan on file with the City Clerk; and be it

FURTHER RESOLVED that the proposed method and basis of levying the assessments to be levied against each property in the Districts have not been changed, increased, or modified and are those specified in the Plans and Annual Reports on file with the City Clerk which were previously adopted after holding the required public meetings and public hearings and protest procedures as provided for by law; and be it

FURTHER RESOLVED that the assessments shall be attached to the property and collected with the annual county property taxes, and in certain cases, as specified in the Plans, through a special municipal billing; and be it

FURTHER RESOLVED that the boundaries of the Districts shall remain the same as specified in the Plans on file with the City Clerk and there are no changes to the boundaries or benefit zones; and be it

FURTHER RESOLVED that the types of the improvements and activities proposed to be funded by the levy of assessments on property in the BIDs are those described in the Plans and the Annual Reports on file with the City Clerk. There are no substantial changes in the improvements or activities for the Districts; and be it

FURTHER RESOLVED that the 2018-2019 fiscal year assessments for the Districts are as follows:

- Approximately \$394,690 for the Fruitvale BID; and
- o Approximately \$164,114 for the Lakeshore BID, and
- o Approximately \$908,115 for the Jack London BID, and
- o Approximately \$540,851 for the Temescal BID, and
- o Approximately \$198,095 for the Laurel BID, and
- o Approximately \$565,388 for the Koreatown CBD, and be it

FURTHER RESOLVED that the amount chargeable to each parcel in each District shall be as determined by the Plans and Annual Reports on file in the Office of the City Clerk: and be it

FURTHER RESOLVED that the City shall pay a cumulative fiscal year 2018-2019 fair share assessment of an aggregate approximate amount of \$26,453.74 for Cityowned property as more specifically described in the recitals above from the General Purpose Fund (1010)/Citywide Activities Organization (90591)/Taxes and Assessments (53511)/Business Improvement District Project (1000147)/IP50 and the Central City East Taxable Bond Fund (5643)/Central City East Redevelopment Organization (85246)/Taxes and Assessments (53511)/Project (1000151)/SC18; and be it

FURTHER RESOLVED: That the City Administrator is authorized to pay the fair share assessments from the funds listed above for any additional properties located in any of the Districts that are transferred to City of Oakland ownership during fiscal year 2018-2019.

FURTHER RESOLVED that the City Administrator is hereby authorized to enter into contracts and related amendments with any nonprofit corporation comprised of the assessees themselves designated by the owners through the Advisory Boards for the Districts for the security, marketing, maintenance, or other activities and improvements for the Districts, or at the request of the owners through the Advisory Boards to conduct or contract for such services and improvements as provided for in the BIMD Ordinance.

IN COUN	CIL, OAKLAND, CALIFORNIA,, 2018
PASSED	BY THE FOLLOWING VOTE:
AYES	BROOKS, CAMPBELL WASHINGTON, GALLO, GIBSON MCELHANEY, GUILLEN, KALB, KAPLAN, and PRESIDENT REID
NOES	
ABSEN ⁻	Γ .
ABSTE	ATTEST:LATONDA SIMMONS City Clerk and Clerk of the Council
	of the City of Oakland, California

13-1 **COMMUNITY & ECONOMIC** DEVELOPMENT CMTE.

Exhibit A

To A Resolution (A) Approving The Fiscal Year 2017-2018 Annual Reports Of The Fruitvale Property Business Improvement District Of 2011, The Lakeshore/Lake Park Business Improvement Management District Of 2012, The Jack London Improvement District, The Temescal/Telegraph Business Improvement District 2015, And The Laurel Business Improvement District 2016 Advisory Boards; (B) Confirming The Continuing Annual Assessment For Each District And For The Koreatown/Northgate Community Benefit District 2017 For Fiscal Year 2018-2019; And (C) Authorizing Payment Of The City's Cumulative Fiscal Year 2018-2019 Fair Share Assessment In An Approximate Amount Of \$26,453.74 For City-Owned Properties In The Fruitvale District, The Jack London District, The Temescal District And The Koreatown District

Annual Reports for the:

- Fruitvale Property Business Improvement District of 2011
- Lakeshore/Lake Park Business Improvement Management District of 2012
- Jack London Improvement District
- Temescal/Telegraph Business Improvement District 2015
- Laurel Business Improvement District 2016

13-1
CONTINUNITY & ECONOMIC
DEVELOPMENT CMTE.





Fruitvale Property Business Improvement District 2017 Annual Report to the City of Oakland with

Budget Projections for the 2018 Calendar Year

FBID Overview

The Fruitvale Business Improvement District (FBID) is a comprehensive neighborhood commercial revitalization program focused on the International Boulevard and Fruitvale Avenue and Foothill Boulevard commercial corridors. Zone One includes Fruitvale Avenue from Foothill Boulevard to East 12th Street (excluding 1500 to 1900 Fruitvale), Foothill Boulevard from Fruitvale Avenue to 34th Avenue, International Boulevard from Fruitvale Avenue to 42nd Avenue, and East 12th Street from 33rd Avenue to 35th Avenue. The remainder of the district comprises of Zone Two. Daily maintenance and beautification improvements are aimed at increasing economic activity and celebrating community assets. The FBID currently supports nearly 375 businesses.

The itemized budget at the end of this report outlines how the Property Assessment Funds are allocated and lists the eligible costs covered by Assessment Funds. All other services mentioned are supplementary and accomplished by the FBID teams fundraising efforts.

We appreciate both property and business owners for solely covering the cost for any and all façade improvements. We thank our numerous partner organizations for the multitude of ways in which they support the FBID for a thriving Fruitvale.

- 1. Any proposed changes in the boundaries of the BID or in any benefit zones within the district: There are no proposed changes to the boundaries of the district or benefit zones within the district.
- 2. Improvements and activities provided during calendar year 2017 (January 1- December 31): Improvements and activities during the 2017 calendar year are as follows:


FRUITVALE, Cleanness Activities Accomplished in 2017



Peralta Crew power washing the BID side walk on International Blvd



Peralta Crew sweeping the BID side walk and gutters on Foothill Blvd



Graffiti Abatement by Peralta Crew on the business rollers gate on International Blvd.



Illegal dumping on In international Blvd

HIGHLIGHTS:

The Peralta Service Corporation (PSC) performed the following services in the Fruitvale Business Improvement District (FBID) for the year 2017: sidewalk sweeping and picking up litter, weeding, graffiti abatement, power washing, garbage removal, illegal dumping and illegal posting removal.

Due to changes in the neighborhood, increased street vending, and diminished presence of City of Oakland Public Works, the PSC incurred in enormous amount of cleaning and maintenance in the BID. In order to meet these challenges, we retrained our crew members, instituted daily supervision with logs and checklists, and assigned several new workers to the F-BID

Below are numbers of services performed throughout the FBID:

- Area 1 Sidewalk Power Wash Took Place June-July to November 2017
- Graffiti cleaned in Zone 1: 1,950 incidents
- Graffiti in Zone 2, log only (with the help of volunteers) cleaned and provide information to business owners about resources and the importance to maintain the building free of graffiti
- Illegal Dumping collected: 600 occurrences, 9 tons in total
- Illegal flyers and posters removed:560
- Garbage Collected in 2017 by street sweepers in the FBID: 68.30 Tons
- The PSC donated 48 Saturdays 4 hours per Saturday for a total of 192 hours to Noel Gallo's operation of community service 216 (including staff hours & truck) to remove illegal dumped items/debris

DESCRIPTION: PSC performs hot, high pressure power washing throughout BID on an ongoing monthly basis with intensive power washing services performed in July to October. As highly trafficked pedestrian and vehicle corridor, the sidewalks have an enormous volume of gum, graffiti, dirt, grime, spills, particulate dust, and are frequently under serviced by the City of Oakland in comparison to its needs. The PSC Power Washing and Hydro-Service are strong catalyst to help mitigate these issues having a dramatic effect on the general appearance of sidewalks, and areas around trash receptacles.

CHALLENGES:

Illegal dumping continues to be a great challenge.

Despite Council Member Gallo's "Beautiful Oakland" initiative, the amount and frequency of illegal dumping continued to grow. The PSC is looking forward to work with C.M. Gallo and BID team to keep finding scalable and sustainable solutions to illegal dumping.


PROSPECTUS FOR 2018:

We are excited to launch several different new cleaning methodologies to the services we provide such as the "Green Machine." On its own accord, the PSC has obtained a Tennant 400 series mobile maintenance vehicle to better attack the volume of dirt, grim and overall debris throughout the district.

We have also reinvented ourselves with something we call "Hydro-Service." We believe that wet technique cleanings that are a combination of power washing, pressure washing and pressurized rinse eventually over the course of time help restore sidewalks that are perpetually blighted. We will see less particulate dust, overall grime including the people fecal matter and other materials that degrade the level of cleanliness on our Fruitvale streets. This also helps leverage the amount of power-washing for the district as trash cans, receive regular wet treatment through hydro-service lessening the effect of flies, bugs, and rodents around trash cans.

We are thankful for the opportunity to work with the Fruitvale Business Improvement District, and a great honor to serve the community, employ the community, and help forge a new pathway for cleaner, more prosperous Fruitvale District.


FRUITVALE, Promotion Activities Accomplished in 2017:





Dia Festival





Cesar Chavez Festival

2017 Fruitvale Directory

Events All events take place in the Business Improvement District (BID). The BID plans, coordinates, and advertises all of its events.

Holidays:

Cesar Chavez Festival in March, Cinco de Mayo Festival in May, Dia de los Muertos Festival in October, Tree lighting in December, The Traditional Fruitvale Fiestas Posadas (Christmas Carols) in December, 5 Fruitvale Night Markets – took place in June/July 3 Tardeadas de Domingo – Took place in July

Collateral:


11 Monthly Bi-lingual Newsletters English/Spanish distributed to 350 businesses 6000 New Directories "Enjoy the Sabor of Fruitvale" distributed in the Bay Area in April, May, and June

Decorations:

May, October, and December - The Fruitvale Business Improvement District (BID) was decorated for various promotional festivities. Community Dia Altar Celebration – took place at Fruitvale Plaza Park in October,

FRUITVALE, Beautifications Projects Accomplished 2017:





La Fiesta Mural, 3809 Footbill Blvd.





Trash Containers Mosaic Beautification

Trash Containers Mosaic Beautification


Beautifications Projects: All community activities take place in the Business Improvement District (BID). The BID plans, coordinates, and advertises all of its activities.

- La Fiesta Mural 3809 Foothill Blvd, La Finca Tortilleria Market took place in September
- 14 International Trash Containers Mosaic Beautification done between June to November along International Blvd #42 sides

FRUITVALE, Community Activities Accomplished, 2017:



Fruitvale Plaza Park Community Clean up



Foothill Blvd & 33rd Ave Community Clean up



Fruitvale Plaza Park Community Clean up



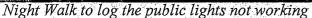
Foothill Blvd & 33rd Ave Community Clean

Community Activities:

- 5 Community and Gardening Clean Ups at the Fruitvale Plaza Park, 35th Avenue / International Blvd.
- 2 Community and Clean Ups, at Foothill Blvd and cross avenues
- 200 Daffodils bulbs and hundreds of California poppy planted on the Fruitvale BID (Business Improvement District) on December
- Over 600 volunteers mobilized during the year to accomplished the BID projects

FRUITVALE, Safety Activities Accomplished in 2017:









Monthly merchants meeting



Safety situations that are reported

Safety Activities:

- 2 Night Walks (March & September) to report the public lights that are not working
- 10 Block Captains into the BID mobilize their business partners to report safety issues
- 11 Monthly Merchants Meetings were provided information, resources, officers from the district attended.
- 10 Crime Prevention Council Monthly Meetings attended to share safety issues that affect the BID
- 182+ Report made to the Public Works and the OPD for various situations
- 350 Monthly Bilingual English Spanish Newsletters edited, delivered in the BID total 3,850 in 2017
- 975 Important Phone Numbers Cards, were distributed in the BID local businesses

- 3. Improvements and activities to be provided for the upcoming calendar year 2018: Cleanness, Promotion, Beautification, Safety Activities and Community Activities to be provided for the upcoming calendar year are as follows:
- Strategies with Peralta Corporation director to enhance the Fruitvale BID cleanness
- FBID Promotion with variety activities like Dia de los Muertos event that attract over 60,000 visitants to Fruitvale.
- Mobilize the community and volunteer with different beautification projects
- Enhance the communication between partners to have a safe commercial corridor and other avenues for safety.
- Organize the merchants to address the evolving needs of them
- Provide support and online visibility to Fruitvale Merchants
- Maintain property business vacancies and the property owners tracking database
- Serve as a liaison between property owners and business owners
- Provide a welcome packet to the new businesses and City guidelines for signs etc.
- Monthly newsletter to the Fruitvale merchants
- Conduct outreach and visit the merchants to log changes in the district periodically, provide assistance to business owners and ongoing support
- Partnered with others organizations that will support the Fruitvale businesses

4. Estimate of the cost of providing improvements and activities for the upcoming calendar year:

THE UNITY COUNCIL FRUITVALE BID BUDGET CALENDAR YEAR 2018

(With proposed five percent increase in FY 2018/19 assessment, based on Management District Plan Maximum Budget)

	Proposed Budget 2018
Income:	\$375,896
Expenses: Personnel	(Reflects 5% Increase)
Program Manager	\$52,530
Subtotal	52,530
Taxes/Benefits	<u>15,234</u>
Total Personnel	67,764
Contract Services	
Cleaning (PSC)	233,040

Total Contract Services	233,040
Marketing/Operating Expenses	
Marketing/Promotion/Operating	22,716
Administration	32,352
Total Marketing/operating Expenses	55,068
Total Unity Council Expenses	\$355,872
Contingency & Fees (Alameda Co & City) Approximately7% (1)	20,024
Total Expenses & Contingency	<u>\$375,896</u>
Net Profit / Loss	\$0

5. Method of Basis of Levying the Assessment:

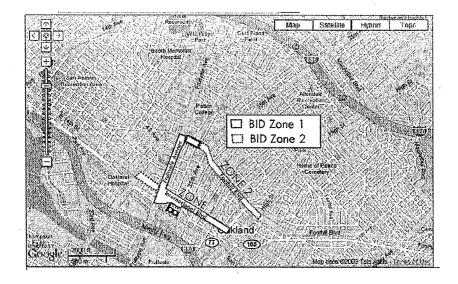
Each property owner pays an assessment based on gross lot square footage. The district is divided into two zones.

Zone One includes Fruitvale Avenue from Foothill Boulevard to East 12th Street (excluding 1500 to 1900 Fruitvale), Foothill Boulevard from Fruitvale Avenue to 34th Avenue, International Boulevard from Fruitvale Avenue to 42nd Avenue, and East 12th Street from 33rd Avenue to 35th Avenue. The remainder of the district comprises of **Zone Two**.

Due to inflation, the cost of our baseline services has escalated. The FBID exercised for the third time a 5% increase in FY 2017-2018 for assessments to be received in 2018. We seek to continue exercising the process to increase the property assessment charges by 5% annually. The FBID Steering Committee sees a need to invest more funds into promotion and cleaning to ensure Fruitvale is still a popular destination.

Therefore, including the proposed 5% increase to the FY 2018-2019 assessment, Zone One properties will be assessed at \$0.20664 per square foot and Zone Two properties will be assessed at \$0.09723 per square foot. Properties owned by charitable tax-exempt organizations pay \$0.09723 per square foot in both zones. Residential properties with four units or fewer are not assessed in either zone.

[&]quot;Contingency and Fees" includes a City of Oakland 1% administrative fee, a County of Alameda 2.7% BID assessment billing and collections fee and a reserve to mitigate the impact of uncollectible assessments.



6. The amount of any surplus or deficit revenues to be carried over from a previous year:

None.

7. Contributions from Sources Other than Assessments:

The services provided in the BID have been subsidized by the Unity Council. The Unity Council seeks additional funding to provide services to the business and property owners. We project that we will be able to supplement BID services through funding sources including the following:

- Local Initiatives Support Corporation: \$25,000.00 annually
- Public Art Commission \$8,000
- Visit Oakland, \$5,000
- Over 600 volunteers annually
- Oakland Youth Engag

The Lakeshore/Lake Park Avenues Business Improvement District 3534 Lakeshore Avenue, Oakland 94610 510-893-2484

2017/18 Annual Report (revised 5-24-18)

- 1. Proposed changes to boundaries of the BID. None.
- 2. Improvements and activities provided during 2017.
 - Sidewalks and gutters are swept daily 7 days a week on Lake Park Avenue and Lakeshore Avenue to Mandana and to Wesley Way (3 hours from 6:00 a.m. to 9:00 a.m.) The BID plans to add an additional hour of trash pickup from the sidewalks and gutters each afternoon from 2:00 to 3:00 p.m.
 - In 2017 the BID began an ambitious gardening program for the tree wells and parklet spaces on Lakeshore. We brought in sustainable plants and flowers in bare tree wells.
 - We brought in crushed wood chips or crushed granite. We now have a willing and ambitious gardener, who takes pride in his work. The results are very positive.
 - With continued encouragement from the BID, The City of Oakland contracted to make major sidewalk repairs. All sidewalks that were raised more than 1 inch, due to tree roots were replaced. Several hundred feet of new sidewalks were installed, which was a major safety improvement to shoppers on Lakeshore.
 - The BID is working with the City of Oakland (Michael Ford) and Sansome Pacific to limit car parking to a 2-hour limitation in the Lakeshore parking lot plus add more security.
 - The BID maintains a security officer on Lakeshore Avenue and Lake Park Avenue 7 days a week, 8 hours per day. Our Officer Abbebb has been with us for 9 years and does a wonderful job. He is also our community ambassador on Lakeshore Avenue.
 - In answer to some car break-ins in the parking lot, the BID has been able to lobby for and actively receive more police presence on Lakeshore.
 - We have and maintain a Face Book page and are in the process of improving and updating our website. We are hiring a new technician, who is knowledgeable and has strong ties to the community.
 - We continue to hold holiday events for children at Easter, Halloween and Christmas.

- Our longtime Executive Director retired after 17 years and the BID is now considering our options for hiring a new administrator. In the meantime, Board members are more actively involved.
- At the urging of the BID, the property owners of 3256 Lakeshore Avenue replaced an 18-year-old wall mural of Lake Merritt with a new beautiful full wall mural of
- Lake Merritt (circa 1912). It was completed by local artist STEFEN in August 2017.
- Our new administrator will continue to produce a merchant newsletter, every 2 months with information on issues, concerns and resources of interest to the merchants.
- Our advisory board holds a monthly, as well as an annual meeting including dinner and local dignitaries, such as the Council Member, Mayor and police representatives, etc. The annual meeting will include an annual update, election of officers and open discussion from the floor.
- 3. Improvements and activities to be provided to the district in 2018.

 Services provided in 2017 will continue with the addition of increased gardening services, more security and an additional hour of daily maintenance.
- 4. Estimate of the cost of providing improvements and activities in 2018. Please see the attached budget.
- 5. Methods and basis of levying the assessment.

 The assessment will be collected by Alameda County and turned over to the City
 Treasury Office which forwards them to the Lakeshore/Lake Park Avenues BID
 Management Corporation. Due to higher maintenance, safety and gardening costs,
 we propose a 5% increase to assessments in the coming fiscal year 2018-2019. With
 the proposed 5% increase, our annual assessment rate will be \$25.70 per linear foot
 of frontage plus 0.2945 per square foot. Tax exempt parcels, regardless of size, will
 be assessed a flat rate of \$267.75 annually.
- 6. Surplus or deficit revenues to be carried over from previous year.

 No surplus or deficit is to be carried over.
- 7. Contributions from other sources.

 None.

Lakeshore Avenue Bu	isiness I	mnroven	ent Dist	rict					
3534 Lakeshore Ave, Oakland, California 94610									
5554 Lakeshole Ave, Oakland, Cambina 74010									
LAKESHORE/LAKE PARK BID									
PROPOSED									
TROTOGER	, bob de l	1 1 01 2010							
Description	······································			Amount					
Іпсоте									
Estimated Bid Collections (FY 17/18 Assessmen	t roll total)			\$156,299.00					
Reimbursement *				\$ 12,000.00					
Total Income				\$168,299.00					
Carry Forward 2017 (Reserve for Nonpayment)	(Interest Bearin	ng)		\$0.00					
Total Available Funds	3			\$168,299.00					
Expenses .			-						
Administration		·		(\$33,000.00)					
Annual Meeting				(\$1,100.00)					
Beautification	Banners	(\$2,000.00)							
	Gardeners	(\$13,000.00)		(\$15,000.00)					
City (1%) & County Collections Cost (1.7%) 1	based on \$156	,299		(\$4,220.00)					
Insurance				(\$1,979.00)					
Maintenance: Sweepers; Steam Cleaners				(\$39,000.00)					
Office Expenses				(\$2,000.00)					
Professional Expenses		(\$1,200.00)							
Promotions; Capital Improvements		(\$7,000.00)							
Security		(\$63,800.00)							
Total Expenses				(\$168,299.00)					
Reserve For Nonpayment (Year-End Balance		\$0.00							
Total Expenditures				(\$168,299.00)					
		<u> </u>							
*Four property owners have agreed to reimburse the BI		repair and clean up	of the						
garbage enclosure located in the Trader Joe's parking lo	t	<u> </u>		<u> </u>					

ANNUAL REPORT FOR THE

JACK LONDON [BUSINESS] IMPROVEMENT [MANAGEMENT] DISTRICT (JACK LONDON IMPROVEMENT DISTRICT) 2017/18

OAKLAND, CALIFORNIA

1. Proposed Changes in boundaries of the BID:

There are no proposed changes to the boundaries of the Business Improvement Management District.

2. Improvements and activities provided:

The District's mission is to create, promote and maintain an inviting environment for people who visit, live or work in the Jack London District. Through programs focused on beautification, safety and promotion, it fosters economic vitality and quality-of-life in Oakland's unique, historic urban waterfront community.

The Jack London Improvement District Board of Directors directs organizational policy, administration, and development of District priorities. The Board has a membership of 11 Directors, all property owners, residents, business owners, or property owners' representatives in the District. All Board members are volunteers.

Staff leads the management and administration of the district. The District Management Corporation has two employees, a full time Executive Director and a full time Program Coordinator. Staff is the primary point of contact for board members, district stakeholders, the City of Oakland, and the general community. Staff executes the preparation, coordination and implementation of all Jack London Improvement District program activities; oversees the daily business and operations of the PBID in accordance with the policies set by the District Management Plan and the Board of Directors; and provides information and guidance to the board in formulating objectives and decisions of general policy; manages budget and finance; and oversees all contracts, staff, interns, volunteers to fulfill the Jack London Improvement District's vision of a safe, clean, thriving district.

The District also has various ad-hoc task forces as established by the Board as needed by projects in the areas of Maintenance and Beautification; Marketing and Economic Development; and Land Use and Transportation, through the leadership of the Executive Director and Staff. The task forces encourage participation by the District community willing to volunteer their time and skills in District improvement efforts.

Activities in each of the District's areas of work are described below in greater detail.

Maintenance, Beautification, Safety & Streetscape:

The District provides the bulk of its safety and maintenance services through a contracted provider, Block by Block (BBB) and its Ambassadors. The services provided by BBB include but are not limited to:

- Walking and bike patrols
- Safety and umbrella escorts
- Pedestrian and motorist assistance
- Acting as a witness to crimes and reporting incidents to the City
- Deterring crime and providing a presence of safety



Many maintenance, beautification, and streetscape improvements are also implemented by the Ambassadors. The services include:

- Sidewalk sweeping
- Sidewalk steam cleaning
- Landscaping and weed removal
- Reporting & removal of illegal dumping
- Graffiti abatement
- Public space improvements
- Gateway and underpass maintenance

BBB is operated under the on-site supervision of Operations Manager Carlos Paz Rivera.

Other projects initiated by Jack London Improvement District to continue into 2018:

- Tracking the baseline services as outlined by the City of Oakland in order to ensure delivery.
- Monitoring property negligence and engaging property owners to address chronic blight
- Continuation of a mural program prioritizing sites that are targets of vandalism and graffiti
- Initiated 880 Underpass Improvements through workshops with City of Oakland, area stakeholders, and the City of Oakland Public Art Advisory Committee.

Marketing and Economic Development:

The District's marketing and economic development efforts promote and enhance the District as a place to live, work, and visit. These activities include but are not limited to: on-going collaborative and independent marketing, advertising, communications, public relations, events, and sponsorships.

Other projects initiated by Jack London Improvement District to continue into 2018:

- Visible branding and enhancement of District identity
- Promotion and representation of the district at public events
- Providing assistance and support to businesses locating in Jack London in their permitting and build-out processes
- Publicizing business openings, events, and other happenings of the District through press releases and other media
- Maintaining active social media and online presence and accessibility through Facebook, Twitter, Townsquared, NextDoor, and Instagram. Townsquared and Instagram are also integrated with the District website platform.
- Sponsorship of events such as well-attended community forums both on-site and at local venues which contribute to promotion and community building.
- Hosting popup businesses, and community events that activate public space at the corner at 4th and Broadway, and introduce the start-up business to the Jack London community. Popup/incubated businesses include El Sabrosito Pupuseria, Drip! Mobile Espresso and Pelican Po'Boys local food purveyors. Community groups hosted include the Beat 1X Neighborhood Crime Prevention Council, STEAM, a pop-up educational maker space, a shared electric bike charging station, Open Oakland Coding/Programming Meetups, and various business networking events.

Administration and Government/Community Relations:

The Board of Directors as a whole guides organizational policy and administration, forms strategic community partnerships, and recruits and nominates new Board members.



Jack London Improvement District also hosts an annual public meeting, noticed to all District stakeholders as required in Section 5.12.1 in the Disbursement Agreement between Jack London Improvement District and the City of Oakland.

3. The improvements and activities planned for the fiscal year 2017/2018:

Maintenance, Beautification, Safety & Streetscape services and improvements

In 2018, Jack London Improvement District will continue to deliver Maintenance, Beautification, Safety & Streetscape services and improvements through BBB as the primary service provider and at the service level outlined in the management district plan. In addition, Jack London Improvement District will move the following projects forward:

- Jack London Improvement District will identify and address opportunities for more permanent crime prevention and elimination of blight through environmental design, strategies (CPTED) such as lighting, removal of public right-of-way obstructions, improvement of visibility, and enhancement of overall district identity beyond the provision of a safe presence and consistent response to dumping and graffiti
- Continue coordination of Building Art Programs,
- Implementation of District identity enhancements such as banners, median improvements, and utility box art.
- Coordinate the identification and mapping of security cameras in the District, both on private buildings and in the public right-of-way.
- Continue hosting, coordinating, and conducting outreach for Beat 1X Neighborhood Crime
 Prevention Council Meetings in close coordination with Oakland Police and District public safety
 stakeholders
- Continue data gathering to geo-reference maintenance and safety issues for prompt resolution.

Land Use and Transportation

The District also advocates for development projects and planning efforts that support Jack London's vibrancy, quality of life, accessibility and connectivity through active engagement of stakeholders and constructive, inclusive discussions about development in Jack London.

Other projects of Jack London Improvement District to continue into 2017/2018:

- Support projects and systems that improve access and safe mobility to the District such as Blke Share, Free B Shuttle, transit, ferry access, and more.
- Hosting the forum series on development and revitalization of the District
- Oversight of the train safe and quiet zone project, in 2015 nearly \$8,000 was raised for engagement of consultant for the feasibility study for project implementation and the District continues to advocate for advancement of this project.
- Monitor opportunity sites, current and prospective development projects, and other activity, actions, and planning efforts in or affecting the District.
- Recommend action to Board regarding any land use issues where appropriate.

Marketing & Economic Development

In 2018, Jack London Improvement District will continue to deliver the same Marketing and Economic Development services and improvements. In addition, Jack London Improvement District will move the following projects forward:

- Promotion of Jack London District identity and brand
- Maintenance and expansion of online presence through a new website



- Partnership with local businesses, tenants, and property owners to promote leasing, development, and growth opportunities including direct assistance in securing necessary permits and navigating city entitlement process.
- Hosting of community forums for economic and land-use development related topics
- Hosting of annual community event
- Retail attraction for improving neighborhood amenities and reducing vacancies
- Facilitation of public art; for example initiate collaboration with local business, sponsor utility box art wraps, and create mural district
- Continual review and creation of opportunities for business attraction and retention in the district and overall economic conditions in the District

Administration & Governmental/Community Relations

In 2018, Jack London Improvement District will continue to provide administration services and advocacy for the District, guided by the Board of Directors and implemented by Staff. Jack London Improvement District will continue to:

- Develop strategic partnerships inside and outside district boundaries including Caltrans, Port of Oakland, Visit Oakland, Oakland Chamber of Commerce and other important agencies.
- Seek inclusive community outreach around development and planning efforts such as proposed housing and other developments within the District, the Oakland Alameda Access Project,
 Oakland Bike Plan, and Downtown Specific Plan with the goal of creating a more welcoming and pleasant environment for businesses, residents, visitors, investors, and employees.

4. Estimated cost for providing the improvement and activities in 2018:

Category	%	Amount
Maintenance, Beautification, Safety & Streetscape Improvements	60	\$511,583
Marketing & Economic Development	13	\$125,147
Administration & Government/Community Relations	19	\$167,765
Contingency & Collection Fees	7	\$65,384
TOTAL	100%	\$864,879

Cost for providing improvement activities in 2017

Category	%	Amount
Maintenance, Beautification, Safety & Streetscape Improvements	54	\$440,134
Marketing & Economic Development	18	\$143,023
Administration & Government/Community Relations	20	\$170,910
Contingency & Collection Fees	8	\$65,637
TOTAL	100%	\$819,704



5. Method and basis for levying the assessment:

Three benefit zones are used to apportion special benefit services based upon need. Further details regarding the methodology used can be found in the District Management Plan, page 10. The District Management Plan can be found on file with the Office of the City Clerk, or at https://jacklondonoakland.org/governing-documents/.

The Board has approved an assessment increase for 2018/2019 of 5% over the 2017/2018 assessment as permitted by the District Management Plan. All Property owners received written notification, and stakeholder input was solicited in this process.

6. Surplus or Deficit for 2018 to be carried over from a previous fiscal year.

It is estimated that the Jack London Improvement District will have no carry-forward beyond any portion of the prudent contingency reserve amount of \$65,587.

7. The amount of any contribution to be made from sources other than BID/CBD assessments to be levied.

To comply with general benefit requirements the Jack London Improvement District corporation intends to raise approximately \$8,649 of non-BID revenues in calendar year 2018 to be used to help pay for district services.





BUSINESS IMPROVEMENT DISTRICT

Temescal Telegraph Avenue Community Association (TTCA)
Business Improvement District
Annual Report to City Council
Calendar Year 2017

I. PROPOSED CHANGES IN THE BOUNDARIES OF THE BID OR IN ANY BENEFITS ZONES WITHIN THE DISTRICT:

TTBID, renewed in 2014 for ten years, with boundaries to include parcels fronting along Telegraph Avenue from Woolsey Street on the north to the four corner intersection at W. MacArthur on the south; it also includes Children's Hospital on MLK Jr. Way, Shattuck Avenue from Hwy 24 to its merge with Telegraph Avenue; and Claremont Avenue from Telegraph Ave to Vicente Way. The renewed BID also includes 40th Street from Broadway to the MacArthur BART station, and properties in Temescal Alley.

No future changes are contemplated.

II. IMPROVEMENTS AND ACTIVITIES PROVIDED DURING 2017 TO DATE The following are the major improvements and activities provided:

ORGANIZATION

- Participated on the Oakland BID Alliance, collaborating with other BIDs around best practices, enhanced communication with the city, and maintenance of baseline services.
- Conducted outreach to the residential neighborhood through attending Temescal Neighborhood Council meetings, promoting BID events and activities, as well as soliciting community input.
- Increased participation on BID committees by residents, businesses and property owners.
- Expanded the BID Board to 16 members, increasing the proportion of women and community members-at-large on the board.
- Conducted regular email campaigns to property owners and merchants to inform them of BID activities.
- Held Annual Meeting April 26th at a Temescal restaurant in the expansion area, Homeroom; attended by residents, employees, properties owners and merchants.
- Maintained comprehensive relational database that includes property owners, the businesses that occupy the buildings, and all other stakeholder groups.
- Implemented second annual survey of stakeholder perception of the Temescal area and the BID organization to determine the BID's performance over time and guide the organizational priorities.

ECONOMIC DEVELOPMENT

- Supported new independent businesses through the city permitting process, like Oakland Yard, Julies, and Roses Taproom.
- Facilitated Kiva Zip interest-free loans for small businesses in Temescal.

- Supported residential developments through the city permitting process and in community meetings, resulting in the approvals of over 1,000 new residential units in Temescal and robust community benefit agreements: MacArthur Transit Village Parcels A, B & C; 5110 Telegraph; 4801 Shattuck; and 4700 Telegraph.
- Conducted outreach and offered support to Temescal Merchants through in person business visits and attending Temescal Merchants Association Meetings.
- Maintained and updated inventory of Temescal commercial vacancies; connected potential tenants with commercial brokers and property owners of vacant spaces in Temescal, such as Colliers, Nautilus Group, and Lockehouse.

CLEAN/SAFE

- Hired Block by Block to provide enhanced cleaning, maintenance, and graffiti-removal services to the district; Expanded the contract for a full-time working Operations Manager as part of a three-person team working 112 hours a week.
- Continued regular power washing of hot spots in district to maintain health and safety of visitors.
- Expanded weekly watering to include 53 BID planters and 3 medians on 40th St.
- Removed 4,824 stickers, 366 pieces of graffiti, and 372 bags of trash February July 2017.
- Monthly metrics reporting BBB performance over time.
- Installed four pilot security cameras; two at 40th and Shafter, and two at 47th and Shattuck. Key metrics are tracked to determine efficacy of the camera pilot.
- Enhanced communication and cooperation with the new OPD Community Resources Officer and Walking Officer for Temescal.

DESIGN:

- Maintained BID-branded trashcan doors through regular graffiti abatement efforts
- Installed and maintained lighting on 18 trees in core commercial areas.
- Landscaped three 40th St medians with low maintenance drought tolerant agaves and succulents to complete a "40th Street Green belt" from Broadway to Telegraph.
- Secured \$170,000 in developer contributions for the BID to fund 13 pedestrian lights on Telegraph Ave from 40th St to West MacArthur Blvd. Lights will be installed once construction on adjacent development is completed.
- Signed a contract with design firm to initiate the design and community outreach process to create a vibrant, unique and attractive pedestrian plaza at Kasper's Plaza (Shattuck between 45th and 46th, and 46th St between Shattuck and Telegraph).
- Supported the Idora Park Project at 56th Street through lobbying elected officials to change the Caltrans copyright requirement to allow for public art on Caltrans property.
- Supported a mural for installation at the Brignole building (on east side of Shattuck south of 47th St) and secured city funding of \$9,400, in addition to the BID's pledge for \$3,000.
- Installed holiday decorations and lights across Telegraph Ave for the holiday shopping season.
- Replaced high water need plants in 25 planters with low maintenance, drought tolerant agaves and succulents.
- Continued coordination with Bikeshare and Temescal merchants and property owners to reduce Bikeshare docking stations' effect on parking.

PROMOTION

- Held 14th annual Temescal Street Fair on Sunday, June 11th, which drew 15,000-20,000 attendees and generated \$2,500 in positive fund balance for the BID.
- Held second annual Temescal Holiday Art Fair in December '16 highlighting local businesses and craft vendors.
- Held second annual 40th Street Block Party on July 15th, drawing 3,000 attendees to the expansion area of the district, showcasing local businesses and music.
- Continued outreach to Temescal Art organizations and individual artists to determine how the BID can best support the emerging arts and culture in the district, which in part, led to...
- Initiated the creation of a BID art map highlighting Temescal art galleries, public art, and local artists.
- Initiated the redesign of the BID website with a mobile-friendly and pleasing design, dynamic events calendar, and accessible business directory.
- Telegraph Avenue street banner at 49th continues to promote events including Temescal Street Fair, Temescal Street Flicks, and holiday decorations.
- Updated website with new businesses and events in the district.
- Promoted Temescal businesses and events through daily Facebook posts, twitter and Instagram.

III. IMPROVEMENTS AND ACTIVITIES TO BE PROVIDED FOR 2018

ORGANIZATION

- Work with Caltrans to receive Caltrans assessment contribution owed for past ten years of TTBID services, and next ten years of TTBID, roughly \$24,000.
- Continue participation in the Oakland BID Alliance, collaborating with other BIDs to enhance communication with the city, and maintain baseline services.
- Conduct continual outreach to the residential neighborhood through attending Temescal Neighborhood Council meetings.
- Maintain regular email campaigns to property owners and merchants to inform them of BID activities.

ECONOMIC DEVELOPMENT

- Advance discussions with local banks to work towards opening a bank branch in Temescal
- Continue supporting new independent businesses and residential developments through the city permitting process and in community meetings.
- Facilitate additional Kiva interest-free loans for small businesses in Temescal.
- Initiate dialogue with commercial brokers and property owners to fill vacancies in Temescal.
- Conduct continuing outreach and offer support to Temescal Merchants through in person business visits and attending Temescal Merchants Association Meetings.
- Continue to maintain and update inventory of Temescal commercial vacancies.
- Maintain an updated commercial vacancy inventory and regulary promote that information with local commercial brokers and entrepreneurs seeking space.

DESIGN

- Assignment of ownership over the BID's 83 new pedestrian lights throughout the district to the City of Oakland.
- Secure \$143,000 in lein funds from Nautilus/5110 Telegraph Ave to fund 11 pedestrian lights on Claremont and the east side of Telegraph Ave between 51st St and Aileen St.
- Complete the design and community outreach process for a pedestrian plaza at Kasper's Plaza (Shattuck between 45th and 46th, and 46th St between Shattuck and Telegraph); select a plaza design that fulfills the needs of diverse Temescal stakeholders and reflects thorough community outreach.
- Facilitate the installation of a mural at the Brignole building (on east side of Shattuck south of 47th St).
- Replant the remaining 28 BID sidewalk planters with low maintenance, drought tolerant agaves and succulents.
- Paint all 53 BID Planters to deter graffiti and provide a unified look across the district streetscape.
- Work with City Public Works and CalTrans to change incandescent fixtures to LED to improve brightness and energy efficiency at Hwy 24 underpasses at 52nd St and 56th St. Work to be completed pending funding by CalTrans.
- Continue to support the Idora Park Project at 56th Street through the permitting and funding processes.
- Expand the holiday lighting program to include additional placement across Telegraph near Alcatraz Ave.

CLEAN/SAFE

- Hire Hospitality Ambassadors to provide additional security for the December holiday season to enhance merchant and customer security.
- Consider purchasing additional security cameras to deter auto burglaries in 'hot spot' areas, if metrics show that pilot camera program has been successful.
- Maintain strong communication and cooperation with the new OPD Community Resources Officer and Walking Officer for Temescal.

PROMOTION

- Hold the 8th Annual Taste of Temescal restaurant-stroll event on October 3rd, drawing over 500 visitors to the district.
- Hold the 9th annual outdoor movie series in Temescal, Temescal Street Flicks, every Thursday in September.
- Hold the 10th annual safe Temescal Trick or Treat, highlighting the nighttime safety of Temescal, and also showcasing local businesses.
- Hold the third annual Temescal Holiday Art Fair to showcase local fine art organizations and individual artists in a holiday showcase, and drawing patrons to local merchants and restaurants.
- Facilitate and promote the participation of independent Temescal businesses in Oakland's Plaid Friday Weekend.
- Create and distribute a BID art map highlighting Temescal art galleries, public art, and local artists.
- Complete the redesign of the BID website with a mobile-friendly and pleasing design, dynamic events calendar, and accessible business directory.

- Promote Temescal businesses and events through daily Facebook posts, twitter and Instagram.
- Expand the cross-Telegraph Ave banner program at 49th with a banners promoting the general district branding.

IV. AN ESTIMATE OF THE COST OF PROVIDING THE IMPROVEMENTS AND THE ACTIVITIES FOR CY 2018

Please see the attached budget for 2018.

V. METHOD AND BASIS OF LEVYING THE ASSESSMENT

The Board of Directors of the Temescal Telegraph Business Improvement District worked with staff to prioritize services, and evaluate budget projections and service cost increases for the next three years. After thorough evaluation and deliberation, the Board found that additional funding is necessary. A 3% increase in assessments will enable the TTBID to continue to provide thorough and consistent maintenance services to the district, create adequate reserves to fund long-term projects like the redesign of Kasper's Plaza and increase the operating budget to allow for increased BID projects and staffing. Overall, the increase will allow us keep up with cost of living increases (2.5% in 2017) to maintain current service levels.

The 2018/2019 rates are included in the following table*:

*A 3% increase has already been included in the 2018 rate table

Property Variable	Benefit Zone 1	Benefit Zone 2	Benefit Zone 3
Lot Size	0. 065	0.065	0.022
Building Size	0.087	0.032	0
Linear Frontage	8.65	3.24	16.22
Condo Fee	0.216	0.216	0.216

VI. SURPLUS OR DEFICIT REVENUES TO BE CARRIED OVER FROM A PREVIOUS FISCAL YEAR

The TTBID will carry forward \$200,000 of reserve funds into CY2018. This prudent and budgeted reserves will be maintained to cover 2-4 months of operating expenses, in addition to the planned reserve budget:

TTBID Reserves budget	Amount
Idora Park	\$13,500
Tree Lights	\$2,853
Lori Fischer "Rise" Mural	\$3,000
Alcatraz Art Project	\$5,000
Complete Streets Consultant	\$10,000
Kasper's Plaza Pedestrian Plaza Redesign	S21,435
TOTAL	\$59,663

VII. THE AMOUNT OF ANY CONTRIBUTIONS TO BE MADE FROM SOURCES OTHER THAN BID ASSESSMENTS TO BE LEVIED.

See attached 2018 budget.

TEMESCAL/TELEGRAPH BUSINESS IMPROVEMENT DISTRICT CALENDAR YEAR 2018 BUDGET

2018 Assessments		Ś	525,100							
Interest/Other Income		\$	-							
Deliquent Payments	0.50%	\$	(2,626)							
Total Assessed Revenue		\$	522,475							
Total Other Revenue		\$	87,250							
GRAND TOTAL REVENUE		\$	60 9 ,725							
			Zone 1		Zone 2		Zone 3		Condos	Total
ALLOCATION PER 2015 MANAGEMENT PLA	N.		73.00%		15.50%		7.50%		4.00%	100.00%
PROWSO	60.0%		43.8%		9.3%		4.5%		2.4%	60.00%
Marketing	19.0%		13.9%		2.9%		1.4%		0.8%	19.00%
Admin	16.0%		11.7%		2.5%		1.2%		0.6%	16.00%
Contingency	5.0%		3.6%		0.8%		0.4%		0.2%	5.00%
Total	100.0%		73.0%		15.5%		7.5%		4.0%	100.0%
PROWSO			Zone 1		Zone 2		Zone 3		Condos	Total
Allocated PROWSO Revenue			228,844		48,590		23,511		12,539	313,485
Total PROWSO Expenditures			(232,336)		(45,297)		(22,418)		(12,190)	(312,242)
PROWSO Pro Forma Surplus / (Deficit)		\$	(3,493)	\$	3,293	\$	1,093	\$	350	\$ 1,243
	•									
									•	
MARKETING AND IDENTITY			Zone 1		Zone 2		Zone 3		Condos	Total
Allocated Marketing & ID Revenue			72,467		15,387		7,445		3,971	99,270
Other Revenue - See Detail			63,693		13,524		6,544		3,490	87,250
Total Marketing and ID Expenditures			(135,744)		(28,852)		(13,864)		(7,394)	(185,854)
Marketing Pro Forma Surplus / (Deficit)		\$	416	\$	58	\$	125	<u>\$</u>	67	\$ 666
			,							
ADMINISTRATION			Zone 1		Zone 2		Zone 3		Condos	Total
Allocated Administration Revenue			61,025		, 12,957		6,270		3,344	83,596
Total Administration Expenditures			(58,212)		(12,360)		(5,981)		(3,190)	(79,742)
Administration Pro Forma Surplus / (Defic	it)	\$	2,813	\$	597	<u>\$</u>	289	\$	154	\$ 3,854
•										
										•
CONTINGENCY			Zone 1		Zone 2		Zone 3		Condos	Total
Allocated Revenue		\$	19,070	\$	4,049	\$	1,959	\$	1,045	\$ 26,124
									•	
							•			
GRAND TOTAL REVENUE		\$	445,099	\$	94,507	\$	45,729	\$	24,389	\$ 609,725
Check			73.0%		15.5%		7.5%		4.0%	100.0%
TOTAL PROPOSED EXPENDITURES		\$	(426,292)	\$	(86,510)	\$	(42,263)	\$	(22,774)	\$ (577,838)
Check			73.8%		15.0%		7.3%		3.9%	100.0%
TOTAL PRO FORMA SURPLUS / (DEFICIT)		\$	18,807	<u>\$</u>	7,997	\$	3,466	\$	1,615	\$ 31,887

TEMESCAL/TELEGRAPH BUSINESS IMPROVEMENT DISTRICT CALENDAR YEAR 2018 BUDGET

The second of th							
PUBLIC RIGHTS OF WAY SIDEWALK OPERATIONS		Total	2one 1	Zone 2	Zone 3	Condos	
Total Prowso Revenue		313,485	228,844	48,590			
TOTAL PTOWAS REVENUE		313,403	. 220,044	40,390	<u>23,511</u>	<u>12,539</u>	
•							
Prowso Expenditures							
40th St Median Mintrice	СрЕх	(5,000)	(5,000)	0	0	0	
Cleaning/maintenance contract	Ορξχ	(194,000)	(141,520)	(30,070)	(14,550)	(7,760)	
Executive Director Salary & Benefits	OpEx	(17,238)	(12,583)	(2,672)	(1,293)	(690)	
Loan service on Ped lighting	СрЕх	(81,004)		(22,556)			
		and the second second	(59,133)		(6,075)	(3,240)	
Security measures	OpEx	(15,000)	(14,000)	0	(500)	(500)	
Total Prowso Expenditures		(312,242)	(232,336)	<u>(45,297)</u>	(22,418)	(12,190)	
Prowso Pro Forma Surplus/(Deficit)		1,243	(3,493)	3,293	1,093	350	
MARKETING & IDENTITY ENHANCEMENT		Total	Zone 1	Zone 2	Zone 3	Condos	
Marketing Revenue					20.00		
		00.370	22.662	15 202	7 445	2.071	
Allocated Marketing Revenue		95,270	72,457	15,387	7,445	3,971	
Temescal Street Fair		70,000	51,100	10,850	5,250	2,800	
Temescal Street Flicks		2,250	1,643	346	1.69	90	
Taste of Temescal		15,000	10,950	2,325	1,125	600	
Total Marketing Revenue		186.520	<u>136,160</u>	<u> 28,911</u>	<u>13,989</u>	<u> 7.461</u>	
Marketing Expenditures							
Cross-Telegraph Banner	CapEx	(2,000)	(1,450)	(310)	(150)	. (80)	
Holiday Decorations							
•	CapEx	(5,000)	(3,650)	(775)	(375)	(200)	
Pedestrian Light Pole replacements	CapEx	(1,000)	(730)	(155)	(75)	(40)	
Pole Banners	CapEx	(1,000)	(730)	(155)	(75)	(40)	
Trash Can Doors	CapEx	(2,000)	(1,450)	(310)	(150)	(80)	
Tree Lights	CapEx	(4,000)	(2,920)		(300)		+3k over 2017
• •				(620)			-3K DVEI 2017
Utility Box Opgrades	CsbEx	(2,000)	(1,460)	(310)	(150)	(80)	
40th St. Event	OpEx	(5,000)	(3,650)	(775)	(375)	(200)	
Art Support	OpEx	(2,500)	(1,825)	(388)	(188)	(100)	
East Bay Express Ads	OpEx	(1,000)	(800)	(200)	o	0	
Executive Director Salary & Benefits	OpEx	(13,954)	(10,187)	(2,163)	(1,047)	(558)	
Halloween Event	OpEx	(250)	(183)	(39)	(19)	(10)	
Holiday Fair	OpEx	(5,000)	(3,650)	(775)	(375)	(200)	- 2k over 2017
Loan Service on Ped lighting	ОрЕх	(41,900)	(30,587)	(6,495)	(3,143)	(1,676)	
Paint Planters	OpEx	(500)	(365)	(78)	(38)	(20)	
Taste of Temescal	OpEx	(15,000)	(10,950)	(2,325)	(1,125)	(600)	
Temescal Street Fair	OpEx	(55,000)	(47,450)	(10,075)	(4,875)	(2,600)	
Temescal Street Flicks	OpEx	(10,250)	(7,483)	(1,589)	(759)	(410)	
Upper Telegraph Event	OpEx	(2,500)	(1,825)	(388)	(188)	(100)	
Website, Logo, Maps, Dng-Shp Guide							- 21u 2017
Total Marketing Expenditures	OpEx	(5,000) (185,854)	(4,380) (135,744)	(930) <u>(28,852)</u>	(450) (13,864)	(240) (7,394)	+2k over 2017
Marketing Pro Forma Surplus/(Deficit)		666	416	58	125	67	
			410				
ADMINISTRATION		Total	Zone 1	Zone 2	Zone 3	Condos	
<u>Administration Revenue</u>		<u>83,596</u>	<u>61,025</u>	<u> 12,957</u>	<u>6,270</u>	<u>3,344</u>	
Administration Expenditures							
Office Supplies and Other	CapEx	(2,000)	(1,460)	(310)	(150)	(80)	
Bookkeeping / Accounting	OpEx	(7,500)	(5,475)		(553)	(300)	
				(1,163)			
Executive Director Salary & Benefits	OpEx	(50,892)	(37,151)	(7,888)	(3,817)	(2,036)	\$ 82,084
Food for meetings	OpEx	(2,350)	(1,715)	(364)	(176)	(94)	
Insurance	OpEx	(3,000)	(2,190)	(465)	(225)	(120)	
Phone and Internet	OpEx	(2,000)	(1,460)	(310)	(150)	(80)	
Professional Development	OpEx	(1,500)	(1,095)	(233)	(113)	(60)	
Rent	OpEx	(10,500)	(7,665)	(1,528)	(788)	(420)	
Total Administration Expenditures		(79,742)	<u>(58,212)</u>	<u>(12,360)</u>	<u>(5,981)</u>	(3,190)	
Administration Pro Forma Surplus/(Deficit)		3,854	2,813	597	289	154	
		el el les les les	e e e e e e e e e e e e e e e e e e e	100			
CONTINGENCY		Total	Zone 1	Zone 2	Zone 3	Condos	
Contingency Revenue		<u>26,124</u>	<u>19,070</u>	<u>4,045</u>	<u>1,959</u>	<u>1,045</u>	
CLIMANARY		1		, "			
SUMMARY		Total	Zone 1	Zone 2	Zone 3	Condos	
Total Revenue		509,725	445,099	94,507	45,729	24,389	
. Revenue Allocation by Zone		100.0%	73.0%	15.5%	7.5%	4.0%	
Total Expenditures		(577,838)	(426,292)	(86,510)	(42,263)	(22,774)	
Expenditures by Zone		100.0%	73.8%	15.0%	7.3%	3.9%	
The state of the s							
Pro Forma Surplus/(Deficit)		31,887	18,807	7,997	3,466	1,615	



LAUREL DISTRICT ASSOCIATION (PBID) ANNUAL REPORT TO CITY COUNCIL FY 17-18

1. Proposed Changes in the Boundaries of the BID or in any Benefits Zones Within the District:

No changes.

II. Improvements and Services Provided to Businesses and Property owners in 2017:

DISTRICT IDENTITY (DISI)

PUBLIC EVENTS

- Shop with Soul, Shop Laurel holiday campaign, included the Santa Stroll, and Light up
 the Laurel Emphasizes on the marketing, branding, and integration of Laurel
 District so that we can foster a true sense of community and pride.
- Coordinated 2017 Lion Dance Parade and Blessing of Businesses.
- Facilitated Monthly Makers Market series June-October.
- Established Small Event Grant Fund to support merchant activities and Oakland artists.

LAUREL STREET FAIR

- Continued Success The Laurel Street Fair continues to grow in attendance,
 participation and reputation. Approximately 15,000 people attended the event, and
 mainstream media outlets advertised and reported on our event at no cost to the LDA.
 We continue to produce the event with a grassroots, neighborhood base-building and
 marketing strategy, and leveraged the attention from our full calendar of events to attract
 attendees and bring additional attention to the district.
- Management of 18th Annual Laurel Street Fair (2017). Received overwhelming feedback from vendors and attendees that the festival was expertly organized and well laid out.
 Expanded new revenue stream through beverage sales and secured City of Oakland fairs and festivals money to offset approximately \$3000 in fees.

FACEBOOK MARKETING AND NEW LDA WEBSITE FEATURES

- Launch New Website Launch of the new district website and new Laurel Street Fair
 website. District website has comprehensive and updated merchant directory, community
 calendar, and Facebook integration. Laurel Street Fair website allows online vendor
 registration.
- Local List serves Monitor the daily digests for Laurel, Maxwell Park, Redwood Heights, and Allendale list serves. Post as needed in reply to LDA related issues and submit posts in promotion of Laurel events, activities, new businesses, and business announcements.

PRINT ADVERTISING

- Actively work to position Laurel for positive press in area media outlets. Achieved front
 page coverage in the Montclarion on multiple occasions, items were also covered in the
 Oakland Tribune.
- District Marketing Campaign promoted the Laurel District and its events and local businesses through facebook and instagram. Print advertising was placed in East Bay publications and outdoor billboards.

PROPERTY IMPROVEMENTS (SOBO)

SECURITY

- Working with OPD to mitigate excess vehicle traffic speeds along MacArthur Blvd.
 Working with the mother of a young man lost in a traffic fatality to create a permanent memorial, bringing awareness to the dangers of street racing.
- Worked with City of Oakland Staff to implement near term safety measures at (3) unprotected intersections along MacArthur.
- The Laurel District Association works through a technology application as a direct tool for communication and documentation of security staff.
- Handling Community Concerns The Laurel District Association acts as a community
 liaison to property owners for assistance with business attraction and/or property sale.
 The City of Oakland Planning Department works closely with the LDA when reviewing
 applications. Formal board positions of support for well-designed projects help ensure
 projects keep moving and the district vision of growth is achieved. The LDA often works
 to assist in monitoring problem properties in support of the property owner, helping to
 prevent incidents of illegal dumping, vagrancy, and vandalism and theft.

CAPITAL IMPROVEMENTS

- The LDA installed additional decorative lighting for year round ambiance and improved visibility after dark.
- Funded year 2 of a facade improvement matching grant program. Funds granted to nine tenants or property owners with structures in the most need of improvement or need for improved signage. Funds are also used for exterior security camera installations.

MAINTENANCE AND LANDSCAPING

- Inventoried and coordinated the addition of 30 murals from four artist teams on the sidewalk planters along MacArthur.
- Coordinated the repainting of the Laurel columns at the gateways to the district.
- Coordinated district wide sidewalk steam cleaning with identification and focus on "hotspots."
- Partnership with Mills College Masters program to develop guidelines and outreach plan for the implementation of traffic calming measures. Currently underway.
- Supported (3) mural installations in partnership with Visit Oakland and the Center for Biological Diversity, along with the neighborhood group the Laurel Village Association.
 Partnered with a Laurel business owner and Oakland high school students as artists on the project. Hosted dedication ceremony to celebrate the District and the message of the mural.
- Worked closely with subcontractors and service providers (Peralta, Urban Shield, First Building Maintenance, City of Oakland) to ensure high-quality deliverables on core services and contracted responsibilities. Reviewed all existing contracts with a performance assessment for continuous quality improvement and adaptation to current district needs.
- Facilitating impacts on surrounding businesses of a new Development Project. Helping ensure the planned addition of 4,000 square feet of new retail space at Brown and MacArthur Blvd.

ORGANIZATION

MERCHANT TRAININGS AND COMMUNICATIONS

- Monthly Merchant Meetings The LDA continues to conduct monthly Board meetings and assist in forming an active Merchants Association.
- Implemented the recommendations from a strategic planning consultant for early steps toward the long term LDA strategic plan. Currently underway.

- Responsiveness to Board Direction Prepare and properly notify board meeting with appropriate guest coordination and supporting materials. Finalize and post meeting minutes as submitted by Secretary Wong-Lam. Ensure LDA is in compliance with the Sunshine Ordinance and Brown Act.
- Attending community meetings and building/maintaining positive, collaborative relationships with neighborhood associations (Laurel Village Association, Redwood Heights Neighborhood Association, Beat 25Y Crime Prevention Council, Maxwell Park Neighborhood Association).

COMMUNITY ENGAGEMENT

- Community Collaborations Assisted with the outreach and connectivity to property owners throughout the BID renewal process.
- Expand salesforce database of businesses and property owners for improved communication through a stakeholder newsletter.
- Attend monthly BID managers meeting, actively supporting the coordination of best practices and improved access to City staff and resources.

III. Improvements and Activities to be Provided in Calendar Year 2018:

DISTRICT IDENTITY

Facebook Marketing and New Website

- Continue Online Engagement Maintain 2 Facebook accounts, updating daily with photos, features, and discussions. Enlist more merchants to utilize the "Laurel District Association" page as a direct-marketing.
- Tie Facebook marketing to business attraction strategies.
- Enhance "Business Opportunities" listings on our website.

Print Advertising

Maintain current print advertising output.

Business Directories and Business Promotions

 Continue distribution of Laurel business directories and marketing of district businesses locally and throughout greater Oakland.

Street Banners

Maintain rotation of two newly created banner sets.

Public Events

Continue the annual Laurel Street Fair, Halloween, Lunar New Year Lion Dancing,
 Monthly Makers Market, and Laurel Outdoor Movie Event Series.

Increase the attendance at the Laurel Street Fair.

Laurel Block Captains

 Expand and Support the active participation of Laurel business owners to improve the safety and cleanliness of the commercial district

PUBLIC RIGHTS OF WAY (PROW)

Maintenance and Landscaping

Maintain the Maintenance and Landscaping Program.

Capital Improvements

- Façade Improvements Continue to assist and facilitate façade improvement projects on the commercial corridor with a second round of facade improvement matching grants.
- Leveraging City Resources Seek ways for existing efforts (Laurel Design Guidelines, Litter Studies, Business Attraction Studies, etc.) to be implemented and supported by the City in zoning and business attraction efforts.
- Continue to share Design Guidelines with prospective and existing business and property owners.

Security

- Maintain the Laurel Security Ambassador Program, security hours, and efforts.
- Work with property owners and merchants to enhance existing security camera coverage in high-crime areas.

ORGANIZATION

Merchant Trainings and Communications

 Conduct quarterly merchant meetings, consisting of news updates, event scheduling and planning, security trainings, and specialized online marketing training.

Community Engagement

- Continue to Present Online and Neighborhood Surveys
- Coordinating Volunteers and staff for Business Attraction
- Continue relationships and projects with Mills College Public Policy Department, Laurel Village Association.
- IV. An Estimate of the Cost of Providing the Improvements and the Activities for Calendar Year 2018:.

See attached budget for details.

V. Method and Basis of Levying the Assessment

- The method of levying the assessment has not changed from the adoption of the original ordinance - Laurel Business Improvement District 2017.
- Assessment Increase of 5%: Pursuant to the City Council Resolution 85682 dated July 7, 2015 and the City of Oakland's Management District Plan provide that the LDA Board of Directors, acting as the Laurel BID Advisory Board, has the option to recommend an increase to assessments annually up to 5% from the previous year's assessment. The LDA Board of Directors is recommending a 5% assessment increase to the fiscal year 2018-2019 assessment subject to Oakland City Council approval. The proposed increase is needed do to increasing costs of core services including maintenance and security, along with rising materials costs.

VI. Surplus or Deficit Carried Over From a Previous Fiscal Year. 2017

There was no surplus or deficit carry over from a previous fiscal year.

VII. Contributions from other sources.

See attached budget for details.

laurel	Business Improvement [District						
	Proposed Annual Budget by Category							
	Calendar Year 2018							
Воа	Board Approved August 21, 2017							
Revenue								
Assessment Revenue 100% Collection	188,662.00							
Carry Forward	\$0							
Non-BID Income to Cover District General Benefits -								
From donations to the 501ciii	\$5,660							
Assessment Revenue 94% Collection	\$177,342							
Total Income	\$183,002							
Expenses								
Category of Special Benefit Service	Estimated Percentage	Estimated Amount						
PROW/ SOBO (Public Rights Of Way)	37%	\$67,711						
DISI (District Identity)	35%	\$64,051						
Organization	25%	\$45,751						
Reserve	3%	\$5,490						
Total Expenses	100%	\$183,002						

3-1 COMMUNITY & ECONOMIC DEVELOPMENT CMTE.

JUL 1 7 2018