Health and Housing

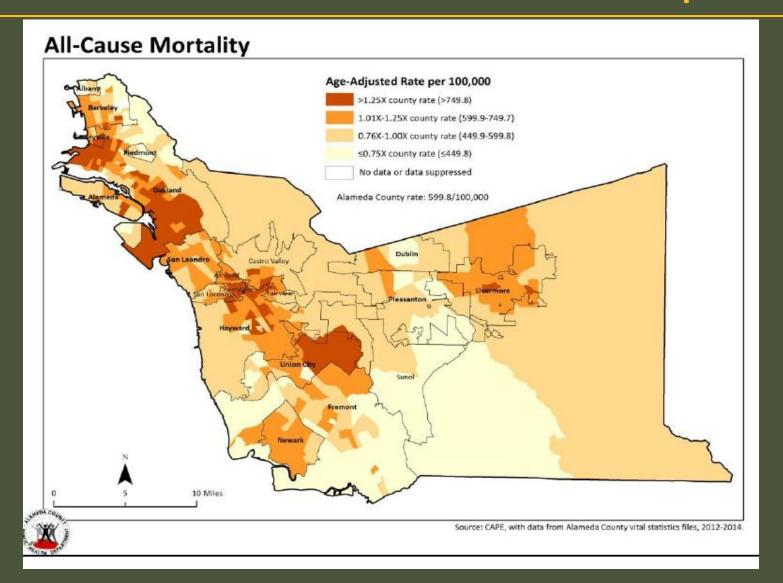
Presented by:

Muntu Davis, MD, MPH
County Health Officer and Public Health Director
Alameda County Public Health Department

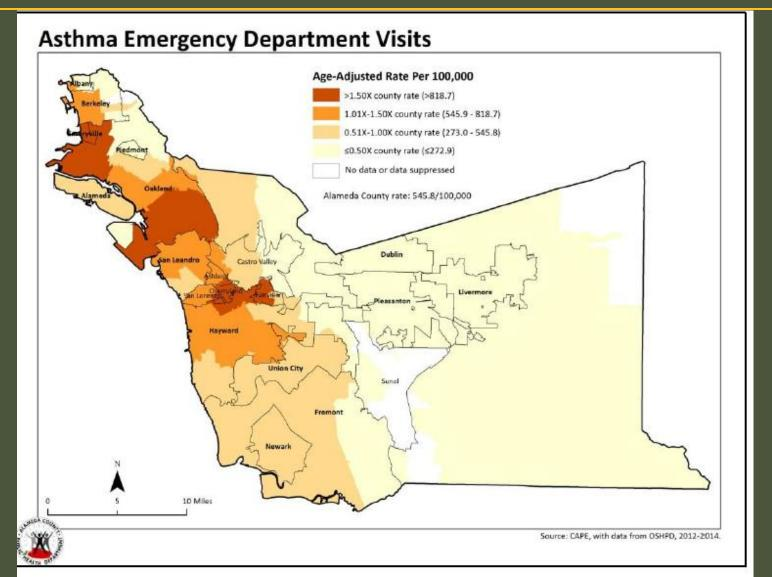
January 24, 2016



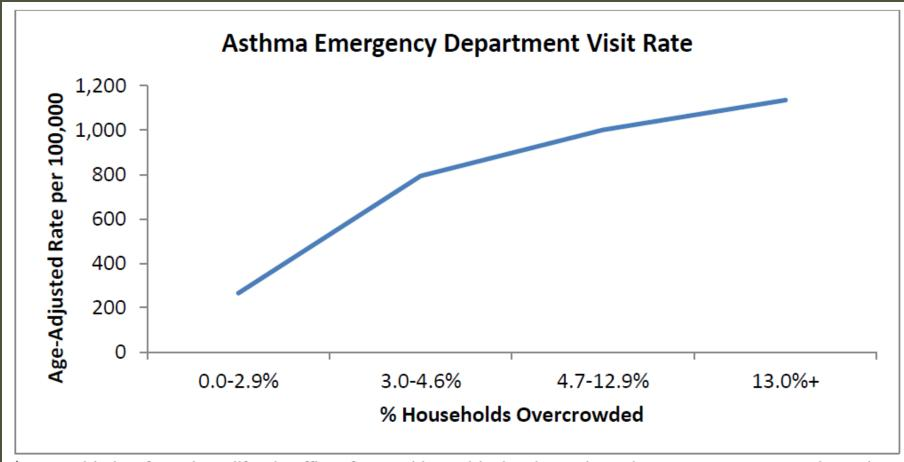
Concentrations of Health Inequities



Asthma Emergency Room Visits



Housing affordability impacts health



^{*}CAPE, with data from the California Office of Statewide Health Planning and Development, 2012-2014, and American Community Survey 2014 5-Year Files

A Case Study



- Young child with extreme asthma admitted to Emergency Room several times in past year
- Heavy mold found in bathroom due to pressurized water leak, improper construction of tub enclosure, and lack of ventilation
- Bathroom repaired. Child has had no asthma attacks since soon after the repair

Code Complaints and Asthma Cases by City Council Districts

District	Representative	CH- INSP	CO- INSP	Health and Occupied Blight Inspections	% of total inspections	Asthma Start Cases	% of total Asthma Start Cases
1	Dan Kalb	24	2,234	2,258	11%	38	6.20%
2	Abel Guillen	30	2,444	2,474	13%	56	9.14%
3	Lynette Gibson McElhaney	45	2,534	2,579	13%	86	14.03%
4	Annie Campbell Washington	21	2,762	2,783	14%	51	8.32%
5	Noel Gallo	31	2,947	2,978	15%	99	16.15%
6	Desley Brooks	35	3,222	3,257	17%	144	23.49%
7	Larry Reid	31	3,319	3,350	17%	139	22.68%
Total		217	19,462	19,679		613	

Public Health Housing Survey

Public Health (ACPHD) staff (n = 188) and Behavioral Health Care Services (BHCS) staff & contractors (n = 167)

What housing issues are your clients or residents you work with	BHCS	ACPHD
facing? (check all that apply)	(n = 72)	(n = 93)
Raised rents and/or unaffordable housing	93.06%	88.17%
Can't find housing (e.g. discrimination, landlords not	91.67%	81.72%
accepting vouchers, no available units)		
Eviction (at risk of being evicted or already evicted)	86.11%	72.04%
Dilapidated conditions (e.g. mold, vectors, lack of heat,	75.00%	58.06%
repairs not done)		
Displacement (e.g. people moving from their neighborhoods	69.44%	68.82%
due to housing issues and/or rising housing costs)		
Other	45.83%	27.96%



Residents Residents