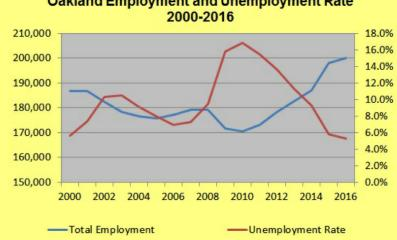


### Employment

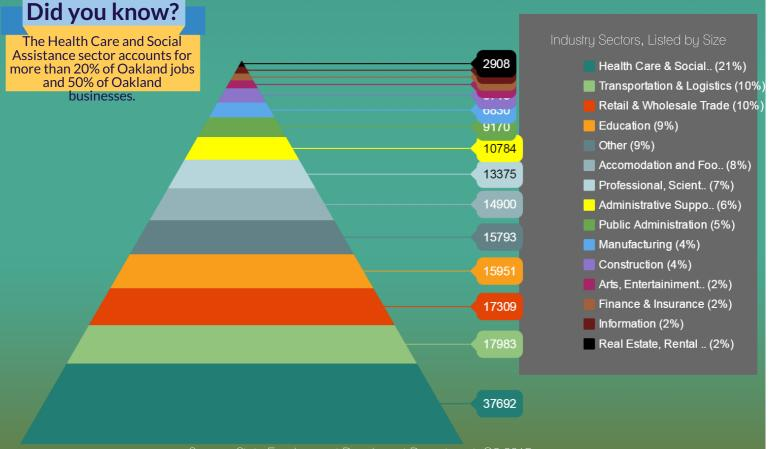
**Unemployment Rate** 5.3% Last Year: 6.3%

Employment 200,200 Last Year: 196,300



# **Oakland Employment and Unemployment Rate**

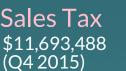
### 2015 Jobs by Industry Sector



Source: State Employment Developent Department, Q2 2015. Other Services includes Agriculture, Mining, and Management of Companies

## Quarterly City Revenues





Real Estate Transfer Tax \$19,634,815



### City Revenue Streams, 2013-2016



Real Estate Transfer Taxes and Transient Occupancy Taxes, which are based on hotel occupancy, have been rising overall for the last few years. Sales taxes are also on the rise, but recent gains have been offset by the low cost of fuel.

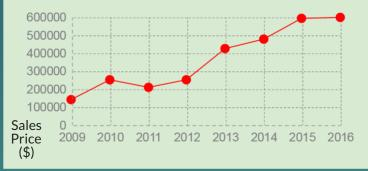
Due to the time needed for state collection and analysis, Sales tax reporting received this quarter reflects spending during the previous quarter (Q4 2015.) Additional City Revenue sources, such as Business and Property Tax, are reported annually at the close of the Fiscal Year.

#### Sales Tax Revenue by Source Restaurants (17%) 17% 17% Consumer Goods (15%) Business/Industry (10%) Fuel (9%) Countywide Pool (14%) Bldg/ Construction (9%) Food and Drugs (9%) 9% Autos/Transportation (17%) 15% In 2014, 19% of Oakland's sales tax revenue came from fuels. While sales taxes overall have gradually increased, the portion from fuel 10% sales has dropped to 9% in Q1 2016. 14% 9%

Sources: City of Oakland Revenue Department, HdL Companies

## <u>Residential Real Estate</u>

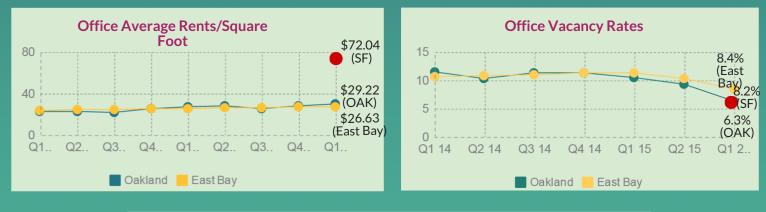




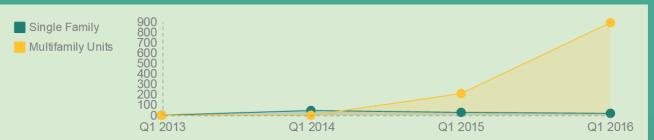


## Commercial Real Estate

Industrial Vacancy: 2.9% Rent/square foot: \$8.25 East Bay: 4.9%, \$9.68 Office Vacancy: 6.3% Rent/square foot: \$ 29.22 Downtown:: 4.9%, \$37.04 East Bay: 8.4%, \$26.63 Retail Vacancy: 2.9% Rent/square foot: \$29.62 East Bay: 3.6%, \$24.00



### **Building Permits**



### Development Pipeline

Per the April 2016 Major Development Projects List



17,231 Units in Pipeline 1,900 Units Under Construction 10,323 Units Approved



3,388,495 Square Feet in Pipeline 695,591 Square Feet Under Construction 2,368,187 Square Feet Approved

Sources:HdL Companies, Zillow, CoStar Market Analystics, City of Oakland Planning & Building Department. Dashboard Compiled by Economic and Workforce Development Department. Contact: mraya@oaklandnet.com