

Service Expansion Plan (SEP) City of Oakland November 3, 2015



Budget - Alameda County

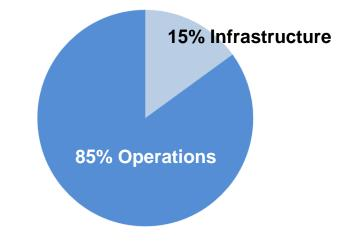
Measure **BB**

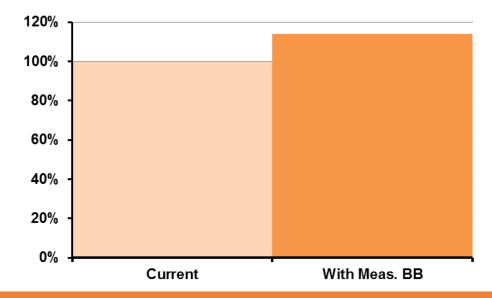
15% Infrastructure

- Capital projects
- State-of-good-repair

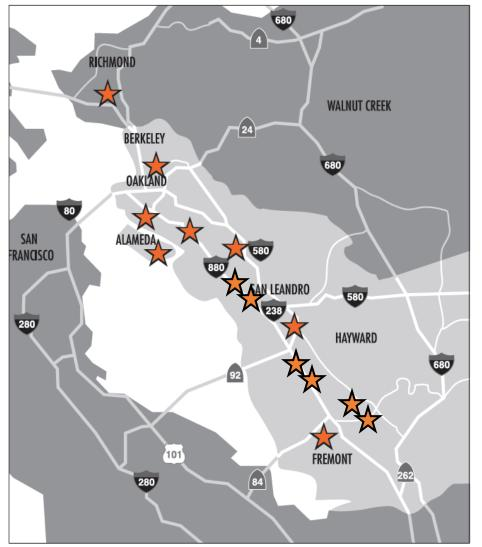
85% Operations

- Up to \$24 million/year
- 14% more service
- 2009 service levels





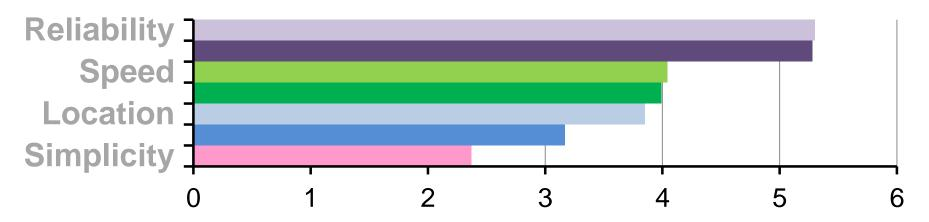
Public Involvement



- Surveys distributed at focus groups
- Small group exercises and brainstorming
- AC Transit developed route proposals based on surveys results and discussion
- Feedback on proposals solicited online and at meetings with community-based organizations
- Planners reviewed comments for each new proposal and modified accordingly
- Final proposals presented to City Councils and Board of Directors
- Public hearing November 11, 2015

Survey Results

What do you value most about transit?





Survey Results

Existing

Plan ACT



Goals

Fill in the grid.

• <u>Increasing frequency</u>, especially midday, evenings, and weekends

Get you where you're going.

• Extend lines to major destinations

Improve performance.

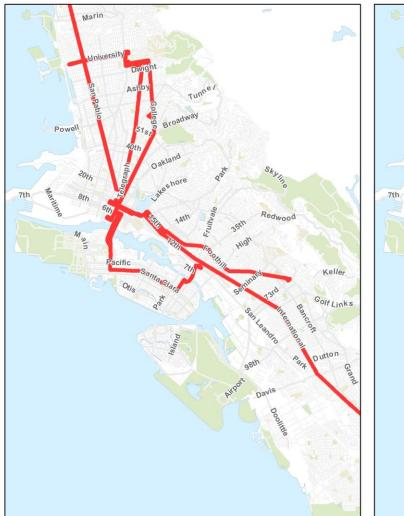
- Adjust routes to <u>reduce delay</u>
- <u>Maximize resources</u> like Road Supervision and restroom facilities by terminating in common locations

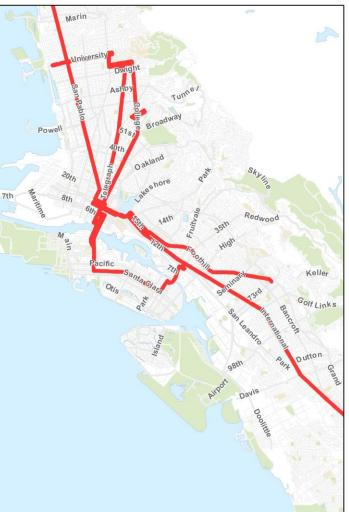


OVERVIEW OF NETWORK IMPROVEMENTS









Bus every... 10 – 12 min









Bus every... 10 – 12 min 15 min



Plan ACT

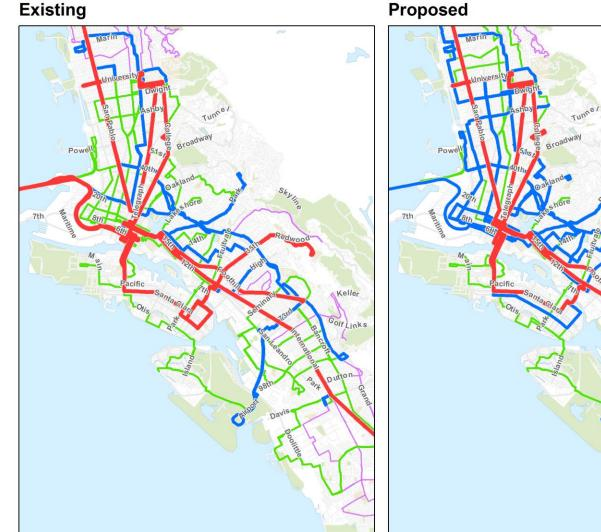






Bus every... 10 – 12 min 15 min 20 – 30 min





Bus every... 10 – 12 min **15 min** 20 – 30 min 40 – 60 min

Skyline

Keller

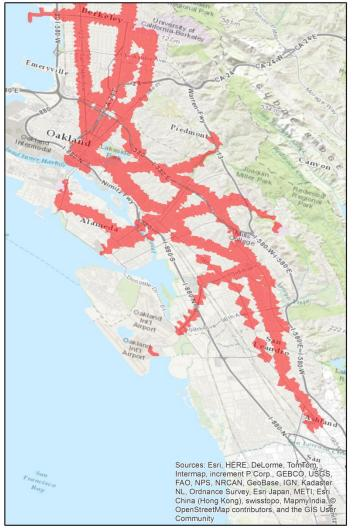
GolfLinks

S:\Research\GIS\GIS Projects\COA Outreach 2014\4 - Round 2 Outreach\3 - MXD Maps\Before-After Route Comparisons.mxd

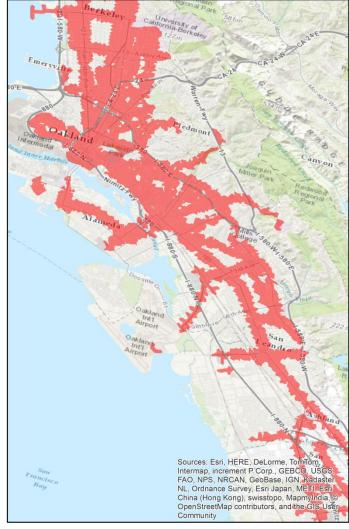


Accessibility

Existing



Proposed



+ 16% More Jobs + 35% More Residents Near Frequent Service*

Within ¼ mile of a bus Every 15-minutes, or better 16 – 20 hours/day

Next Steps

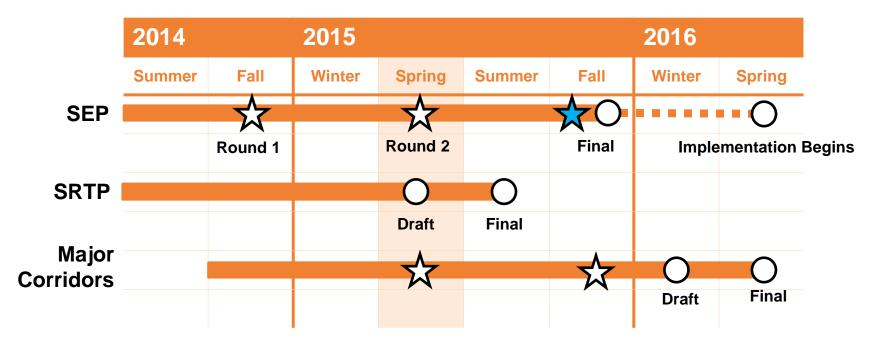
- Finalize implementation Plan by December 2015
 - SEP Requirements
 - 30-40 buses
 - Maintenance and Yard Capacity
 - 160 operators
 - Operational Capacity Considerations
 - Financial Outlook Service-related Capital Contribution and Long-term Financial Projections
- California Environmental Quality Act (CEQA) Analysis by October 2015
- Title VI Analysis by November or December 2015

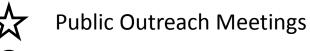


Next Steps

Plan A

- **9/16/15** Set the Public Hearing for 11/11/15
- September October 2015 Conduct Public Outreach for Public Hearing
- **10/14/15** Presentation of SEP Recommendations at Board Meeting
- 10/28/15 Cont'd Presentation of SEP Recommendations at Board Meeting
- **11/11/15** Hold Public Hearing
- 11/11/15 12/9/15 Consider Public Comments Received
- 12/9/15 Anticipated Board Decision on the SEP and Implementation Plan
- March 2016 March 2017 Implementation of SEP





Major Milestones



www.actransit.org/sep

Thank you

