OFFICE OF THE CIT + CLERK

2014 JUN 26 PM 3: 06



AGENDA REPORT

#### TO: HENRY L. GARDNER INTERIM CITY ADMINISTRATOR

FROM: Sean Whent Chief of Police

SUBJECT: Quarterly Report on Crime Trends and Crime Reduction Activities DATE: June 16, 2014

| City Administrator | 0 | Date         | 1  | 1-11 | .11 |
|--------------------|---|--------------|----|------|-----|
| Approval CKC       | M | and a second | 61 | 76/  | 14  |

COUNCIL DISTRICT: City-Wide

#### RECOMMENDATION

Staff recommends that the City Council accept this Quarterly Informational Report from the Oakland Police Department (OPD) on Crime Trends and Crime Reduction Activities, Including the Ceasefire Violence Reduction Strategy, in the City of Oakland.

#### OUTCOME

This informational report is presented to the City Council and the Oakland community to provide an update on crime trends and OPD's crime reduction strategies as of June 2014.

#### **BACKGROUND / LEGISLATIVE HISTORY**

OPD expanded its Ceasefire efforts and investigative capabilities in 2013. This is a quarterly report to inform the Public Safety Committee on the status of OPD's crime reduction initiatives, and to discuss crime trends, OPD's response and crime statistics with assigned Area Commanders.

In 2013, OPD reorganized into a Neighborhood Policing model which included law enforcement accountability distributed into five distinct areas. Each area is commanded by a Captain of Police.

#### ANALYSIS

OPD will provide information regarding the following items:

- Bureau of Field Operations organization
- Ceasefire Violence Reduction Strategy
- Citywide crime

Item: Public Safety Committee July 8, 2014

- Crime by Area Presentations by each Area Commander and Criminal Investigations Commander regarding:
  - Statistics
  - Trends
  - Response

The attached PowerPoint presentation includes a summary analysis of crime statistics, trends and OPD response.

#### **PUBLIC OUTREACH/INTEREST**

This is of public interest as it directly relates to safety within the Oakland community.

#### **COORDINATION**

The Budget Office and the City Attorney's Office were consulted in preparation of this report.

#### SUSTAINABLE OPPORTUNITIES

Economic: There are no economic opportunities identified in this report.

Environmental: No environmental opportunities have been identified.

*Social Equity*: This report provides valuable information to the Oakland community regarding enforcement and crime reduction efforts in their communities.

For questions regarding this report, please contact **Danielle Outlaw**, Deputy Chief of Police, Bureau of Field Operations 2, at (510) 777-8563.

Respectfully submitted,

Sean Whent

Chief of Police Oakland Police Department

Attachment - Crime Stats PowerPoint

Reviewed by: Paul Figueroa Assistant Chief of Police Oakland Police Department

Prepared by: Danielle Outlaw, Deputy Chief of Police, Bureau of Field Operations 2

> Item: \_\_\_\_\_ Public Safety Committee July 8, 2014

1

# Oakland Police Department Report on Public Safety

Presentation to the Public Safety Committee July 8, 2014

### AGENDA

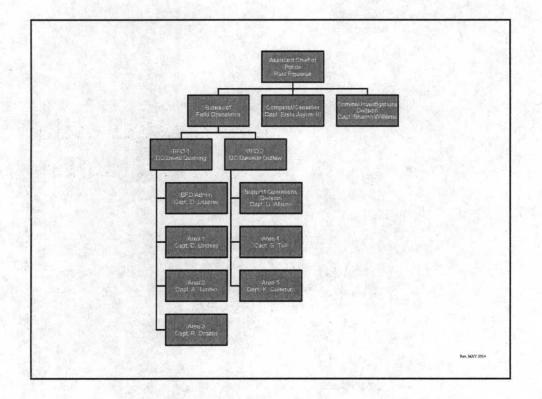
Ceasefire


Summary of Citywide Crime

Oral Presentations by Area Commanders

- Statistics
- Crime Trends
- Response

6/24/2014





2

#### Ceasefire Goals

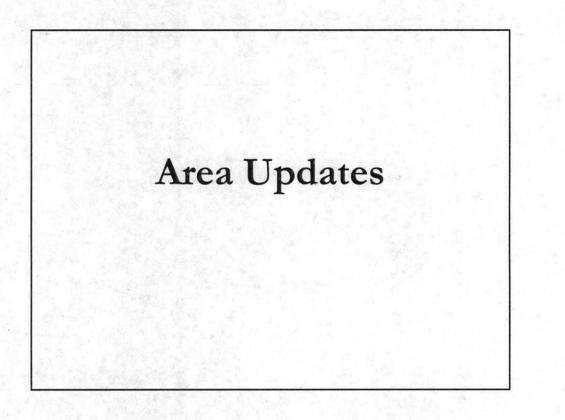
- Reduce shootings and homicides through respectful direct communication and followthrough with those at highest risk of violence.
- Decrease recidivism and incarceration rates of individuals participating in the intervention.
- Strengthen police-community relations.

### Ceasefire Focus on Quality Implementation

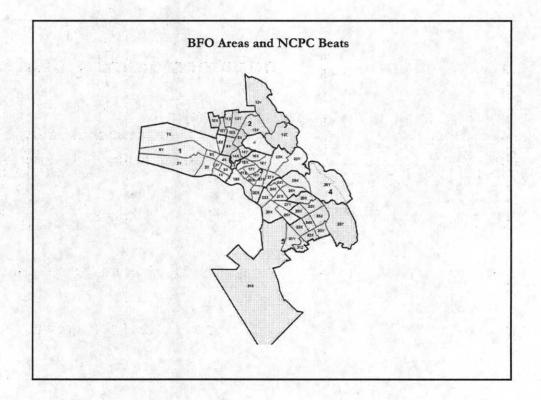
- Call-in completed in March 2014, prior one completed on December 11, 2013.
- Next Call-in scheduled for end of June beginning of July.
- Crime Reduction Team (CRT) dedicated to Ceasefire operations
- Dedicated Ceasefire team focused on strategies
- Weekly Shooting Reviews

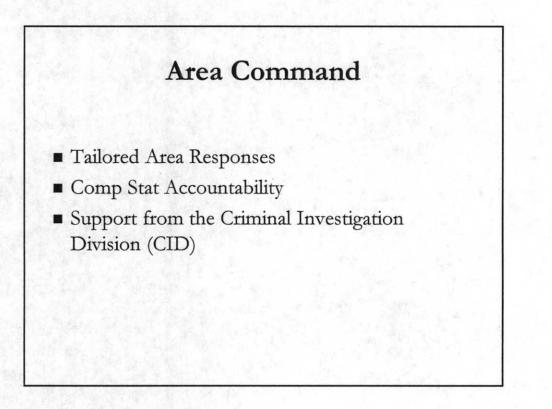
## Ceasefire (Con't) Focus on Quality Implementation

- Partnership with Probation Department strengthened to include more robust Global Positioning System (GPS) monitoring and compliance checks
- Police Legitimacy/Procedural Justice Training has begun.
- Continued strong engagement from community partners.
- All partners heavily involved in violence reduction.



#### 6/24/2014





5

# Year to Date Citywide Crime

| 3YR Avg. |
|----------|
| -14%     |
| -39%     |
| -16%     |
| -28%     |
| -10%     |
| -0.9%    |
|          |
|          |

| Captain Dren                 | non Lin   | dsev    |  |
|------------------------------|-----------|---------|--|
|                              | e 8, 2014 | 3YR Avg |  |
| Murder                       | -30%      | -14%    |  |
| Assault with a Firearm       | 5%        | 3.8%    |  |
| Rape                         | 50%       | 19%     |  |
| Robbery                      | -39%      | -28%    |  |
| <ul> <li>Burglary</li> </ul> | 8%        | 10%     |  |
| Total Part 1 Crime           | -6%       | .29%    |  |

# Trends

- Street level robberies in Chinatown
- Street level robberies in the area of 14<sup>th</sup> and Broadway (Downtown and Uptown)
- Street level robberies around Bart Stations (West/Lake Merritt)
- Auto Burglaries on beats 1, 3 and 4
- Sideshow Market, Wood, Frontage Road

## Area 1 Response

- 24/7 Area of Enforcement Action in both areas
- Partnership with community partners and law enforcement partners (Federal, State and County)
- Creation of a walking and bike patrol unit on Thursday, Friday, and Saturday evenings
- Increased communication with the business community
- Collaboration with Ambassadors, Local Security Agencies

### **Response Efforts**

- Command review of Felony reports to audit initial investigation and direct follow up
- Collaborative efforts with CID to increase intelligence and problem solving
- Collaborative efforts with outside agencies
- Collaborative efforts with Neighborhood Crime Prevention Council (NCPC) Groups
- Meetings with Area 1 Advisory Committee

# Area 1

#### **Robbery Response Efforts**

- Directed Patrols in Hot Spot Areas
- Increased Bicycle patrol, walking, dirt bike
- Use of mobile command post
- Use of Crime Reduction Team (CRT)
- Use of Problem Solving Officers
- Use of Foot Patrol Units
- Multiple robbery arrests in areas of focus
- Identification of known suspects through intel

## Area 1 Burglary Response Efforts

#### Intelligence/data/statistics by Crime Analyst

- Use Crime Analyst to identify specific dates/times/locations of burglaries
  - Auto/Residential/Commercial
- Review/Audit of reports
- Collaborative efforts with CID for follow up/intel
- Area 1 Advisory Committee

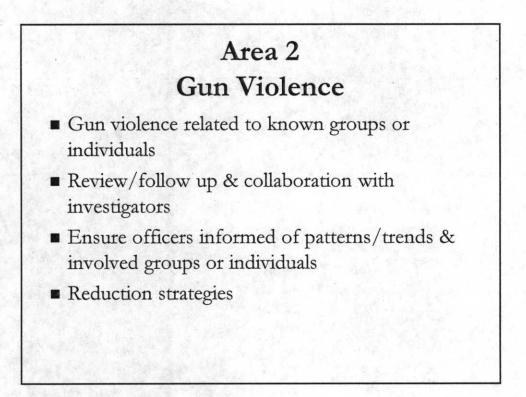
#### Area 1

## **Burglary Response Efforts**

- Deployment of additional resources in targeted areas during peak hours
- Arrest of Criminal violators in specific areas
- Follow up/Target specific individuals on probation/parole
  - Lead to recovery of property/arrest/additional intel
- Collaboration with community groups for crime intel/arrests

# Area 2 Captain Anthony Toribio

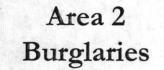
| Jun                                    | e 8, 2014 | 3YR Avg. |
|--|-----------|----------|
| <ul> <li>Murder</li> </ul>             | -30%      |          |
| Assault with a Firearm                 | -32%      | -31%     |
| Rape                                   | -75%      | -2.5%    |
| <ul> <li>Robbery</li> </ul>            | -53%      | -54%     |
| <ul> <li>Burglary</li> </ul>           | -19%      | -12%     |
| <ul> <li>Total Part 1 Crime</li> </ul> | -19%      | -14%     |
|  |           |          |
|  |           |          |



## Robberies

Primary robbery hot spots include:

- Telegraph Avenue corridor
- Adams Point
- Upper North Oakland area
- Robbery patterns and trends
- Reduction Strategies
- Use of Measure Y resources to engage youth offenders



- Points of entry:
  - Residential: Force front door/pry window, unsecured windows during warm weather
  - Auto: Break window
- Primary hotspots
  - Telegraph corridor
  - Adams Point
  - West Grand/Grand Avenue

# Area 2 Burglaries continued

- Newly assigned Burglary investigator
- Use of surveillance cameras
- Education
- Reduction strategies

# Area 3 Captain Ricardo Orozco

| Ju                                     | ne 8, 2014 | 3YR Avg. |
|--|------------|----------|
| <ul> <li>Murder</li> </ul>             | 33%        | 12.5%    |
| Assault with a Firearm                 | -49%       | -2.2%    |
| Rape                                   | 33%        | -6.3%    |
| <ul> <li>Robbery</li> </ul>            | -38%       | -29%     |
| <ul> <li>Burglary</li> </ul>           | -11%       | -13%     |
| <ul> <li>Total Part 1 Crime</li> </ul> | -21%       | -15%     |
|  |            |          |

## Area 3 Trends

- Street level robberies Beats 19 & 21.
- Primary robbery hot spots include
  - Beat 20 & 21

# Area 3 Trends

- Peak hours 3<sup>rd</sup> watch (6:00 p.m. 11:00 p.m.)
- Peak days Monday and Thursday
- Several teams involved in robberies
- Victims generally Asian and Latino
- Victims are generally walking on the street or exiting from cars

#### Response

- Directed patrol, as calls for service allow
- Park marked patrol cars in hot spots
- Officers walking in business districts
- Conduct enforcement operations (undercover)
- Regular briefings with Robbery investigators

# Area 3 Response

- Officers being directed to conduct thorough preliminary investigations
- Command review of robbery reports to audit initial investigations and direct follow up
- Problem Solving Officers (PSOs) conducting follow ups and canvass on robberies looking for additional witnesses and / or video

### Response

- List of Robbery parole / probationers in Area to conduct "check ups"
- Handout robbery prevention flyers in hot spots
- Meeting with Latino and Asian community to help them report crimes

# Area 3 Trends

## Human Trafficking - Prostitution

 Sexually exploited women are generally teens that gather at 16 to 18<sup>th</sup> Avenue and 28<sup>th</sup> Avenue along International Boulevard

6/24/2014

## Area 3

#### Response

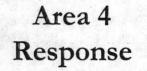
- Conduct Decoy Operations
- Provide handouts on available services
- Directed patrol/Walking when calls for service allow
- Partner with social services agencies to help women victimized by pimps
- Partner with Federal Bureau of Investigations (FBI)/Alameda County Sheriff's Office (ACSO)
- "Dear John" letter writing campaign

| Captain St                   | teve Tu   | 1       |
|------------------------------|-----------|---------|
| Jun                          | e 4, 2014 | 3YR Avg |
| Murder                       | 17%       | -14%    |
| Assault with a Firearm       | -26%      | -56%    |
| ∎ Rape                       | 33%       |         |
| Robbery                      | -29%      | -17%    |
| <ul> <li>Burglary</li> </ul> | -17%      | -16%    |
| Total Part 1 Crime           | -10%      | -6.2%   |

# Trends

#### Human Trafficking - Prostitution

- BEATS 23, 26, 27 (International Boulevard from Fruitvale Avenue to 54<sup>th</sup> Avenue):
  - Sexually exploited women
  - Robberies
  - Burglaries
  - Quality of life issues



- Human Trafficking Operations
  - Rescue underage victims Provide counseling services
  - Target Johns Target pimps
  - "Dear John" letter training
  - Meet with Business Community
  - Joint Operations with FBI

## **Robbery Trends**

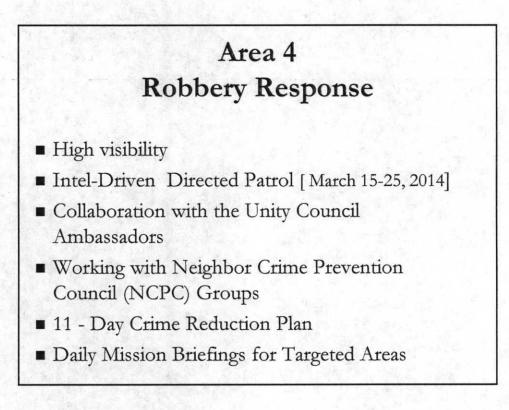
- BEAT 27Y (55<sup>th</sup> & Bancroft/Senior Citizen Facility)
- BEAT 23X (Fruitvale Village and surrounding areas)

# Area 4 Robbery Trends

- Multiple suspects
- Physically searching victims during the robberies
- Where robberies are occurring:
  - Bus stops
  - In front of residences
  - Entering/Exiting vehicles
  - Sidewalks talking on cell phones

# Area 4 Robbery Trends

- Targeted Items:
  - Money
  - Cell phones (iPhones)
  - Gold chains
  - iPads



| Area 5               |
|----------------------|
| Captain Kirk Coleman |

| Jun                          | ie 8, 2014 | 3YR Avg. |  |
|------------------------------|------------|----------|--|
| <ul> <li>Murder</li> </ul>   | -31%       | -36%     |  |
| Assault with a Firearm       | -39%       | -29%     |  |
| Rape                         | -17%       | -27%     |  |
| <ul> <li>Robbery</li> </ul>  | -29%       | -12%     |  |
| <ul> <li>Burglary</li> </ul> | -28%       | -31%     |  |
| ■ Total Part 1 Crime         | -15%       | -8.2%    |  |
|                              |            |          |  |
|                              |            |          |  |

# Area 5 Trends

- Robberies along International Boulevard in Beats 33X and 34X
  - Auto burglaries in 31Y
  - Gang related shootings in identified hotspots

## Response

- Identify root causes of crime in certain areas
- Identify City/Community services that can aid in crime reduction
- Engage Community members to get involved in crime reduction
- High visibility patrols
- Walking/Vehicle stops

# Area 5 Robbery Trends

- Victims waiting at bus stops
- Victims doing construction work on properties
- Victims coming home and entering residence
- Multiple suspects involved in robberies
- Loss is cash, cell phones, jewelry

# **Robbery Response**

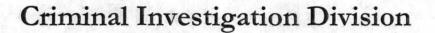
- CRTs with the assistance of Probation and Parole will conduct Probation and Parole Searches
- Deploy the mobile command vehicle in hot spot locations
- High visibility patrols, conduct walking stops and vehicle stops in intel-directed locations

# Area 5 Burglary Response

- Directed patrols in burglary hotspots
- Park marked police cars and mobile command vehicle
- Conduct burglary suppression operations
- Use of electronic billboards in target areas

## Area 5 Shooting Response

- Deploy the mobile command vehicle in hot spot locations
- Continue to work with Measure Y to deploy their resources in Hot Spot locations known for shootings
- High visibility patrols, conduct walking stops and vehicle stops in shot spotter locations
- CRTs will join efforts with Marshalls, FBI, Parole & Probation and conduct weekly operations that focus on shooting hot spots and specific targets



- Re-Organization
- Re-Name Sections
  - No longer Major Crime Section (MCS) 1 or MCS 2
  - Homicide, Robbery, Burglary, and Felony Assault
- Homicide Section is a stand alone section
- Established Ceasefire CRT
- Felony Assault, Gangs and Ceasefire CRT Units in the same section

#### Criminal Investigation Division Current Investigator Staffing

#### Homicide

- 12 investigators including 1 assigned to Cold Case and 2 assigned as Officer Involved Shooting (OIS)/ Level 1 Use of Force investigators
- Robbery
  - 8 investigators including 5 assigned as dedicated Area investigators

- Burglary
  - 4 investigators including 2 assigned as Area investigators
- Felony Assault
  - 5 investigators including two assigned as Area investigators
- Sexual Assault
  6 investigators
- Domestic Violence
   3 investigators

#### Criminal Investigation Division Area Investigators

- Each Area Commander has been assigned dedicated Area Investigators to investigate the crimes in the discipline identified by the Area Commander.
  - Disciplines:
    - Robbery
    - Felony Assault
    - Burglary
    - Sexual Assault

#### Criminal Investigation Division Area Investigators

- Area 1
  - Robbery- Ofc. M. Campos
  - Burglary- Ofc. Q. Johnson
- Area 2
  - Robbery- Ofc. A. Jones
  - Burglary- Ofc. J. Ngo
- Area 3
  - Robbery- Ofc. O. Daza-Quiroz
  - Burglary- Ofc. M. Nguyen

- Area 4
  - Robbery- Ofc. C. Borjesson
  - Felony Assault- Ofc. S. Bang
- Area 5
  - Robbery- Ofc. B. Rivera
  - Felony Assault- Ofc. S. Kim

### Criminal Investigation Division

- CID Training
  - Foundational Investigation Training
    - Institute of Criminal Investigation (ICI) Core Course
    - Behavior Analysis Training Institute (BATI) Interview and Interrogation Course
    - POST Certified Basic Investigators Course
    - POST Certified Search Warrant
  - Various Specialized Training Courses based on investigative assignment

6/24/2014

