City of Oakland and Oakland Redevelopment Successor Agency

City of Oakland, California

Cash Management Report For The Quarter Ended March 31, 2023 Finance Department Bureau of Treasury

> DAVID JONES Treasury Administrator

> > **Investment Staff**

Max Kumar,
Investment & Operations Manager

Jason Lu, Treasury Analyst III



CITY OF OAKLAND CASH MANAGEMENT REPORT FOR THE QUARTER ENDED MARCH 31, 2023

TABLE OF CONTENTS

Cash Management Report

I.	Portfolio Summary	1
II.	Economic Review	2
III.	City of Oakland	4
	Portfolio Review	
	Portfolio Composition	
	Preservation of Capital/Safety	
	Liquidity	6
	Diversity	8
	Derivatives	
	Yield	
	Benchmark Comparison	9
	Valuation and Leverage	10
IV.	City of Oakland Redevelopment Successor Agency Portfolio	11
	Portfolio Review	
	Portfolio Composition	
	Preservation of Capital/Safety	
	Liquidity	13
	Diversity	14
	Derivatives	
	Yield	15
	Valuation and Leverage	16

Appendices

Appendix A – City of Oakland Portfolio Detail for Period Ended March 31, 2023 **Appendix B** – City of Oakland Redevelopment Successor Agency Portfolio Detail for Period Ended March 31, 2023

Attachment A



CITY OF OAKLAND AND CITY OF OAKLAND REDEVELOPMENT SUCCESSOR AGENCY CASH MANAGEMENT REPORT FOR THE QUARTER ENDED MARCH 31, 2023

PREPARED BY THE FINANCE DEPARTMENT BUREAU OF TREASURY

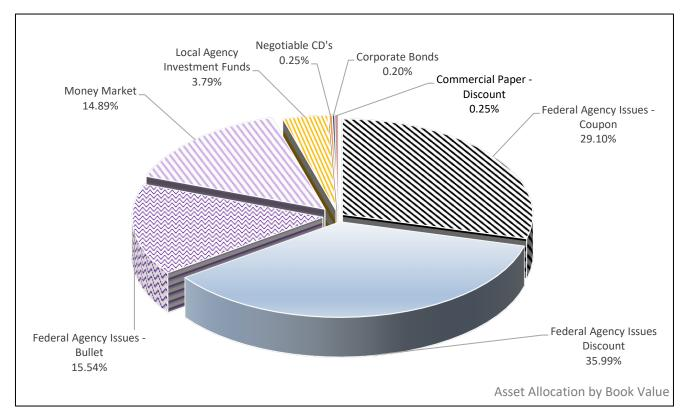
MARCH 31, 2023



City Operating Pooled Portfolio Statistics For the month ended March 31, 2023

Average Daily Balance \$1,974,575,961
Total Earning Quarter \$16,074,504
Month End Yield 3.45%
Average Maturity 255 days
Daily Liquidity 180 Day Liquidity 59.12%

Investments	Par Value	Market Value	Book Value	% of Portfolio	Max %-In Compliance
Federal Agency Issues - Coupon	576,823,333.33	552,753,042.21	576,575,557.08	29.10	100%- Yes
Federal Agency Issues - Discount	737,804,000.00	721,699,074.83	713,013,853.59	35.99	100%-Yes
Federal Agency Issues –Bullet	308,537,000.00	303,064,211.44	307,820,624.27	15.54	100%-Yes
Money Market	295,000,000.00	295,000,000.00	295,000,000.00	14.89	20%-Yes
Local Agency Investment Funds	75,000,000.00	73,988,274.68	75,000,000.00	3.79	\$75M Max-Yes
Negotiable CD's	5,000,000.00	4,982,845.00	5,000,000.00	0.25	30%-Yes
Corporate Bonds	4,000,000.00	3,804,129.04	3,998,071.68	0.20	40%-Yes
Commercial Paper – Discount	5,000,000.00	4,933,455.00	4,928,741.67	0.25	40%-Yes
Total \$	2,002,164,333.33	1,960,225,032.20	1,981,336,848.29	100	



As of March 31st, 2023, the unaudited total cash and investments managed by the City is \$2.33 billion, with \$1.98 billion in City's Operating Pool, \$295.92 million in City Restricted Trust Funds and \$51.82 million cash held at bank.

CITY OF OAKLAND AND OAKLAND REDEVELOPMENT SUCCESSOR AGENCY CASH MANAGEMENT REPORT FOR THE QUARTER ENDED MARCH 31, 2023

I. ECONOMIC REVIEW

MARKET OVERVIEW

Inflation has been the U.S economy's biggest issue since the pandemic as the cost of living is running near its highest levels in 40 years. The Federal Open Market Committee ("FOMC") approved a 0.25% interest rate hike in March 2023, bringing the federal funds rate to a range of 4.75%-5.00%, the highest level in last 15 years. FOMC has been approving consecutive interest rates increases totaling 0.60% in the first 3 months of this year. FOMC is expected to increase interest rates and keep the interest rates high until inflation is at policy goal of 2%. The policy is also likely in response in the highest inflation levels in 40 years for consumer prices.

The U.S. economy increased less than expected in the first quarter of 2023, even as FOMC continues to increase interest rates to tame inflation, however jobs market and inflation remains strong, even though there are signs of weakening demand. According to the U.S. Department of Commerce, Real Gross Domestic Product (GDP) – the output of goods and services produced by labor – increased at an annual rate of 1.1 percent in the first quarter of 2023. Economists surveyed by Dow Jones expected an increase of 2.0 percent. The Real GDP had increased 2.6 percent in the fourth quarter of 2022 and increased 3.2 percent in third quarter of 2022. The increase in real GDP reflected increases in private inventory investment, consumer spending, federal government spending, state and local government spending, and nonresidential fixed investment that were partly offset by decreases in residential fixed investment and exports.

The U.S. economy met expectations for the number of jobs in March 2023, but showed signs of a slowdown. According to the Bureau of Labor Statistics, Nonfarm payroll increased by 236,000 jobs in March 2023, after increasing by 326,000 jobs in February 2023. Economists surveyed by Dow Jones were expecting an addition of 238,000 jobs. The unemployment rate in March dropped to 3.5% in March 2023 as labor force participation increased to its highest level since pre-Covid. The biggest jobs gains were in the leisure and hospitality sector adding 72,000 jobs, followed by 50,800 jobs created in health care sector. Average hourly wages increased 0.3% in March 2023 and still up 4.2% year over year.

U.S. consumer spending was unchanged in March 2023, preparing for another rate hike and contributing to expectations for a 2023 recession. The Bureau of Economic Analysis reported that real consumer spending, which accounts for almost 70 percent of the economy, decreased 0.1 % in March, after increasing 0.1% in February 2023. Consumers spent less as they are tapping into their savings and credit cards to maintain the high inflation costs. Economists polled by Reuters forecasted a spending decrease of 0.1%.

Inflation was slowed down in March, as the Federal Reserve's interest rate increases show more impact. According to the Labor department, the consumer price index, which measures the cost of broad basket of goods and services, increased 0.1% in March 2023, against the Dow Jones economic estimates. CPI has increased 5% since last March. While excluding food and energy prices, core CPI has increased 0.4% in March and up 5.6% since last year. Drop in energy costs mostly contributed to keeping inflation in check, while food prices were up 0.3% and shelter prices

were up 0.6% in March. Despite slight inflation moderating, it remains well above the 2% inflation goal.

The Federal Reserve's preferred inflation measures continued on in March as consumer spending rose, despite policymakers wanting to further scale back the pace of interest-rate hikes. The personal consumption expenditure (PCE) price index excluding food and energy increased by 0.3% in March 2023, meeting Dow Jones survey of estimates. Including food and energy, the PCE index rose 0.1%. In 12 months through March 2023, core PCE index has increased 4.6%, down from 4.7% in February 2023. The core PCE is closely watched as the measure takes into accounts changing consumer behavior, such as substituting lower price goods for higher priced items. The core PCE is the Federal Reserve's preferred inflation measure and has a 2 percent target.

U.S. consumer confidence increased more than expected in March 2023, despite turmoil in banking. The Conference Board, a non-profit business and research group organization, reported that its index of consumer confidence increased to 104.2 in March 2023 from 103.4 in February 2023. Consumer spending and economic growth will likely continue facing strong opposition from inflation and rate hikes, however the confidence in banks remained to help consumer confidence.

Consumer spending came in below expectations as the banking crisis fueled recession fears alongside smaller tax returns. The U.S. Commerce Department reported retail sales decreased by 1.0% in March 2023, more than the expected 0.4% decline. Excluding autos, sales decreased 0.6% from last month. Retail sales has increased 2.9% from a year ago.

- U.S. manufacturing activity slowed heavily in March 2023, as weakening demand amid higher borrowing costs pushed the measure of prices by factories for inputs to the lowest level in nearly 3 years, a sign that inflation is easing. The Institute of Supply Management (ISM) said its manufacturing index decreased to a reading of 46.3 in March 2023, from 47.7 in February 2023. Any number above 50% signals expansion in the manufacturing economy, which accounts for 11.3% of the U.S economy. Economists polled by Reuters had forecasted the index to decrease to 47.5.
- U.S. producer prices fell sharply in March 2023, amid falling gasoline prices, a sign that inflation might have peaked however still higher that FOMC inflation goal of 2%. The Labor Department reported that its producer price index (PPI) for final demand decreased by 0.5% in March 2023, unchanged from February 2023. A Survey of Dow Jones had estimated the PPI to be unchanged. Excluding food, energy and trade services, the index increased 0.1%. In the 12 months through March 2023, the PPI increased 3.6% percent.
- U.S. import prices fell more than expected in March, a sign that inflation pressures are subsiding. According to Labor Department, import prices decreased by 0.4% in March 2023, after import prices had decreased 0.2% in February 2023. Economists surveyed by Reuters had forecasted import prices to decrease by 0.1% percent. In the 12 months through March 2023, import prices decreased by 4.6%, suggesting the fight against inflation is still going on.
- U.S. homebuilding decreased in March 2023, as permits for future construction rise, offering some hope for the depressed housing market. The Commerce Department reported Housing Starts decreased 0.8% to a seasonally adjusted annual rate of 1.42 million units in March 2023. Economists polled by the Wall Street Journal forecasted starts to decrease to an annual rate of 1.432 million units. The Commerce Department also reported that single family homebuilding, which accounts for the largest share of the housing market, increased by 2.7 percent in March 2023, as housing market remains volatile. The rise was mainly in the presence of more positive economic news and lower mortgage rages. Permits issued fell 8.8% in March, following two months of gains.

The U.S. existing home sales fell in March 2023, as home buyers struggle with affordability as mortgage rates have increased again. The National Association of Realtors reported its index of

existing home sales decreased by 2.4% in March to a seasonally adjusted annual rate of 4.44 million homes in March. Existing home sales count is down 22% compared to March 2022.

INTEREST RATES

During the first quarter, the FOMC, met on February 1st and March 22nd and increased the funds rate by 0.25% in February meeting and 0.25% in March meeting, to leave the federal funds rate range to 4.75-5.00%. In addition, FOMC will continue reducing its holding of Treasury securities and agency debt and agency mortgage-backed securities as part of reducing the size of Federal Reserve's balance sheet.

FOMC is poised to keep increasing federal funds rate to further stabilize price pressures, in order to attain a stance of monetary policy that is sufficiently restrictive to return inflation to 2 percent over time. The FOMC indicated the path of the economy is still highly uncertain due to the invasion of Ukraine by Russia which has caused tremendous human and economic hardship. The Federal Reserve is prepared to use its full range to tools to ensure that there is liquidity in the market, that is to support the flow of credit to households and businesses. FOMC is willing to accommodate policy, so inflation can moderately exceed 2 percent.

The FOMC has reflected that some financial conditions have improved by policy measures implicated by Federal Government and Federal Reserve, however U.S economic uncertainty remains, amid elevated inflation and supply and demand imbalances. The FOMC committee expects to change this target range until it is confident that the economy has weathered recent events and is on track for its maximum employment and price stability goals.

II. CITY OF OAKLAND

PORTFOLIO REVIEW

The City's Operating Pool Portfolio balances increased from \$1.94 billion as of December 31, 2022, to \$1.98 billion as of March 31, 2023. This net balance increase was mainly due to the following: receipt of \$49.59 million in business taxes revenues, receipt of \$68.48 million in property tax revenues, offset by debt service payments of approximately \$80.52 million. The remaining balance increase of approximately \$2.45 million is due to receipt of other revenues, such as Sales Tax offset by operational expenses such as payroll and vendor payments.

PORTFOLIO COMPOSITION

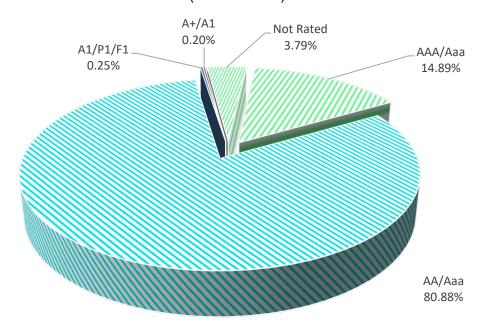
The Portfolio continues to comply with all provisions of the City's adopted Investment Policy for Fiscal Year 2022-23, including compliance with applicable local ordinances and resolutions such as Nuclear Free Zone, Linked Banking, Tobacco Divestiture, Fossil Fuels, and Guns/Ammunition.

The following discussion addresses the City's operating pool portfolio characteristics in terms of the Investment Policy's four objectives: safety, liquidity, diversity and return. Portfolio detail for each month of the current quarter is attached to this report.

<u>Preservation of Capital/Safety.</u> In the chart below, the City's holdings are depicted by credit rating category as of March 31, 2023. Approximately 80.88% of Operating Pool investment were rated in the AA/Aaa category while 14.89% in AAA/Aaa, 3.79% primary unrated holdings represent the Fund's investments in the Local Agency Investment Fund ("LAIF"), 0.25% in the A1/P1 category and 0.20% in A1/A category. On August 6, 2011, the government agencies were downgraded by Standard and Poor's Rating Agency to AA+ from AAA. Moody's Investors' Service and Fitch Ratings continue to maintain AAA rating for government agencies.

The City's Investment Policy for FY 2022-2023 does not have a rating criteria level for government agencies.

City of Oakland Operating Pool Portfolio Credit Quality (As of 3/31/23)



<u>Liquidity.</u> Liquidity continues to be a primary objective when making investment decisions for the Operating Pool portfolio. With ongoing capital projects at the Port and within the City, and to ensure that sufficient liquidity is available to meet day-to-day expenditures, the City maintains a sufficient "cushion" in money market funds to meet unanticipated project expenditures.

Debt service payable from the City's Operating Pool for the Port and the City for the six months following March 31,2023 is approximately \$206 million. Consequently, staff will continue to invest in short-term instruments and money markets as investment tools to maintain adequate short-term liquidity.

Investments maturing over the next six months are as follows:

Days	Amount(s)	Percent
0-30	\$ 525,536,000	26.25%
31-180	\$ 648,055,000	32.87%
Total	\$1,183,591,000	59.12%

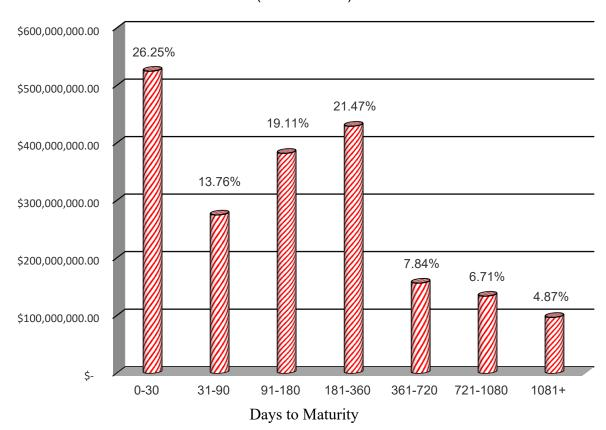
Investments maturing within 180 days include \$75 million in LAIF and \$295.00 million in money market funds, both of which are considered to have a one-day maturity due to the ability to withdraw funds daily.

Five Year Historical Portfolio Balance: Listed below is the balance for the operating pool portfolio for each of the last 5 years.

Year	Amount	Percent Increase/Decrease From Prior Year
March 2023	\$1,981,336,848	12.63%
March 2022	\$1,759,199,647	22.85%
March 2021	\$1,431,937,620	8.22%
March 2020	\$1,323,147,245	15.09%
March 2019	\$1,149,636,063	

The following graph depicts the Operating Pool Portfolio by dollars invested and the percentage in each maturity range as of March 31, 2023.

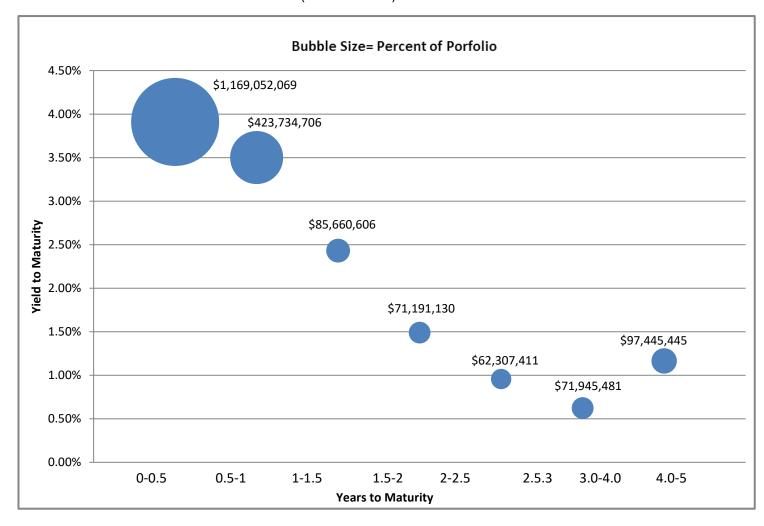
City of Oakland Operating Pool Portfolio Maturity (As of 3/31/23)



The following graph depicts the Operating Pool Portfolio by yield to maturity vs time to maturity, this indicates that higher percentage of portfolio is invested in front end of the yield curve to meet daily liquidity needs.

City of Oakland Operating Pool Yield to Maturity

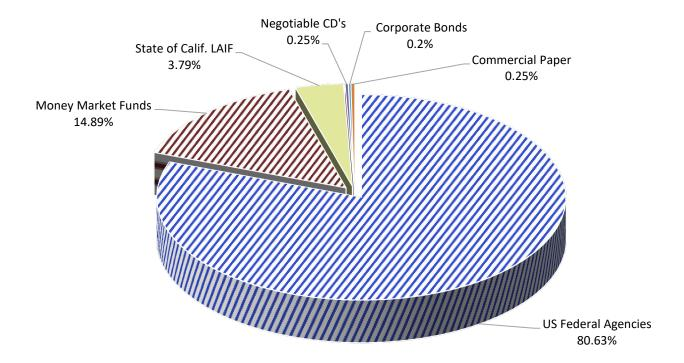
(As of 3/31/23)



<u>Diversity.</u> To reduce the risks of investing, the portfolio is diversified among a variety of financial instruments, as depicted by the following chart. In addition to limiting the types of investments permissible in any one category as outlined in the Investment Policy, no more than 5% of the total cash portfolio may be invested in any one issue. This single-issue provision does not apply to money market funds or to LAIF, as they each are backed by a large portfolio of highly diversified assets.

City of Oakland Operating Pool Portfolio Diversity

(As of 3/31/23)



<u>Derivatives.</u> The Operating Pool Portfolio contained no derivative instruments (interest rate swaps, futures, or options) during this reporting period.

<u>Yield.</u> Total interest earned for the quarter ended March 31, 2023, was approximately \$16,074,504. The effective rate of return on total assets in the Operating Pool Portfolio for month-end March 31, 2023, was 3.45% as compared to 2.79% for December 31, 2022. It continues to be the City's practice to hold investments to maturity rather than to sell. The primary investment objective of the City for the portfolio is to maximize safety, liquidity, and return in that respective order.

Comparative yields for the quarter are shown below.

City of Oakland Operating Pool Comparative Annualized Yields

(As of 3/31/23)

As of Month-end	1-year Govt. Agency	LAIF ¹	City of Oakland Operating Pool	Alameda County Pool ²
January 2023	4.66%	2.43	3.12%	1.86%
February 2023	5.03%	2.62	3.42%	2.36%
March 2023	4.63%	2.83	3.45%	1.91%

¹Effective monthly average return.

Benchmark Comparison:

The effective rate of return on total assets in the Operating Pool Portfolio for the month ending March 31, 2023, was 3.45 percent. The City's Operating Pool Portfolio had under-performed the 1-year government agency which yielded a rate of 4.63 percent, as the 1-year government agency yield has already priced in future interest rate expectations. The City's Operating Pool Portfolio outperformed the Local Agency Investment Fund ("LAIF"), which ended the month at 2.83 percent.

The Alameda County Pool had a preliminary accrual basis rate of return for March 2023 of 1.91 percent. The Alameda County Pool had a Portfolio of \$9.17 billion with 461 days to maturity, meanwhile the City's Operating Pool had an accrual rate of return of 3.45 percent for March 2023. The City Operating Pool had a Portfolio of \$1.98 billion with 255 days to maturity.

As of March 31, 2023, the City Operating Pool's average days-to-maturity (ADM) was 255 days versus LAIF's average days-to-maturity (ADM) was 275 days.

The performance comparison to LAIF must be considered in light of LAIF's historical tendency to lag market changes in both rising and falling interest rate environments. The City does not actively sell securities in the portfolio to take advantage of cyclical swings in the market, which could result in the loss of principal. The primary investment objective of the City for the portfolio is to maximize safety, liquidity, and yield in that respective order.

²Annualized monthly accrual-based return.

The summary below provides total portfolio income recognized for the last quarter as compared to the prior quarter and the same quarter one year ago.

<u>T</u>	OTAL PORTFO	LIO INCOME RE	COGNI	ZED		
	<i>_</i>	Accrual Basis				
Total Portfolio	Ma	rch 31, 2023	December 31, 2022		Mar	ch 31, 2022
Quarter-End						
Total Interest Earnings	\$	16,022,624	\$	10,568,667	\$	1,256,772
Realized gains (losses) from sales		-		-		-
Total income recognized	\$	16,022,624	\$	10,568,667	\$	1,256,772
Fiscal Year-to-Date						
Total Interest Earnings	\$	33,046,055	\$	16,970,492	\$	2,812,451
Realized gains (losses) from sales		-		-		-
Total income recognized	\$	33,046,055	\$	16,970,492	\$	2,812,451

<u>Valuation and Leverage</u>. Based on information received from Interactive Data Corporation, the market value of the City Operating Pool portfolio was \$1.96 billion, which was below book value by \$21,111,816. There was no leverage in the portfolio during the reported period, and liquidity was maintained at sufficient levels.

The following table illustrates the net unrealized gains or losses on the portfolio when comparing the portfolio's market value to both its original cost and amortized cost.

UNREALIZED GAINS & LOSSES						
	Cash Basis		Accrual Basis			
Market Value	\$ 1,960,225,032	Market Value	\$ 1,960,225,032			
Original Cost	(1,979,638,120)	Original Cost	(1,981,336,848)			
Net Unrealized Gain (Loss)	\$ (19,413,087)	Net Unrealized Gain (Loss)	\$ (21,111,816)			

The City's investment strategy, per the Investment Policy, is generally to hold securities to maturity. The net unrealized gain (loss) noted above are "paper gains or paper losses" where there is an inverse relationship between the changes in market interest rates to the value of fixed income investment securities.

(Remainder of this Page Intentionally Left Blank)

III. CITY OF OAKLAND REDEVLOPMENT SUCCESSOR AGENCY PORTFOLIO

PORTFOLIO REVIEW

The Successor Agency's portfolio remained from a balance of \$11.97 million as of December 31, 2022, to a balance of \$11.97 million as of March 31,2023.

PORTFOLIO COMPOSITION

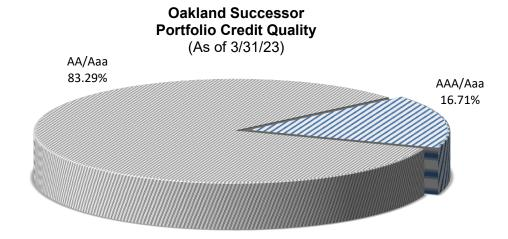
The Portfolio continues to comply with all provisions of the City's Investment Policy for Fiscal Year 2022-2023, including compliance with applicable local ordinances and resolutions such as Nuclear Free Zone, Linked Banking, and Tobacco Divestiture. In addition, the City will consider investing, when possible, in companies that promote the use and production of renewable energy resources and any other type of socially responsible investments.

The following discussion addresses the Successor Agency's investment portfolio characteristics in terms of the Investment Policy's four objectives of safety, liquidity, diversity and return. Portfolio detail for each of the months in the current quarter is attached to this report.

Preservation of Capital/Safety

The Successor's holdings by credit rating category are depicted in the chart below. Approximately 16.71% of Operating Fund investments were rated in the AAA/Aaa, while 83.29% were rated AA/Aaa. On August 6, 2011, the government agencies were downgraded by Standard and Poor's Rating Agency to AA+ from AAA. Moody's Investors' Service and Fitch Ratings continue to maintain AAA for government agencies.

The City's Investment Policy for FY 2022-2023 does not have a rating criteria level for government agencies.



<u>Liquidity</u>. Liquidity within the Successor's Portfolio remains sufficient to meet only debt service needs of the Successor for the next six months and beyond. The debt service payment for the next six months for the Successor is approximately \$15.29 million. The estimated 3-month cash flow for Successor Portfolio is summarized below:

Successor Portfolio Estimated Cash Flow					
March-June 2023*					
Beg: Available Balance	\$	11,966,263			
ROPS Receipt**		10,322,068			
Debt Service		-			
Other expenses		(5,000,000)			
Bal: June 2023**	\$	17,288,331			
*Successor Pool Only					
**Estimated					

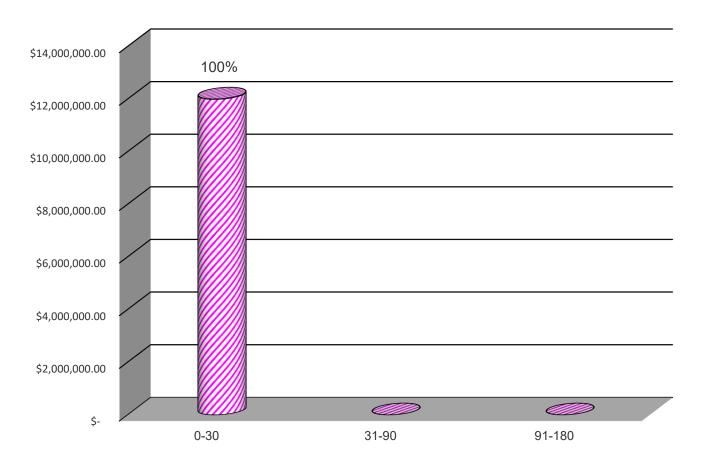
Five Year Historical Portfolio Balance: Listed below is the balance for the Successor portfolio for each of the last 5 years.

Year	Amount	Percent Increase/Decrease From Prior Year
March 2023	\$11,966,263	(67.19%)
March 2022	\$36,470,862	(33.07%)
March 2021	\$54,489,190	(7.98%)
March 2020	\$59,215,362	20.36%
March 2019	\$49,198,690	

(Remainder of this Page Intentionally Left Blank)

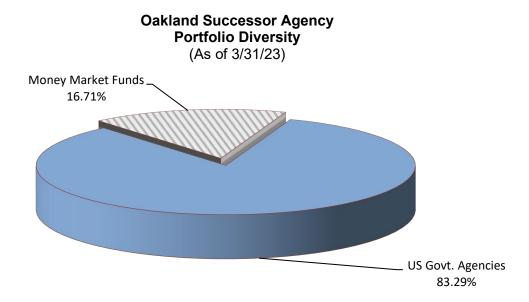
The following chart depicts the Successor's Portfolio by percentage and dollars invested in each maturity range.

Oakland Successor Agency Portfolio Maturity (As of 3/31/23)



Days to Maturity

<u>Diversity.</u> To reduce the risks of investing, the portfolio is diversified among a variety of instruments, as depicted by the following chart. In addition to limiting the types of investment in any one category, as outlined in the Investment Policy, no more than 5 percent of the total cash portfolio may be invested in any one issue.



<u>Derivatives.</u> The Successor Portfolio contained no derivative instruments during this reporting period.

Yield. Total interest earned for the quarter ended March 31, 2023, was approximately \$217,932. The effective rate of return on total assets in the Successor's Portfolio was 4.57 percent for month ending March 31, 2023. The Successor's Portfolio underperformed the 1-year government agency which yielded a rate of 4.63 percent as of March 31, 2023. The Successor's Portfolio outperformed the Local Agency Investment Fund ("LAIF"), which ended the month at 2.83 percent. The performance comparison to LAIF must be considered in light of LAIF's historical tendency to lag market changes in both rising and falling interest rate environments. The Successor Portfolio has an extremely short duration due to liquidity concerns/needs, thus was able to only generate short-term returns in comparison to LAIF and was slightly below the 1-year government agency, which includes future interest rate expectations priced in.

As of March 31, 2023, Successor's Portfolio Fund's average days-to-maturity (ADM) was 11 days versus LAIF's average days-to-maturity (ADM) of 275 days.

Comparative yields for the quarter are shown below.

Oakland Successor Agency Comparative Annualized Yields

(As of 3/31/23)

As of Month-end	1-Year Govt. Agency	LAIF ¹	Successor Agency
January 2023	4.65%	2.43%	4.18%
February 2023	5.03%	2.62%	4.44%
March 2023	4.63%	2.43%	4.57%

¹Effective monthly average return

The summary below provides total portfolio income recognized for the last quarter as compared to the prior quarter and the same quarter one year ago.

Accrual Basis						
Total Portfolio	March 31, 2023		December 31, 2022		March 31, 2022	
Quarter-End						
Total Interest Earnings	\$	217,932	\$	142,509	\$	12,013
Realized gains (losses) from sales		-		-		-
Total income recognized	\$	217,932	\$	142,509	\$	12,013
Fiscal Year-to-Date						
Total Interest Earnings	\$	479,355	\$	261,423	\$	14,667
Realized gains (losses) from sales		-		-		-
Total income recognized	\$	479,355	\$	261,423	\$	14,667

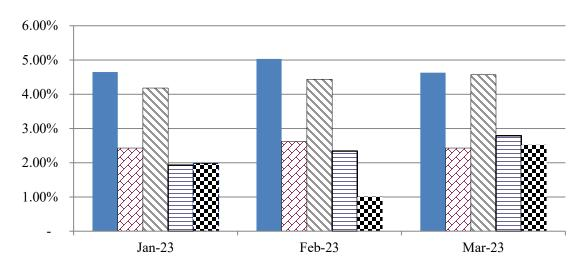
<u>Valuation and Leverage.</u> Based on information received from Interactive Data Corporation, the market value of the Successor portfolio for the quarter ended March 31, 2023 was \$11.97 million, which was equivalent to the book value. There was no leverage in the portfolio during the reporting period and liquidity was maintained at sufficient levels.

The following table illustrates the net unrealized gains or losses on the portfolio when comparing the portfolio's market value to both its original cost and amortized cost.

	•				
		Cash Basis		A	ccrual Basis
Market Value	\$	11,986,869	Market Value	\$	11,966,263
Original Cost		(11,966,263)	Original Cost		(11,966,263)
Net Unrealized Gain (Loss)	\$	20,607	Net Unrealized Gain (Loss)	\$	-

The following chart shows yield comparisons for the quarter.

Portfolio Earnings Comparison



■1-Year Government Agency ☑ LAIF 및 Successor Portfolio □ City Operating Pool ■ Alameda County Pool

Appendix A - City of Oakland Portfolio Detail for Period Ended March 31, 2023





City Pool Portfolio Portfolio Management Portfolio Summary March 31, 2023

Investments	Par	Market	Book	% of	_	Days to	YTM	YTM
	Value	Value	Value	Portfolio	Term	Maturity	360 Equiv.	365 Equiv.
Federal Agency Issues - Coupon	576,823,333.33	552,753,042.21	576,575,557.08	29.10	1,042	588	2.192	2.223
Federal Agency Issues - Discount	732,804,000.00	721,699,074.83	713,013,853.59	35.99	220	120	4.626	4.690
Money Market	295,000,000.00	295,000,000.00	295,000,000.00	14.89	1	1	4.681	4.746
Local Agency Investment Funds	75,000,000.00	73,988,274.68	75,000,000.00	3.79	1	1	2.792	2.831
Corporate Bonds	4,000,000.00	3,804,129.04	3,998,071.68	0.20	1,096	444	0.533	0.540
Negotiable CD's	5,000,000.00	4,982,845.00	5,000,000.00	0.25	358	75	3.710	3.761
Federal Agency Issues-Coupon/Bullet	308,537,000.00	303,064,211.44	307,820,624.27	15.54	598	257	2.452	2.486
Commercial Paper - Discount	5,000,000.00	4,933,455.00	4,928,741.67	0.25	102	93	5.103	5.174
Investments	2,002,164,333.33	1,960,225,032.20	1,981,336,848.29	100.00%	479	255	3.509	3.558
Cash and Accrued Interest								
Accrued Interest at Purchase		9,664.59	9,664.59					
Subtotal		9,664.59	9,664.59					
Total Cash and Investments	2,002,164,333.33	1,960,234,696.79	1,981,346,512.88		479	255	3.509	3.558
Total Earnings	March 31 Month Ending	Fiscal Year To D	ate					
Current Year	5,783,372.63	33,044,48	5.30					
		4 040 000 04	8 62					
Average Daily Balance	1,974,575,961.60	1,842,068,81	0.02					

Treasury Bureau, Finance Department

Page 1

City Pool Portfolio Portfolio Management Portfolio Details - Investments March 31, 2023

COUSTIC Investment # Insurer Galance Date Par Value Market Value Book Value Rate S&P 360 Maturity Date Pederal Agency Sape Sap	CUSIP	Investment #	la accesa	Average	Purchase Date	Par Value	Market Value	Book Value	Stated Rate	S&P		Days to	Maturity
1332EM/G6 55112 FEDERAL FARM CREDIT BANK 12/17/2020 5,000,000 00 2,773,666.17 3,000,000 00 0,780 AA 0,769 807 0,014/2023 3133EM/G6 55112 FEDERAL FARM CREDIT BANK 0,315/2021 3,000,000 00 2,798,746.22 3,000,000 00 0,700 AA 0,409 349 0,315/2023 3133EM/G6 55218 FEDERAL FARM CREDIT BANK 0,317/2021 3,000,000 00 2,798,746.22 3,000,000 00 0,700 AA 0,409 716 0,317/2023 3133EM/G6 55220 FEDERAL FARM CREDIT BANK 0,315/2021 3,000,000 00 2,798,746.22 3,000,000 00 0,700 AA 0,409 716 0,317/2023 3133EM/G6 55231 FEDERAL FARM CREDIT BANK 0,325/2021 3,000,000 00 2,713,431.00 3,000,000 00 1,600 AA 1,036 1,809 0,325/2024 3,333EM/G6 55234 FEDERAL FARM CREDIT BANK 0,325/2021 3,000,000 00 2,713,431.00 3,000,000 00 1,600 AA 1,036 1,809 0,325/2024 3,333EM/G6 55234 FEDERAL FARM CREDIT BANK 0,325/2021 3,000,000 00 2,713,431.00 3,000,000 00 1,600 AA 1,036 1,809 0,325/2023 3,333EM/G6 55236 FEDERAL FARM CREDIT BANK 0,325/2021 3,000,000 00 2,713,431.00 3,000,000 00 1,600 AA 1,036 1,809 0,325/2024 3,333EM/G6 55236 FEDERAL FARM CREDIT BANK 0,325/2021 3,000,000 00 2,783.888 97 3,000,000 00 2,700,000				Daiance	Date	i di valdo	market value	Doon Falue	Kate	Jar	300 N	naturity	Date
31338MRG6 5512 FEDERAL FARM GEDIT BANK 0317/2021 3,000,000 0 4,900,202 0 4,909,917.59 0,200 AA 0,200 575 04/15/2024 31338MRG6 55218 FEDERAL FARM GEDIT BANK 0317/2021 3,000,000 0 2,708,746.42 3,000,000 0 0,700 AA 0,400 716 0317/2021 31338MRG6 55218 FEDERAL FARM GEDIT BANK 0318/2021 3,000,000 0 2,708,746.42 3,000,000 0 0,700 AA 0,400 716 0317/2021 31338MRG6 55221 FEDERAL FARM GEDIT BANK 0325/2021 3,000,000 0 2,713,431.00 3,000,000 0 1,050 AA 1,036 1,089 03/25/2026 31338MRG6 55231 FEDERAL FARM GEDIT BANK 0325/2021 3,000,000 0 2,713,431.00 3,000,000 0 1,050 AA 1,036 1,089 03/25/2026 31338MRG6 55231 FEDERAL FARM GEDIT BANK 0325/2021 3,000,000 0 2,713,431.00 3,000,000 0 1,050 AA 1,036 1,089 03/25/2026 31338MRG6 5523 FEDERAL FARM GEDIT BANK 0325/2021 3,000,000 0 2,713,431.00 3,000,000 0 1,050 AA 1,036 1,089 03/25/2026 31338MRG6 5523 FEDERAL FARM GEDIT BANK 0325/2021 3,000,000 0 2,713,431.00 3,000,000 0 1,050 AA 1,036 1,089 03/25/2026 31338MRG6 5523 FEDERAL FARM GEDIT BANK 0325/2021 3,000,000 0 2,713,431.00 3,000,000 0 1,050 AA 1,036 1,089 03/25/2026 31338MRG6 55316 FEDERAL FARM GEDIT BANK 0315/2021 3,000,000 0 2,713,431.00 3,000,000 0 1,000 AA		-	FEDERAL FARM CREDIT BANK	(06/16/2020	3.000.000.00	2.773.666.17	3.000.000.00	0.780	AA	0.769	807	06/16/2025
1338MTD4 55215 FEDERAL FARM CREDIT BANK 03155021 3,000,000.00 2,875,846.2 2,999,044.4 0,370 AA 0,99 710 03170202 3138MTD5 55220 FEDERAL FARM CREDIT BANK 03180201 3,000,000.00 2,798,746.2 3,000,000.00 0,700 AA 0,040 710 03170202 3138MTD6 55231 FEDERAL FARM CREDIT BANK 03252021 3,000,000.00 2,713,431.00 3,000,000.00 1,050 AA 1,036 1,099 03252026 3138MUK6 55334 FEDERAL FARM CREDIT BANK 03252021 3,000,000.00 2,713,431.00 3,000,000.00 1,050 AA 1,036 1,099 03252026 3138MUK6 55335 FEDERAL FARM CREDIT BANK 03252021 3,000,000.00 2,713,431.00 3,000,000.00 1,050 AA 1,036 1,099 03252026 3138MUK6 55235 FEDERAL FARM CREDIT BANK 03252021 3,000,000.00 0,2713,431.00 3,000,000.00 1,050 AA 1,036 1,099 03252026 3138MUK6 55235 FEDERAL FARM CREDIT BANK 03252021 3,000,000.00 0,2713,431.00 3,000,000.00 1,050 AA 1,036 1,099 03252026 3138MUK9 55236 FEDERAL FARM CREDIT BANK 0421/2021 3,000,000.00 0,2713,431.00 3,000,000.00 0,105 AA 1,036 1,099 03252026 3138MUK9 55216 FEDERAL FARM CREDIT BANK 0421/2021 3,000,000.00 0,2713,431.00 3,000,000.00 0,105 AA 0,000													
333EMINGS S5218 FEDERAL FARM CREDIT BANK 03172021 3,000,000.0 2,788,744.2 3,000,000.0 0,700 AA 0,690 716 031772025 3133EMING 55231 FEDERAL FARM CREDIT BANK 03125/2021 3,000,000.0 2,713,431.00 3,000,000.0 1,050 AA 1,036 1,089 0325/2026 3133EMING 55233 FEDERAL FARM CREDIT BANK 0325/2021 3,000,000.0 2,713,431.00 3,000,000.0 1,050 AA 1,036 1,089 0325/2026 3133EMING 55234 FEDERAL FARM CREDIT BANK 0325/2021 3,000,000.0 2,713,431.00 3,000,000.0 1,050 AA 1,036 1,089 0325/2026 3133EMING 55235 FEDERAL FARM CREDIT BANK 0325/2021 3,000,000.0 2,713,431.00 3,000,000.0 1,050 AA 1,036 1,089 0325/2026 3133EMING 55235 FEDERAL FARM CREDIT BANK 03725/2021 3,000,000.0 2,713,431.00 3,000,000.0 0,105 AA 1,036 1,089 0325/2026 3133EMING 55236 FEDERAL FARM CREDIT BANK 04721/2021 3,000,000.0 2,713,431.00 3,000,000.0 0,105 AA 1,036 1,089 0325/2026 3133EMING 55316 FEDERAL FARM CREDIT BANK 0513/2021 3,000,000.0 2,713,431.00 3,000,000.0 0,230 AA 0,272 2,26 1111/2023 3133EMING 55323 FEDERAL FARM CREDIT BANK 0513/2021 3,000,000.0 2,980,742.76 2,999,833.54 0,140 AA 0,180 47 0514/2023 3133EMIZO 55327 FEDERAL FARM CREDIT BANK 0519/2021 3,000,000.0 2,280,742.76 2,999,833.54 0,140 AA 0,180 47 0514/2023 3133EMIZO 55327 FEDERAL FARM CREDIT BANK 0519/2021 3,000,000.0 2,780,742.76 2,999,833.54 0,140 AA 0,180 47 0514/2023 3133EMIZO 55327 FEDERAL FARM CREDIT BANK 0519/2021 3,000,000.0 2,780,742.76 2,999,833.54 0,140 AA 0,180 47 0514/2023 3133EMIZO 55327 FEDERAL FARM CREDIT BANK 0519/2021 3,000,000.0 2,780,742.76 2,999,833.54 0,140 AA 0,180 47 0514/2023 3133EMIZO 55327 FEDERAL FARM CREDIT BANK 0519/2021 3,000,000.0 2,780,742.76 2,999,833.54 0,140 AA 0,180 47 0514/2023 3133EMIZO 55327 FEDERAL FARM CREDIT BANK 0719/2022													
3133EMINTOS 59220 FEDERAL FARM CREDIT BANK 03787021 3,000,00000 2,797,744.62 3,000,00000 0.700 AA 0.690 7.16 0.31712025 3133EMINTOS 59233 FEDERAL FARM CREDIT BANK 037257021 3,000,00000 2,713,431.00 3,000,00000 1.050 AA 1.036 1.089 037257025 3133EMINTOS 59234 FEDERAL FARM CREDIT BANK 037257021 3,000,00000 2,713,431.00 3,000,00000 1.050 AA 1.036 1.089 037257026 3133EMINTOS 55235 FEDERAL FARM CREDIT BANK 037257021 3,000,00000 2,713,431.00 3,000,00000 0.750 AA 1.036 1.089 037257026 3133EMINTOS 55205 FEDERAL FARM CREDIT BANK 047217021 3,000,00000 2,783,858.97 3,000,00000 0.750 AA 0.036 1.089 037257026 3133EMINTOS 55316 FEDERAL FARM CREDIT BANK 047217021 3,000,00000 2,791,459.09 3,000,00000 0.750 AA 0.036 1.089 037257026 3133EMINTOS 55316 FEDERAL FARM CREDIT BANK 05737021 3,000,00000 2,791,479.09 3,000,00000 0.750 AA 0.036 1.089 037257026 3133EMINTOS 55316 FEDERAL FARM CREDIT BANK 057187021 3,000,00000 2,790,742.76 2,999,833.54 0.140 AA 0.180 47 057187023 3133EMINTOS 55324 FEDERAL FARM CREDIT BANK 057187021 3,000,00000 2,790,742.76 2,999,833.54 0.140 AA 0.180 47 057187023 3133EMINTOS 55324 FEDERAL FARM CREDIT BANK 057187021 3,000,00000 2,798,0742.76 2,999,843.33 0.140 AA 0.180 47 057187023 3133EMINTOS 55324 FEDERAL FARM CREDIT BANK 057187021 5,000,00000 2,798,0742.76 2,999,843.33 0.140 AA 0.180 47 057187023 3133EMINTOS 55324 FEDERAL FARM CREDIT BANK 057187021 5,000,00000 2,798,0742.76 2,999,843.33 0.140 AA 0.180 47 057187023 3133EMINTOS 55324 FEDERAL FARM CREDIT BANK 057187021 5,000,00000 2,798,0742.76 2,999,843.33 0.140 AA 0.180 47 057187023 3133EMINTOS 55510 FEDERAL FARM CREDIT BANK 057187021 5,000,00000 2,798,0742.76 2,999,843.33 0.140 AA 0.180 47 057187023 3133EMINTOS 55514 FED										AA	0.690		
1333EMUK6 55231 FEDERAL FARM CREDIT BANK 03/25/2021 3,000,0000 2,713,431.00 3,000,000 1.050 AA 1.036 1.089 03/25/2026 1333EMUK6 55234 FEDERAL FARM CREDIT BANK 03/25/2021 3,000,00000 2,713,431.00 3,000,000 0.1050 AA 1.036 1.089 03/25/2026 1333EMUK6 55235 FEDERAL FARM CREDIT BANK 03/25/2021 3,000,00000 2,713,431.00 3,000,0000 1.050 AA 1.036 1.089 03/25/2026 1333EMUK6 55235 FEDERAL FARM CREDIT BANK 03/25/2021 3,000,00000 2,713,431.00 3,000,0000 1.050 AA 1.036 1.089 03/25/2026 1333EMUK6 55236 FEDERAL FARM CREDIT BANK 05/13/2021 3,000,00000 2,713,431.00 3,000,0000 0.1050 AA 1.036 1.089 03/25/2026 1333EMUW6 55316 FEDERAL FARM CREDIT BANK 05/13/2021 3,000,00000 0.2491,750.899 3,000,0000 0.250 AA 0.227 226 11/13/2023 1333EMZP0 55324 FEDERAL FARM CREDIT BANK 05/13/2021 3,000,00000 0.2490,742.76 2.999,833.54 0.140 AA 0.180 47 05/18/2023 1333EMZP0 55323 FEDERAL FARM CREDIT BANK 05/18/2021 3,000,00000 0.2490,742.76 2.999,833.54 0.140 AA 0.180 47 05/18/2023 1333EMZP0 55324 FEDERAL FARM CREDIT BANK 05/18/2021 3,000,0000 0.2490,742.76 2.999,833.54 0.140 AA 0.180 47 05/18/2023 1333EMZP0 55327 FEDERAL FARM CREDIT BANK 05/18/2021 3,000,0000 0.2490,742.76 2.999,833.54 0.140 AA 0.180 47 05/18/2023 1333EMZP0 55327 FEDERAL FARM CREDIT BANK 05/18/2021 3,000,0000 0.2490,742.76 2.999,833.54 0.140 AA 0.180 47 05/18/2023 1333EMZP0 55327 FEDERAL FARM CREDIT BANK 05/18/2021 3,000,0000 0.2490,742.76 2.999,833.54 0.140 AA 0.180 47 05/18/2023 1333EMZP0 55327 FEDERAL FARM CREDIT BANK 05/18/2021 3,000,0000 0.2786,764.72 2.999,833.54 0.140 AA 0.180 47 05/18/2023 1333EMZP0 55327 FEDERAL FARM CREDIT BANK 05/18/2021 3,000,0000 0.2786,764.72 2.999,833.54 0.140 AA 0.180 47 05/18/2023 1333EMZP0 55327 FEDERAL FARM CREDIT BANK 05/18/2021 3,000,0000 0.2786,764.72 2.999,833.54 0.140 AA 0.180 47 05/18/2023 1333EMZP0 55537 FEDERAL FARM CREDIT BANK 05/18/2021 3,000,0000 0.2786,764.72 3,000,0000 0.0780 AA 0.409 47 1.256 05/18/2023 1333EMZP0 55537 FEDERAL FARM CREDIT BANK 05/18/2022 3,000,0000 0.2786,764.28 3,000,0000 0.140 AA 0.140 1.32 11/23222 3133EMZP0 555													
3133EMUK6 55233 FEDERAL FARM CREDIT BANK 03/25/2021 3.000.000.00 2.713.431.00 3.000.000.00 1.050 AA 1.036 1.089 03/25/2026 3133EMUK6 55234 FEDERAL FARM CREDIT BANK 03/25/2021 3.000.000.00 2.713.431.00 3.000.000.00 1.050 AA 1.036 1.089 03/25/2026 3133EMUK6 5523 FEDERAL FARM CREDIT BANK 03/25/2021 3.000.000.00 2.713.431.00 3.000.000.00 1.050 AA 1.036 1.089 03/25/2026 3133EMUK6 55280 FEDERAL FARM CREDIT BANK 04/21/2021 3.000.000.00 2.783.858.97 3.000.000.00 0.030 AA 0.700 751 04/21/2023 3133EMV6 55316 FEDERAL FARM CREDIT BANK 05/18/2021 3.000.000.00 2.980.742.76 2.999.833.54 0.140 AA 0.180 47 05/18/2023 3133EMZP0 5522 FEDERAL FARM CREDIT BANK 05/18/2021 3.000.000.00 2.980.742.76 2.999.833.54 0.140 AA 0.180 47 05/18/2023 3133EMZP0 5522 FEDERAL FARM CREDIT BANK 05/18/2021 3.000.000.00 2.980.742.76 2.999.833.54 0.140 AA 0.180 47 05/18/2023 3133EMZP0 5522 FEDERAL FARM CREDIT BANK 05/18/2021 3.000.000.00 2.980.742.76 2.999.833.54 0.140 AA 0.180 47 05/18/2023 3133EMZP0 5522 FEDERAL FARM CREDIT BANK 05/18/2021 3.000.000.00 2.980.742.76 2.999.833.54 0.140 AA 0.180 47 05/18/2023 3133EMZP0 55327 FEDERAL FARM CREDIT BANK 05/18/2021 3.000.000.00 2.980.742.76 2.999.833.54 0.140 AA 0.180 47 05/18/2023 3133EMZP0 55327 FEDERAL FARM CREDIT BANK 05/18/2021 3.000.000.00 2.980.742.76 2.999.833.54 0.140 AA 0.180 47 05/18/2023 3133EMZP0 55424 FEDERAL FARM CREDIT BANK 05/18/2021 3.000.000.00 2.980.742.76 2.999.833.54 0.140 AA 0.170 AA 0	3133EMUK6		FEDERAL FARM CREDIT BANK	(03/25/2021		2,713,431.00		1.050	AA	1.036	1,089	03/25/2026
3133EMUM6 55234 FEDERAL FARM CREDIT BANK 03/25/2021 3,000,000 0 2,713,431.00 3,000,000 0 1,050 AA 1,036 1,099 03/25/2026 3133EMWH6 55235 FEDERAL FARM CREDIT BANK 04/21/2021 3,000,000 0 2,713,431.00 3,000,000 0 1,050 AA 1,036 1,099 03/25/2026 3133EMWH6 55316 FEDERAL FARM CREDIT BANK 04/21/2021 3,000,000 0 2,714,750.89 3,000,000 0 0,710 AA 0,000 11,000 AA 1,000 1,000 1,000 1,000 AA 1,000 1,000 1,000 AA 1													
1333EMVH 55285 FEDERAL FARM CREDIT BANK 04/21/2021 3,000,000 0 2,713,431 00 3,000,000 0 1,50 AA 1,036 1,099 02/52/2024 3133EMVH 55280 FEDERAL FARM CREDIT BANK 04/21/2021 3,000,000 0 2,714,750.899 3,000,000 0 0,710 AA 0,700 75 04/21/2025 3133EMVH 55316 FEDERAL FARM CREDIT BANK 05/13/2021 3,000,000 0 2,980,742.76 2,999,833.54 0,140 AA 0,180 47 05/18/2023 3133EMZPO 55322 FEDERAL FARM CREDIT BANK 05/18/2021 3,000,000 0 2,980,742.76 2,999,833.54 0,140 AA 0,180 47 05/18/2023 3133EMZPO 55324 FEDERAL FARM CREDIT BANK 05/18/2021 3,000,000 0 2,980,742.76 2,999,833.54 0,140 AA 0,180 47 05/18/2023 3133EMZPO 55324 FEDERAL FARM CREDIT BANK 05/18/2021 3,000,000 0 2,786,742.76 2,999,833.54 0,140 AA 0,180 47 05/18/2023 3133EMZPO 55324 FEDERAL FARM CREDIT BANK 05/18/2021 3,000,000 0 2,786,598 83 30,000,000 0 0,730 AA 0,720 77 05/19/2025 3133EMAS8 55426 FEDERAL FARM CREDIT BANK 05/18/2021 3,000,000 0 2,786,598 83 30,000,000 0 0,730 AA 0,720 77 05/19/2025 3133EMAS8 55426 FEDERAL FARM CREDIT BANK 09/12/2021 3,000,000 0 2,695,829 85 3,000,000 0 0,730 AA 0,720 77 05/19/2025 3133EMZPO 55324 FEDERAL FARM CREDIT BANK 09/12/2021 3,000,000 0 2,725,614.72 3,000,000 0 1,430 AA 0,181 47 05/18/2023 3133EMZPO 55324 FEDERAL FARM CREDIT BANK 09/12/2021 3,000,000 0 2,725,614.72 3,000,000 0 1,430 AA 1,410 1,329 11/23/2025 3133EMZPO 55532 FEDERAL FARM CREDIT BANK 09/2021 3,000,000 0 2,725,614.72 3,000,000 0 1,430 AA 1,410 1,332 11/23/2025 3133EMZPO 55532 FEDERAL FARM CREDIT BANK 09/02/2021 3,000,000 0 2,732,296.14 3,000,000 0 1,670 AA 1,417 3,321 11/23/2025 3133EMZPO 55532 FEDERAL FARM CREDIT BANK 09/02/2021 3,000,000 0 2,732,296.14 3,000,000 0 1,670 AA 1,417 3,321 11/23/2025 3133EMZPO 55532 FEDERAL FARM CREDIT BANK 09/02/2021 3,000,000 0 2,938,632.24 3,000,000 0 0,600 AA 4,932 11/20/2023 3133EMZPO 55532 FEDERAL FARM CREDIT BANK 11/07/2022 5,000,000 0 4,900,927.85 5,000,000 0 5,000 AA 4,932 20 12/07/203 3133EMZPO 55509 FEDERAL FARM CREDIT BANK 11/07/2022 5,000,000 0 4,900,927.85 5,000,000 0 5,000 AA 4,932 20 12/07/203 3133EMZPO 55509 FEDERAL FARM C	3133EMUK6		FEDERAL FARM CREDIT BANK	(03/25/2021					AA	1.036		
1313EMYW6 55316 FEDERAL FARM CREDIT BANK 05/13/2021 3,000,000.00 2,914,750.99 3,000,000.00 0,230 AA 0,227 226 11/13/2023 313/EMZPO 55322 FEDERAL FARM CREDIT BANK 05/13/2021 3,000,000.00 2,980,742.76 2,999,831.54 0,140 AA 0,180 47 05/18/2023 313/EMZPO 55323 FEDERAL FARM CREDIT BANK 05/13/2021 3,000,000.00 2,980,742.76 2,999,831.53 0,140 AA 0,180 47 05/18/2023 313/EMZPO 55324 FEDERAL FARM CREDIT BANK 05/13/2021 3,000,000.00 2,980,742.76 2,999,843.33 0,140 AA 0,178 47 05/18/2023 313/EMZPO 55324 FEDERAL FARM CREDIT BANK 05/13/2021 3,000,000.00 2,786,559.85 3,000,000.00 0,000 AA 0,077 79 05/19/2021 31/200,000.00 0,000,000 0,000 0,000,000 0,000,000 0,000,000 0,000,000 0,000,000 0,000,000 0,0			FEDERAL FARM CREDIT BANK	(AA			
3133EMZPO	3133EMWH1	55280	FEDERAL FARM CREDIT BANK	(04/21/2021	3,000,000.00	2,783,858.97	3,000,000.00	0.710	AA	0.700	751	04/21/2025
3133EMZPO 55323 FEDERAL FARM CREDIT BANK 05/18/2021 3,000,000.00 2,980,742.76 2,999,833.54 0,140 AA 0,180 47 05/18/2023 3133EMZPO 55324 FEDERAL FARM CREDIT BANK 05/18/2021 3,000,000.00 2,978,659.88 3,000,000.00 0,730 AA 0,720 77 05/19/2025 3133EMXS 55426 FEDERAL FARM CREDIT BANK 09/15/2021 5,000,000.00 4,488,681.95 4,946,550.47 0,870 AA 0,828 1,256 09/08/2026 3133EMXS 55426 FEDERAL FARM CREDIT BANK 09/15/2021 5,000,000.00 2,785,6514.72 3,000,000.00 1,430 AA 0,720 77 05/19/2026 3133EMXS 55510 FEDERAL FARM CREDIT BANK 09/15/2021 3,000,000.00 2,785,614.72 3,000,000.00 1,430 AA 0,927 1,276 09/28/2026 3133EMXS 55511 FEDERAL FARM CREDIT BANK 11/29/2021 3,000,000.00 2,732,5614.72 3,000,000.00 1,430 AA 1,410 1,332 11/23/2026 3133EMXS 55512 FEDERAL FARM CREDIT BANK 11/29/2021 3,000,000.00 2,732,296.14 3,000,000.00 1,540 AA 1,519 1,333 11/3/3/2026 3133EMXS 55532 FEDERAL FARM CREDIT BANK 11/29/2021 3,000,000.00 2,732,296.14 3,000,000.00 1,670 AA 1,647 3,332 11/23/2026 3133EMXS 55532 FEDERAL FARM CREDIT BANK 30/8/2022 3,000,000.00 2,912,100.2 3,000,000.00 1,670 AA 1,647 3,42 3/08/2024 3133EMXS 55938 FEDERAL FARM CREDIT BANK 12/07/2022 5,000,000.00 4,990,927.85 5,000,000.00 2,20 AA 2,880 411 05/16/2024 3133EMXS 55928 FEDERAL FARM CREDIT BANK 11/09/2022 5,000,000.00 4,990,927.85 5,000,000.00 5,000 AA 4,932 250 12/07/2023 3133EMXS 55909 FEDERAL FARM CREDIT BANK 11/09/2022 5,000,000.00 4,992,216.25 5,000,000.00 5,000 AA 4,932 225 11/09/2023 3133EMXS 55901 FEDERAL FARM CREDIT BANK 11/09/2022 5,000,000.00 4,992,216.25 5,000,000.00 5,000 AA 4,931 222 11/09/2033 3133EMXS 55908 FEDERAL FARM CREDIT BANK 11/09/2022 5,000,000.00 4,992,216.25 5,000,000.00 5,000 AA 4,931 222 11/09/2033 3133EMXS 55908 FEDERAL FARM CREDIT BANK 11/09/2022 5,000,000.00 4,992,216.25 5,000,000.00 5,000 AA 4,931 222 11/09/2033 3133EMXS 55908 FEDERAL FARM CREDIT BANK 11/09/2022 5,000,000.00 4,992,216.25 5,000,000.00 5,000 AA 4,931 222 11/09/2033 3133EMXS 55908 FEDERAL FARM CREDIT BANK 11/09/2022 5,000,000.00 4,992,216.25 5,000,000.00 5,000 AA 4,931 222 11/09/20	3133EMYW6	55316	FEDERAL FARM CREDIT BANK	(05/13/2021	3,000,000.00	2,914,750.89	3,000,000.00	0.230	AA	0.227	226	11/13/2023
3133EMZPO 55324 FEDERAL FARM CREDIT BANK 05/18/2021 3,000,000.00 2,786,078.2023 3,000,000.00 0.730 AA 0.702 770 6/19/2023 3103EMZPS 55327 FEDERAL FARM CREDIT BANK 05/19/2021 3,000,000.00 4,488,681.95 4,996,5514.70 0.870 AA 0.878 1,256 09/08/2025 3133EMASE 55426 FEDERAL FARM CREDIT BANK 09/15/2021 3,000,000.00 2,695,829.95 3,000,000.00 0.940 AA 0.927 1,126 09/28/2021 3133EMASE 55511 FEDERAL FARM CREDIT BANK 11/29/2021 3,000,000.00 2,725,614.72 3,000,000.00 1,430 AA 1.010 1,332 11/23/2026 3133EMSPS 55512 FEDERAL FARM CREDIT BANK 11/29/2021 3,000,000.00 2,725,614.72 3,000,000.00 1,430 AA 1.010 1,332 11/23/2026 3133EMXPS 55513 FEDERAL FARM CREDIT BANK 11/29/2021 3,000,000.00 2,735,296.14 3,000,000.00 1,430 AA 1.010 1,332 11/23/2026 3133EMXPS 55513 FEDERAL FARM CREDIT BANK 12/09/2021 3,000,000.00 2,732,296.14 3,000,000.00 1,430 AA 1.04 1,332 11/23/2026 3133EMXPS 55532 FEDERAL FARM CREDIT BANK 12/09/2021 3,000,000.00 2,912,710.02 3,000,000.00 1,400 AA 1.647 342 03/08/2024 3133EMXPS 55928 FEDERAL FARM CREDIT BANK 12/09/2022 3,000,000.00 2,938,632.24 3,000,000.00 2,900 AA 4.992 250 12/09/2023 3133EMXPS 55929 FEDERAL FARM CREDIT BANK 12/09/2022 5,000,000.00 4,990,927.85 5,000,000.00 5,000 AA 4.992 250 12/09/2023 3133EMXPS 55902 FEDERAL FARM CREDIT BANK 11/09/2022 5,000,000.00 4,990,927.85 5,000,000.00 5,000 AA 4.992 250 12/09/2023 3133EMXPS 55902 FEDERAL FARM CREDIT BANK 11/09/2022 5,000,000.00 4,992,216.25 5,000,000.00 5,050 AA 4.991 222 11/09/2023 3133EMXPS 55902 FEDERAL FARM CREDIT BANK 11/09/2022 5,000,000.00 4,992,216.25 5,000,000.00 5,050 AA 4.991 222 11/09/2023 3133EMXPS 55903 FEDERAL FARM CREDIT BANK 11/09/2022 5,000,000.00 4,992,216.25 5,000,000.00 5,050 AA 4.991 222 11/09/2023 3133EMXPS 55903 FEDERAL FARM CREDIT BANK 11/18/2022 5,000,000.00 4,992,216.25 5,000,000.00 5,050 AA 4.991 222 11/09/2023 3133EMXPS 55903 FEDERAL FARM CREDIT BANK 11/18/2022 5,000,000.00 4,992,216.25 5,000,000.00 5,050 AA 4.991 222 11/09/2023 3133EMXPS 55903 FEDERAL FARM CREDIT BANK 11/18/2022 5,000,000.00 4,992,216.25 5,000,000.00 5,050	3133EMZP0	55322	FEDERAL FARM CREDIT BANK	(05/18/2021	3,000,000.00	2,980,742.76	2,999,833.54	0.140	AA	0.180	47	05/18/2023
3133EMZPO 55324 FEDERAL FARM CREDIT BANK 05/18/2021 3,000,000.00 2,786,078.2023 3,000,000.00 0.730 AA 0.702 770 6/19/2023 3103EMZPS 55327 FEDERAL FARM CREDIT BANK 05/19/2021 3,000,000.00 4,488,681.95 4,996,5514.70 0.870 AA 0.878 1,256 09/08/2025 3133EMASE 55426 FEDERAL FARM CREDIT BANK 09/15/2021 3,000,000.00 2,695,829.95 3,000,000.00 0.940 AA 0.927 1,126 09/28/2021 3133EMASE 55511 FEDERAL FARM CREDIT BANK 11/29/2021 3,000,000.00 2,725,614.72 3,000,000.00 1,430 AA 1.010 1,332 11/23/2026 3133EMSPS 55512 FEDERAL FARM CREDIT BANK 11/29/2021 3,000,000.00 2,725,614.72 3,000,000.00 1,430 AA 1.010 1,332 11/23/2026 3133EMXPS 55513 FEDERAL FARM CREDIT BANK 11/29/2021 3,000,000.00 2,735,296.14 3,000,000.00 1,430 AA 1.010 1,332 11/23/2026 3133EMXPS 55513 FEDERAL FARM CREDIT BANK 12/09/2021 3,000,000.00 2,732,296.14 3,000,000.00 1,430 AA 1.04 1,332 11/23/2026 3133EMXPS 55532 FEDERAL FARM CREDIT BANK 12/09/2021 3,000,000.00 2,912,710.02 3,000,000.00 1,400 AA 1.647 342 03/08/2024 3133EMXPS 55928 FEDERAL FARM CREDIT BANK 12/09/2022 3,000,000.00 2,938,632.24 3,000,000.00 2,900 AA 4.992 250 12/09/2023 3133EMXPS 55929 FEDERAL FARM CREDIT BANK 12/09/2022 5,000,000.00 4,990,927.85 5,000,000.00 5,000 AA 4.992 250 12/09/2023 3133EMXPS 55902 FEDERAL FARM CREDIT BANK 11/09/2022 5,000,000.00 4,990,927.85 5,000,000.00 5,000 AA 4.992 250 12/09/2023 3133EMXPS 55902 FEDERAL FARM CREDIT BANK 11/09/2022 5,000,000.00 4,992,216.25 5,000,000.00 5,050 AA 4.991 222 11/09/2023 3133EMXPS 55902 FEDERAL FARM CREDIT BANK 11/09/2022 5,000,000.00 4,992,216.25 5,000,000.00 5,050 AA 4.991 222 11/09/2023 3133EMXPS 55903 FEDERAL FARM CREDIT BANK 11/09/2022 5,000,000.00 4,992,216.25 5,000,000.00 5,050 AA 4.991 222 11/09/2023 3133EMXPS 55903 FEDERAL FARM CREDIT BANK 11/18/2022 5,000,000.00 4,992,216.25 5,000,000.00 5,050 AA 4.991 222 11/09/2023 3133EMXPS 55903 FEDERAL FARM CREDIT BANK 11/18/2022 5,000,000.00 4,992,216.25 5,000,000.00 5,050 AA 4.991 222 11/09/2023 3133EMXPS 55903 FEDERAL FARM CREDIT BANK 11/18/2022 5,000,000.00 4,992,216.25 5,000,000.00 5,050	3133EMZP0	55323	FEDERAL FARM CREDIT BANK	(05/18/2021	3,000,000.00	2,980,742.76	2,999,833.54	0.140	AA	0.180	47	05/18/2023
3133EM4S8 55426 FEDERAL FARM CREDIT BANK 09/15/2021 5,000,000.00 4,488,681.95 4,996,550.47 0.870 AA 0.978 1,256 09/08/2026 3133EM6E7 55444 FEDERAL FARM CREDIT BANK 11/29/2021 3,000,000.00 2,695,829.85 3,000,000.00 0.940 AA 0,927 1,276 09/28/2023 3133ENFNS 55532 FEDERAL FARM CREDIT BANK 11/29/2021 3,000,000.00 2,7912,710.02 3,000,000.00 1,540 AA 1,519 1,339 11/30/2026 3133ENOX1 55643 FEDERAL FARM CREDIT BANK 03/08/2022 3,000,000.00 2,912,710.02 3,000,000.00 1,670 AA 1,647 342 03/08/2022 3133ENNR9 55928 FEDERAL FARM CREDIT BANK 12/07/2022 5,000,000.00 4,990,927.85 5,000,000.00 5,000 AA 4,932 250 12/07/2023 3133ENNR9 55929 FEDERAL FARM CREDIT BANK 11/09/2022 5,000,000.00 4,990,927.85 5,000,000.00 5,000 AA 4,932 250 <td< td=""><td>3133EMZP0</td><td>55324</td><td>FEDERAL FARM CREDIT BANK</td><td>(</td><td>05/18/2021</td><td>3,000,000.00</td><td>2,980,742.76</td><td>2,999,843.33</td><td>0.140</td><td>AA</td><td>0.178</td><td>47</td><td>05/18/2023</td></td<>	3133EMZP0	55324	FEDERAL FARM CREDIT BANK	(05/18/2021	3,000,000.00	2,980,742.76	2,999,843.33	0.140	AA	0.178	47	05/18/2023
3133EMEMB	3133EMZW5	55327	FEDERAL FARM CREDIT BANK	(05/19/2021	3,000,000.00	2,778,659.88	3,000,000.00	0.730	AA	0.720	779	05/19/2025
3133ENEM8 55511 FEDERAL FARM CREDIT BANK 11/29/2021 3,000,000.00 2,725,614.72 3,000,000.00 1.430 AA 1.410 1,332 11/23/2026 3133ENFNS 55532 FEDERAL FARM CREDIT BANK 12/09/2021 3,000,000.00 2,712,710.02 3,000,000.00 1.540 AA 1.519 1,339 11/30/2026 3133ENXQ1 55643 FEDERAL FARM CREDIT BANK 03/08/2022 3,000,000.00 2,912,710.02 3,000,000.00 1.670 AA 1.647 342 03/08/2024 3133ENXQ1 55738 FEDERAL FARM CREDIT BANK 05/16/2022 3,000,000.00 2,938,632.24 3,000,000.00 2,900 AA 2.880 411 05/16/2024 3133EN3R9 55928 FEDERAL FARM CREDIT BANK 12/07/2022 5,000,000.00 4,990,927.85 5,000,000.00 5.000 AA 4.932 250 12/07/2023 3133EN3R9 55929 FEDERAL FARM CREDIT BANK 12/07/2022 5,000,000.00 4,990,927.85 5,000,000.00 5.000 AA 4.932 250 12/07/2023 3133EN3R9 55902 FEDERAL FARM CREDIT BANK 11/09/2022 5,000,000.00 4,990,927.85 5,000,000.00 5.000 AA 4.981 222 11/09/2023 3133EN3R9 55902 FEDERAL FARM CREDIT BANK 11/09/2022 5,000,000.00 4,992,216.25 5,000,000.00 5.050 AA 4.981 222 11/09/2023 3133EN3R9 55902 FEDERAL FARM CREDIT BANK 11/09/2022 5,000,000.00 4,992,216.25 5,000,000.00 5.050 AA 4.981 222 11/09/2023 3133EN3R9 55902 FEDERAL FARM CREDIT BANK 11/09/2022 5,000,000.00 4,992,216.25 5,000,000.00 5.050 AA 4.981 222 11/09/2023 3133EN3R9 55908 FEDERAL FARM CREDIT BANK 11/16/2022 5,000,000.00 4,982,433.95 5,000,000.00 5.050 AA 4.981 222 11/09/2023 3133EN3R9 55908 FEDERAL FARM CREDIT BANK 11/16/2022 5,000,000.00 4,982,433.95 5,000,000.00 4.985,812.25 5,000,000	3133EM4S8	55426	FEDERAL FARM CREDIT BANK	(09/15/2021	5,000,000.00	4,488,681.95	4,996,550.47	0.870	AA	0.878	1,256	09/08/2026
3133ENFN5 5532 FEDERAL FARM CREDIT BANK 12/09/2021 3,000,000.00 2,732,296.14 3,000,000.00 1.540 AA 1.519 1,339 1/30/2026 3133ENQX1 55643 FEDERAL FARM CREDIT BANK 05/16/2022 3,000,000.00 2,912,710.02 3,000,000.00 1.670 AA 1.647 342 03/08/2024 3133ENWLO 5738 FEDERAL FARM CREDIT BANK 05/16/2022 3,000,000.00 2,938,632.24 3,000,000.00 2.920 AA 2.880 411 05/16/2024 3133EN3P9 55928 FEDERAL FARM CREDIT BANK 12/07/2022 5,000,000.00 4,990,927.85 5,000,000.00 5.000 AA 4.932 250 12/07/2023 3133ENWR7 55901 FEDERAL FARM CREDIT BANK 11/09/2022 5,000,000.00 4,990,927.85 5,000,000.00 5.000 AA 4.931 250 12/07/2023 3133ENWR7 55902 FEDERAL FARM CREDIT BANK 11/09/2022 5,000,000.00 4,992,216.25 5,000,000.00 5.050 AA 4.981 222 11/09/2023 3133ENZ94 55902 FEDERAL FARM CREDIT BANK 11/09/2022 5,000,000.00 4,992,216.25 5,000,000.00 5.050 AA 4.981 222 11/09/2023 3133ENZ94 55908 FEDERAL FARM CREDIT BANK 11/16/2022 5,000,000.00 4,992,216.25 5,000,000.00 5.050 AA 4.981 222 11/09/2023 3133ENZ94 55908 FEDERAL FARM CREDIT BANK 11/16/2022 5,000,000.00 4,992,216.25 5,000,000.00 5.050 AA 4.981 222 11/09/2023 3133ENZ94 55908 FEDERAL FARM CREDIT BANK 11/16/2022 5,000,000.00 4,992,416.25 5,000,000.00 5.050 AA 4.981 222 11/09/2023 3133ENZ94 55911 FEDERAL FARM CREDIT BANK 11/16/2022 5,000,000.00 5,007,770.10 4,995,679.03 4.500 AA 4.981 222 11/09/2023 3133ENZ94 55911 FEDERAL FARM CREDIT BANK 11/18/2022 5,000,000.00 5,007,770.10 4,995,679.03 4.500 AA 4.981 292 11/08/2024 3130AKMD5 55159 FEDERAL HOME LOAN BANK 01/24/2021 3,000,000.00 2,713,027.08 3,000,000.00 0.500 AA 4.881 3.98 01/24/2024 3130AKMD5 55159 FEDERAL HOME LOAN BANK 01/24/2021 3,000,000.00 2,713,027.08 3,000,000.00 0.500 AA 0.602 1,032 01/24/2024 3130AKMD5 55160 FEDERAL HOME LOAN BANK 01/28/2021 3,000,000.00 2,714,670.80 3,000,000.00 0.550 AA 0.503 1,033 01/28/2026 3130AKMD5 55164 FEDERAL HOME LOAN BANK 01/28/2021 3,000,000.00 2,714,197.89 3,000,000.00 0.550 AA 0.513 1,033 01/28/2026 3130AKMD5 55165 FEDERAL HOME LOAN BANK 01/28/2021 3,000,000.00 2,713,805.21 3,000,000.00 0.550 AA 0.513 1,033 01	3133EM6E7	55444	FEDERAL FARM CREDIT BANK	(09/28/2021	3,000,000.00	2,695,829.85	3,000,000.00	0.940	AA	0.927	1,276	09/28/2026
3133ENQX1 55643 FEDERAL FARM CREDIT BANK 03/08/2022 3,000,000.00 2,912,710.02 3,000,000.00 1.670 AA 1.647 342 03/08/2024 3133ENWL0 55738 FEDERAL FARM CREDIT BANK 05/16/2022 3,000,000.00 2,938,632.24 3,000,000.00 2,920 AA 2.880 411 05/16/2024 3133EN3R9 55928 FEDERAL FARM CREDIT BANK 12/07/2022 5,000,000.00 4,990,927.85 5,000,000.00 5.000 AA 4.932 250 12/07/2033 3133EN3R9 55929 FEDERAL FARM CREDIT BANK 12/07/2022 5,000,000.00 4,990,927.85 5,000,000.00 5.000 AA 4.932 250 12/07/2033 3133ENW37 55901 FEDERAL FARM CREDIT BANK 11/09/2022 5,000,000.00 4,992,216.25 5,000,000.00 5.050 AA 4.931 222 11/09/2033 3133ENW37 55902 FEDERAL FARM CREDIT BANK 11/09/2022 5,000,000.00 4,992,216.25 5,000,000.00 5.050 AA 4.981 222 11/09/2033 3133ENW37 55903 FEDERAL FARM CREDIT BANK 11/09/2022 5,000,000.00 4,992,216.25 5,000,000.00 5.050 AA 4.981 222 11/09/2033 3133ENW37 55903 FEDERAL FARM CREDIT BANK 11/16/2022 5,000,000.00 4,992,216.25 5,000,000.00 5.050 AA 4.981 222 11/09/2033 3133ENW37 55903 FEDERAL FARM CREDIT BANK 11/16/2022 5,000,000.00 4,982,433.95 5,000,000.00 5.050 AA 4.981 222 11/09/2033 3133ENW37 55911 FEDERAL FARM CREDIT BANK 11/16/2022 5,000,000.00 4,982,433.95 5,000,000.00 5.050 AA 4.94 597 11/18/2024 3133ENW37 55911 FEDERAL FARM CREDIT BANK 11/16/2022 5,000,000.00 4,985,812.25 5,000,000.00 4.880 AA 4.981 597 11/18/2024 3130AJPTO 54881 FEDERAL HOME LOAN BANK 01/24/2023 5,000,000.00 4,985,812.25 5,000,000.00 4.880 AA 4.813 298 01/24/2024 3130AJW50 55169 FEDERAL HOME LOAN BANK 01/24/2021 3,000,000.00 2,713,670.80 3,000,000.00 0,500 AA 0.603 1,033 01/28/2026 3130AKW50 55163 FEDERAL HOME LOAN BANK 01/28/2021 3,000,000.00 2,712,670.80 3,000,000.00 0,550 AA 0.603 1,033 01/28/2026 3130AKW30 55165 FEDERAL HOME LOAN BANK 01/28/2021 3,000,000.00 2,712,670.80 3,000,000.00 0,550 AA 0.613 1,033 01/28/2026 3130AKW30 55165 FEDERAL HOME LOAN BANK 01/28/2021 3,000,000.00 2,713,670.50 3,000,000.00 0,550 AA 0.613 1,033 01/28/2026 3130AKW30 55165 FEDERAL HOME LOAN BANK 01/28/2021 3,000,000.00 2,713,833.27 3,000,000.00 0,550 AA 0.613 1,034 01/	3133ENEM8	55511	FEDERAL FARM CREDIT BANK	(11/29/2021	3,000,000.00	2,725,614.72	3,000,000.00	1.430	AA	1.410	1,332	11/23/2026
3133ENWLO 55738 FEDERAL FARM CREDIT BANK 05/16/2022 3,000,000.00 2,938,632.24 3,000,000.00 2,920 AA 2.880 411 05/16/2024 3133EN3R9 55928 FEDERAL FARM CREDIT BANK 12/07/2022 5,000,000.00 4,990,927.85 5,000,000.00 5,000 AA 4,932 250 12/07/2023 3133EN3R9 55929 FEDERAL FARM CREDIT BANK 12/07/2022 5,000,000.00 4,990,927.85 5,000,000.00 5,000 AA 4,932 250 12/07/2023 3133EN3R9 55901 FEDERAL FARM CREDIT BANK 11/09/2022 5,000,000.00 4,992,216.25 5,000,000.00 5,000 AA 4,981 222 11/09/2023 3133EN2G4 55908 FEDERAL FARM CREDIT BANK 11/09/2022 5,000,000.00 4,992,216.25 5,000,000.00 5,050 AA 4,981 222 11/09/2023 3133EN2G4 55908 FEDERAL FARM CREDIT BANK 11/09/2022 5,000,000.00 4,992,216.25 5,000,000.00 5,050 AA 4,981 222 11/09/2023 3133EN2G4 55908 FEDERAL FARM CREDIT BANK 11/16/2022 5,000,000.00 4,982,433.95 5,000,000.00 5,600 AA 5,523 1,325 11/16/2026 3133EN2G4 55901 FEDERAL FARM CREDIT BANK 11/16/2022 5,000,000.00 4,982,433.95 5,000,000.00 5,600 AA 4,994 597 11/18/2024 3133EN2G4 56009 FEDERAL FARM CREDIT BANK 11/18/2022 5,000,000.00 5,007,770.10 4,995,679.03 4,500 AA 4,494 597 11/18/2024 3130AJPT0 54881 FEDERAL HOME LOAN BANK 01/24/2023 5,000,000.00 4,985,812.25 5,000,000.00 4,885,81	3133ENFN5	55532	FEDERAL FARM CREDIT BANK	(12/09/2021	3,000,000.00	2,732,296.14	3,000,000.00	1.540	AA	1.519	1,339	11/30/2026
3133EN3R9 55928 FEDERAL FARM CREDIT BANK 12/07/2022 5,000,000.00 4,990,927.85 5,000,000.00 5.000 AA 4,932 250 12/07/2023 1338EN3R9 55929 FEDERAL FARM CREDIT BANK 12/07/2022 5,000,000.00 4,990,927.85 5,000,000.00 5.000 AA 4,932 250 12/07/2023 1338ENY87 55901 FEDERAL FARM CREDIT BANK 11/09/2022 5,000,000.00 4,992,216.25 5,000,000.00 5.050 AA 4,981 222 11/09/2023 1338ENY87 55902 FEDERAL FARM CREDIT BANK 11/09/2022 5,000,000.00 4,992,216.25 5,000,000.00 5.050 AA 4.981 222 11/09/2023 1338ENY87 55908 FEDERAL FARM CREDIT BANK 11/16/2022 5,000,000.00 4,992,433.95 5,000,000.00 5.050 AA 4.981 222 11/09/2023 1338ENZ94 55911 FEDERAL FARM CREDIT BANK 11/18/2022 5,000,000.00 4,982,433.95 5,000,000.00 5.050 AA 4.981 222 11/09/2023 1338ENZ94 55911 FEDERAL FARM CREDIT BANK 11/18/2022 5,000,000.00 4,982,433.95 5,000,000.00 4,995,679.03 4.500 AA 5.523 1,325 11/16/2026 1338ENZ94 55911 FEDERAL FARM CREDIT BANK 11/18/2022 5,000,000.00 4,985,812.25 5,000,000.00 4,880 AA 4.813 298 01/24/2024 1338ENZ94 55911 FEDERAL FARM CREDIT BANK 01/24/2023 5,000,000.00 4,985,812.25 5,000,000.00 4,880 AA 4.813 298 01/24/2024 1330AKMD5 55159 FEDERAL HOME LOAN BANK 01/24/2021 3,000,000.00 2,713,027.08 3,000,000.00 4,880 AA 4.813 298 01/24/2024 1330AKMD5 55160 FEDERAL HOME LOAN BANK 01/24/2021 3,000,000.00 2,713,027.08 3,000,000.00 0.500 AA 0.602 1,033 01/28/2026 1330AKNG9 55163 FEDERAL HOME LOAN BANK 01/28/2021 3,000,000.00 2,714,670.80 3,000,000.00 0.500 AA 0.602 1,033 01/28/2026 1330AKNG9 55164 FEDERAL HOME LOAN BANK 01/28/2021 3,000,000.00 2,714,197.89 3,000,000.00 0.500 AA 0.602 1,033 01/28/2026 1330AKNG9 55165 FEDERAL HOME LOAN BANK 01/28/2021 3,000,000.00 2,714,197.89 3,000,000.00 0.500 AA 0.434 1,033 01/28/2026 1330AKNG9 55164 FEDERAL HOME LOAN BANK 01/28/2021 3,000,000.00 2,718,906.12 3,000,000.00 0.500 AA 0.434 1,033 01/28/2026 1330AKNG9 55165 FEDERAL HOME LOAN BANK 01/29/2021 3,000,000.00 2,718,906.12 3,000,000.00 0.500 AA 0.513 1,034 01/28/2026 1330AKNG9 55167 FEDERAL HOME LOAN BANK 01/29/2021 3,000,000.00 2,718,906.12 3,000,000.00 0.500 AA	3133ENQX1	55643	FEDERAL FARM CREDIT BANK	(03/08/2022	3,000,000.00	2,912,710.02	3,000,000.00	1.670	AA	1.647	342	03/08/2024
3133ENY87 55901 FEDERAL FARM CREDIT BANK 12/07/2022 5,000,000.00 4,990,927.85 5,000,000.00 5.000 AA 4.932 250 12/07/2023 3133ENY87 55901 FEDERAL FARM CREDIT BANK 11/09/2022 5,000,000.00 4,992,216.25 5,000,000.00 5.050 AA 4.981 222 11/09/2023 3133ENY87 55902 FEDERAL FARM CREDIT BANK 11/09/2022 5,000,000.00 4,992,216.25 5,000,000.00 5.050 AA 4.981 222 11/09/2023 3133ENZ94 55908 FEDERAL FARM CREDIT BANK 11/16/2022 5,000,000.00 4,982,433.95 5,000,000.00 5.050 AA 4.981 222 11/09/2023 3133ENZ94 55911 FEDERAL FARM CREDIT BANK 11/16/2022 5,000,000.00 4,982,433.95 5,000,000.00 5.00 AA 4.941 297 11/16/2024 3133ENZ94 55911 FEDERAL FARM CREDIT BANK 11/16/2022 5,000,000.00 4,985,812.25 5,000,000.00 4,985,812.25 5,000,000.00 A880 AA 4.813 298 01/24/2024 3133ENZ94 55919 FEDERAL FARM CREDIT BANK 01/24/2023 5,000,000.00 4,985,812.25 5,000,000.00 4,885,812.25 5,000,000.00 A880 AA 4.813 298 01/24/2024 3130AJPT0 54881 FEDERAL HOME LOAN BANK 06/16/2020 1,333,333.33 1,238,291.80 1,333,333.33 0.760 AA 0.750 807 06/16/2025 3130AKMD5 55159 FEDERAL HOME LOAN BANK 01/27/2021 3,000,000.00 2,713,027.08 3,000,000.00 0.500 AA 0.493 1,031 01/26/2026 3130AKM06 55160 FEDERAL HOME LOAN BANK 01/28/2021 3,000,000.00 2,713,027.08 3,000,000.00 0.500 AA 0.493 1,033 01/28/2026 3130AKN09 55163 FEDERAL HOME LOAN BANK 01/28/2021 3,000,000.00 2,712,670.80 3,000,000.00 0.500 AA 0.493 1,033 01/28/2026 3130AKN09 55165 FEDERAL HOME LOAN BANK 01/28/2021 3,000,000.00 2,712,670.80 3,000,000.00 0.580 AA 0.513 1,033 01/28/2026 3130AKN09 55165 FEDERAL HOME LOAN BANK 01/28/2021 3,000,000.00 2,712,670.80 3,000,000.00 0.580 AA 0.434 1,034 01/28/2026 3130AKN09 55165 FEDERAL HOME LOAN BANK 01/28/2021 3,000,000.00 2,718,906.12 3,000,000.00 0.580 AA 0.513 1,034 01/28/2026 3130AKN09 55165 FEDERAL HOME LOAN BANK 01/28/2021 3,000,000.00 2,718,906.12 3,000,000.00 0.580 AA 0.513 1,034 01/28/2026 3130AKN09 55165 FEDERAL HOME LOAN BANK 01/28/2021 3,000,000.00 2,713,833.27 3,000,000.00 0.580 AA 0.531 1,034 01/29/2026 3130AKN09 55165 FEDERAL HOME LOAN BANK 01/29/2021 3,000,000.00	3133ENWL0	55738	FEDERAL FARM CREDIT BANK	(05/16/2022	3,000,000.00	2,938,632.24	3,000,000.00	2.920	AA	2.880	411	05/16/2024
3133ENY87 55901 FEDERAL FARM CREDIT BANK 11/09/2022 5,000,000.00 4,992,216.25 5,000,000.00 5.050 AA 4,981 222 11/09/2023 3133ENY87 55902 FEDERAL FARM CREDIT BANK 11/09/2022 5,000,000.00 4,992,216.25 5,000,000.00 5.050 AA 4,981 222 11/09/2023 3133ENZ94 55908 FEDERAL FARM CREDIT BANK 11/16/2022 5,000,000.00 4,982,433.95 5,000,000.00 5,600 AA 4.981 222 11/09/2023 3133ENZ94 55911 FEDERAL FARM CREDIT BANK 11/18/2022 5,000,000.00 5,000,777.01 4,995,679.03 4.500 AA 4.849 597 11/18/2024 3133ENGX3 56009 FEDERAL FARM CREDIT BANK 01/24/2023 5,000,000.00 4,985,812.25 5,000,000.00 4.880 AA 4.813 298 01/24/2024 3130AKD3 55169 FEDERAL HOME LOAN BANK 01/27/2021 3,000,000.00 2,713,027.08 3,000,000.00 0.500 AA 0.493 1,031 01/26/2	3133EN3R9	55928	FEDERAL FARM CREDIT BANK	(12/07/2022	5,000,000.00	4,990,927.85	5,000,000.00	5.000	AA	4.932	250	12/07/2023
3133ENY87 55902 FEDERAL FARM CREDIT BANK 11/09/2022 5,000,000.00 4,992,216.25 5,000,000.00 5.050 AA 4.981 222 11/09/2023 3133ENZ94 55908 FEDERAL FARM CREDIT BANK 11/16/2022 5,000,000.00 4,982,433.95 5,000,000.00 5.600 AA 5.523 1,325 11/16/2026 3133ENZ94 55911 FEDERAL FARM CREDIT BANK 11/18/2022 5,000,000.00 5,007,770.10 4,995,679.03 4.500 AA 4.494 597 11/18/2024 3133ENAX3 56009 FEDERAL FARM CREDIT BANK 01/24/2023 5,000,000.00 4,985,812.25 5,000,000.00 4.880 AA 4.813 298 01/24/2024 3130AJPTO 54881 FEDERAL HOME LOAN BANK 06/16/2020 1,333,333.33 1,238,291.80 1,333,333.33 0.760 AA 0.750 807 06/16/2025 3130AKMD5 55159 FEDERAL HOME LOAN BANK 01/27/2021 3,000,000.00 2,713,027.08 3,000,000.00 0.500 AA 0.493 1,031 01/26/2026 3130AKU61 55160 FEDERAL HOME LOAN BANK 01/27/2021 3,000,000.00 2,719,661.67 3,000,000.00 0.500 AA 0.602 1,002 1/22/2024 3130AKN09 55163 FEDERAL HOME LOAN BANK 01/28/2021 3,000,000.00 2,714,670.80 3,000,000.00 0.500 AA 0.493 1,033 01/28/2026 3130AKPQ3 55164 FEDERAL HOME LOAN BANK 01/28/2021 3,000,000.00 2,714,978.99 3,000,000.00 0.550 AA 0.513 1,033 01/28/2026 3130AKPQ3 55165 FEDERAL HOME LOAN BANK 01/28/2021 3,000,000.00 2,718,906.12 3,000,000.00 0.550 AA 0.513 1,034 01/28/2026 3130AKV99 55167 FEDERAL HOME LOAN BANK 01/29/2021 3,000,000.00 2,713,833.27 3,000,000.00 0.500 AA 0.434 1,034 01/29/2026 3130AKXQ4 55183 FEDERAL HOME LOAN BANK 01/29/2021 3,000,000.00 2,713,833.27 3,000,000.00 0.500 AA 0.513 1,034 01/29/2026 3130AKXQ4 55183 FEDERAL HOME LOAN BANK 01/29/2021 3,000,000.00 2,713,833.27 3,000,000.00 0.500 AA 0.513 1,034 01/29/2026 3130AKXQ4 55183 FEDERAL HOME LOAN BANK 01/29/2021 3,000,000.00 2,713,833.27 3,000,000.00 0.500 AA 0.513 1,034 01/29/2026 3130AKXQ4 55183 FEDERAL HOME LOAN BANK 01/29/2021 3,000,000.00 2,715,130.17 3,000,000.00 0.500 AA 0.502 1,048 02/12/2026	3133EN3R9	55929	FEDERAL FARM CREDIT BANK	(12/07/2022	5,000,000.00	4,990,927.85	5,000,000.00	5.000	AA	4.932	250	12/07/2023
3133ENZG4 55908 FEDERAL FARM CREDIT BANK 11/16/2022 5,000,000.00 4,982,433.95 5,000,000.00 5.600 AA 5.523 1,325 11/16/2026 3133ENZ94 55911 FEDERAL FARM CREDIT BANK 11/18/2022 5,000,000.00 5,007,770.10 4,995,679.03 4.500 AA 4.494 597 11/18/2024 3133EN6X3 56009 FEDERAL FARM CREDIT BANK 01/24/2023 5,000,000.00 4,985,812.25 5,000,000.00 4.880 AA 4.813 298 01/24/2024 3130ALPT0 54881 FEDERAL HOME LOAN BANK 06/16/2020 1,333,333.33 1,238,291.80 1,333,333.33 0.760 AA 0.493 1,031 01/26/2025 3130AKMD5 55159 FEDERAL HOME LOAN BANK 01/27/2021 3,000,000.00 2,713,027.08 3,000,000.00 0.500 AA 0.493 1,031 01/26/2026 3130AKN69 55163 FEDERAL HOME LOAN BANK 01/28/2021 3,000,000.00 2,712,670.80 3,000,000.00 0.500 AA 0.493 1,033 01/2	3133ENY87	55901	FEDERAL FARM CREDIT BANK	(11/09/2022	5,000,000.00	4,992,216.25	5,000,000.00	5.050	AA	4.981	222	11/09/2023
3133ENZ94 55911 FEDERAL FARM CREDIT BANK 11/18/2022 5,000,000.00 5,007,770.10 4,995,679.03 4.500 AA 4.494 597 11/18/2024 31/33EN6X3 56009 FEDERAL FARM CREDIT BANK 01/24/2023 5,000,000.00 4,985,812.25 5,000,000.00 4.880 AA 4.813 298 01/24/2024 31/30AJPT0 54881 FEDERAL HOME LOAN BANK 06/16/2020 1,333,333.33 1,238,291.80 1,333,333.33 0.760 AA 0.493 1,031 01/26/2025 31/30AKMD5 55159 FEDERAL HOME LOAN BANK 01/27/2021 3,000,000.00 2,713,027.08 3,000,000.00 0.500 AA 0.493 1,031 01/26/2026 31/30AKMD5 55160 FEDERAL HOME LOAN BANK 01/27/2021 3,000,000.00 2,719,661.67 3,000,000.00 0.500 AA 0.493 1,031 01/26/2026 31/30AKMO9 55163 FEDERAL HOME LOAN BANK 01/28/2021 3,000,000.00 2,714,197.89 3,000,000.00 0.500 AA 0.493 1,033 01/28/2026 31/30AKMD3 55164 FEDERAL HOME LOAN BANK 01/28/2021 3,000,000.00 2,718,906.12 3,000,000.00 0.500 AA 0.493 1,033 01/28/2026 31/30AKMD3 55166 FEDERAL HOME LOAN BANK 01/28/2021 3,000,000.00 2,718,906.12 3,000,000.00 0.500 AA 0.572 1,033 01/28/2026 31/30AKMD3 55166 FEDERAL HOME LOAN BANK 01/29/2021 3,000,000.00 2,718,906.12 3,000,000.00 0.500 AA 0.434 1,034 01/29/2026 31/30AKMD3 55167 FEDERAL HOME LOAN BANK 01/29/2021 3,000,000.00 2,713,833.27 3,000,000.00 0.500 AA 0.434 1,034 01/29/2026 31/30AKMD3 55183 FEDERAL HOME LOAN BANK 01/29/2021 3,000,000.00 2,713,833.27 3,000,000.00 0.500 AA 0.513 1,034 01/29/2026 31/30AKMD3 55183 FEDERAL HOME LOAN BANK 01/29/2021 3,000,000.00 2,713,833.27 3,000,000.00 0.500 AA 0.592 1,048 02/12/2026 31/30AKMD3 55183 FEDERAL HOME LOAN BANK 01/29/2021 3,000,000.00 2,715,130.17 3,000,000.00 0.500 AA 0.592 1,048 02/12/2026 31/30AKMD3 55183 FEDERAL HOME LOAN BANK 01/29/2021 3,000,000.00 2,715,130.17 3,000,000.00 0.500 AA 0.592 1,048 02/12/2026 31/30AKMD3 55183 FEDERAL HOME LOAN BANK 01/29/2021 3,000,000.00 2,715,130.17 3,000,000.00 0.500 AA 0.592 1,048 02/12/2026	3133ENY87	55902	FEDERAL FARM CREDIT BANK	(11/09/2022	5,000,000.00	4,992,216.25	5,000,000.00	5.050	AA	4.981	222	11/09/2023
3133EN6X3 56009 FEDERAL FARM CREDIT BANK 01/24/2023 5,000,000.00 4,985,812.25 5,000,000.00 4.880 AA 4.813 298 01/24/2024 3130AJPTO 54881 FEDERAL HOME LOAN BANK 06/16/2020 1,333,333.33 1,238,291.80 1,333,333.33 0.760 AA 0.750 807 06/16/2025 3130AKMD5 55159 FEDERAL HOME LOAN BANK 01/27/2021 3,000,000.00 2,713,027.08 3,000,000.00 0.500 AA 0.493 1,031 01/26/2026 3130AKW01 55160 FEDERAL HOME LOAN BANK 01/27/2021 3,000,000.00 2,719,661.67 3,000,000.00 0.750 AA 0.602 1,032 01/27/2026 3130AKW09 55163 FEDERAL HOME LOAN BANK 01/28/2021 3,000,000.00 2,714,197.89 3,000,000.00 0.500 AA 0.493 1,033 01/28/2026 3130AKW03 55164 FEDERAL HOME LOAN BANK 01/28/2021 3,000,000.00 2,714,197.89 3,000,000.00 0.520 AA 0.513 1,033 01/28/2026 3130AKPQ3 55165 FEDERAL HOME LOAN BANK 01/28/2021 3,000,000.00 2,718,906.12 3,000,000.00 0.580 AA 0.572 1,033 01/28/2026 3130AKVT3 55166 FEDERAL HOME LOAN BANK 01/29/2021 3,000,000.00 2,713,833.27 3,000,000.00 0.500 AA 0.434 1,034 01/29/2026 3130AKVY9 55167 FEDERAL HOME LOAN BANK 01/29/2021 3,000,000.00 2,713,833.27 3,000,000.00 0.500 AA 0.513 1,034 01/29/2026 3130AKVY9 55183 FEDERAL HOME LOAN BANK 02/12/2021 3,000,000.00 2,715,130.17 3,000,000.00 0.600 AA 0.592 1,048 02/12/2026 3130AKVQ4 55183 FEDERAL HOME LOAN BANK 02/12/2021 3,000,000.00 2,715,130.17 3,000,000.00 0.600 AA 0.592 1,048 02/12/2026 3130AKVQ4 55183 FEDERAL HOME LOAN BANK 02/12/2021 3,000,000.00 2,715,130.17 3,000,000.00 0.600 AA 0.592 1,048 02/12/2026	3133EN2G4	55908	FEDERAL FARM CREDIT BANK	(11/16/2022	5,000,000.00	4,982,433.95	5,000,000.00	5.600	AA	5.523	1,325	11/16/2026
3130AJPT0 54881 FEDERAL HOME LOAN BANK 06/16/2020 1,333,333.33 1,238,291.80 1,333,333.33 0.760 AA 0.750 807 06/16/2025 3130AKMD5 55159 FEDERAL HOME LOAN BANK 01/27/2021 3,000,000.00 2,713,027.08 3,000,000.00 0.500 AA 0.493 1,031 01/26/2026 3130AKU61 55160 FEDERAL HOME LOAN BANK 01/27/2021 3,000,000.00 2,719,661.67 3,000,000.00 0.750 AA 0.602 1,032 01/27/2026 3130AKN69 55163 FEDERAL HOME LOAN BANK 01/28/2021 3,000,000.00 2,712,670.80 3,000,000.00 0.500 AA 0.493 1,033 01/28/2026 3130AKU53 55164 FEDERAL HOME LOAN BANK 01/28/2021 3,000,000.00 2,714,197.89 3,000,000.00 0.520 AA 0.513 1,033 01/28/2026 3130AKPQ3 55165 FEDERAL HOME LOAN BANK 01/28/2021 3,000,000.00 2,718,906.12 3,000,000.00 0.580 AA 0.572 1,033 01/28/2026 3130AKTT3 55166 FEDERAL HOME LOAN BANK 01/29/2021 3,000,000.00 2,713,833.27 3,000,000.00 0.520 AA 0.434 1,034 01/29/2026 3130AKV99 55167 FEDERAL HOME LOAN BANK 01/29/2021 3,000,000.00 2,713,833.27 3,000,000.00 0.520 AA 0.513 1,034 01/29/2026 3130AKXQ4 55183 FEDERAL HOME LOAN BANK 02/12/2021 3,000,000.00 2,715,130.17 3,000,000.00 0.600 AA 0.592 1,048 02/12/2026 3130AKXQ4 55183 FEDERAL HOME LOAN BANK 02/12/2021 3,000,000.00 2,715,130.17 3,000,000.00 0.600 AA 0.592 1,048 02/12/2026	3133ENZ94	55911	FEDERAL FARM CREDIT BANK	(11/18/2022	5,000,000.00	5,007,770.10	4,995,679.03	4.500	AA	4.494	597	11/18/2024
3130AKMD5 55159 FEDERAL HOME LOAN BANK 01/27/2021 3,000,000.00 2,713,027.08 3,000,000.00 0.500 AA 0.493 1,031 01/26/2026 3130AKU61 55160 FEDERAL HOME LOAN BANK 01/27/2021 3,000,000.00 2,719,661.67 3,000,000.00 0.750 AA 0.602 1,032 01/27/2026 3130AKN69 55163 FEDERAL HOME LOAN BANK 01/28/2021 3,000,000.00 2,712,670.80 3,000,000.00 0.500 AA 0.493 1,033 01/28/2026 3130AKU53 55164 FEDERAL HOME LOAN BANK 01/28/2021 3,000,000.00 2,714,197.89 3,000,000.00 0.520 AA 0.513 1,033 01/28/2026 3130AKPQ3 55165 FEDERAL HOME LOAN BANK 01/28/2021 3,000,000.00 2,718,906.12 3,000,000.00 0.580 AA 0.572 1,033 01/28/2026 3130AKTT3 55166 FEDERAL HOME LOAN BANK 01/29/2021 3,000,000.00 2,713,833.27 3,000,000.00 0.520 AA 0.434 1,034 01/29/2026 3130AKV99 55167 FEDERAL HOME LOAN BANK 01/29/2021 3,000,000.00 2,713,833.27 3,000,000.00 0.520 AA 0.513 1,034 01/29/2026 3130AKXQ4 55183 FEDERAL HOME LOAN BANK 02/12/2021 3,000,000.00 2,715,130.17 3,000,000.00 0.600 AA 0.592 1,048 02/12/2026	3133EN6X3	56009	FEDERAL FARM CREDIT BANK	(01/24/2023	5,000,000.00	4,985,812.25	5,000,000.00	4.880	AA	4.813	298	01/24/2024
3130AKU61 55160 FEDERAL HOME LOAN BANK 01/27/2021 3,000,000.00 2,719,661.67 3,000,000.00 0.750 AA 0.602 1,032 01/27/2026 3130AKN69 55163 FEDERAL HOME LOAN BANK 01/28/2021 3,000,000.00 2,712,670.80 3,000,000.00 0.500 AA 0.493 1,033 01/28/2026 3130AKU53 55164 FEDERAL HOME LOAN BANK 01/28/2021 3,000,000.00 2,714,197.89 3,000,000.00 0.520 AA 0.513 1,033 01/28/2026 3130AKPQ3 55165 FEDERAL HOME LOAN BANK 01/28/2021 3,000,000.00 2,718,906.12 3,000,000.00 0.580 AA 0.572 1,033 01/28/2026 3130AKTT3 55166 FEDERAL HOME LOAN BANK 01/29/2021 3,000,000.00 2,732,416.50 3,000,000.00 0.500 AA 0.434 1,034 01/29/2026 3130AKVY9 55167 FEDERAL HOME LOAN BANK 01/29/2021 3,000,000.00 2,713,833.27 3,000,000.00 0.520 AA 0.513 1,034 01/29/2026 3130AKXQ4 55183 FEDERAL HOME LOAN BANK 02/12/2021 3,000,000.00 2,715,130.17 3,000,000.00 0.600 AA 0.592 1,048 02/12/2026	3130AJPT0	54881	FEDERAL HOME LOAN BANK		06/16/2020	1,333,333.33	1,238,291.80	1,333,333.33	0.760	AA	0.750	807	06/16/2025
3130AKN69 55163 FEDERAL HOME LOAN BANK 01/28/2021 3,000,000.00 2,712,670.80 3,000,000.00 0.500 AA 0.493 1,033 01/28/2026 3130AKU53 55164 FEDERAL HOME LOAN BANK 01/28/2021 3,000,000.00 2,714,197.89 3,000,000.00 0.520 AA 0.513 1,033 01/28/2026 3130AKPQ3 55165 FEDERAL HOME LOAN BANK 01/28/2021 3,000,000.00 2,718,906.12 3,000,000.00 0.580 AA 0.572 1,033 01/28/2026 3130AKTT3 55166 FEDERAL HOME LOAN BANK 01/29/2021 3,000,000.00 2,732,416.50 3,000,000.00 0.500 AA 0.434 1,034 01/29/2026 3130AKVY9 55167 FEDERAL HOME LOAN BANK 01/29/2021 3,000,000.00 2,713,833.27 3,000,000.00 0.520 AA 0.513 1,034 01/29/2026 3130AKXQ4 55183 FEDERAL HOME LOAN BANK 02/12/2021 3,000,000.00 2,715,130.17 3,000,000.00 0.600 AA 0.592 1,048 02/12/2026	3130AKMD5	55159	FEDERAL HOME LOAN BANK		01/27/2021	3,000,000.00	2,713,027.08	3,000,000.00	0.500	AA	0.493	1,031	01/26/2026
3130AKU53 55164 FEDERAL HOME LOAN BANK 01/28/2021 3,000,000.00 2,714,197.89 3,000,000.00 0.520 AA 0.513 1,033 01/28/2026 3130AKPQ3 55165 FEDERAL HOME LOAN BANK 01/28/2021 3,000,000.00 2,718,906.12 3,000,000.00 0.580 AA 0.572 1,033 01/28/2026 3130AKTT3 55166 FEDERAL HOME LOAN BANK 01/29/2021 3,000,000.00 2,732,416.50 3,000,000.00 0.500 AA 0.434 1,034 01/29/2026 3130AKVY9 55167 FEDERAL HOME LOAN BANK 01/29/2021 3,000,000.00 2,713,833.27 3,000,000.00 0.520 AA 0.513 1,034 01/29/2026 3130AKXQ4 55183 FEDERAL HOME LOAN BANK 02/12/2021 3,000,000.00 2,715,130.17 3,000,000.00 0.600 AA 0.592 1,048 02/12/2026	3130AKU61	55160	FEDERAL HOME LOAN BANK		01/27/2021	3,000,000.00	2,719,661.67	3,000,000.00	0.750	AA	0.602	1,032	01/27/2026
3130AKPQ3 55165 FEDERAL HOME LOAN BANK 01/28/2021 3,000,000.00 2,718,906.12 3,000,000.00 0.580 AA 0.572 1,033 01/28/2026 3130AKTT3 55166 FEDERAL HOME LOAN BANK 01/29/2021 3,000,000.00 2,732,416.50 3,000,000.00 0.500 AA 0.434 1,034 01/29/2026 3130AKVY9 55167 FEDERAL HOME LOAN BANK 01/29/2021 3,000,000.00 2,713,833.27 3,000,000.00 0.520 AA 0.513 1,034 01/29/2026 3130AKXQ4 55183 FEDERAL HOME LOAN BANK 02/12/2021 3,000,000.00 2,715,130.17 3,000,000.00 0.600 AA 0.592 1,048 02/12/2026	3130AKN69	55163	FEDERAL HOME LOAN BANK		01/28/2021	3,000,000.00	2,712,670.80	3,000,000.00	0.500	AA	0.493	1,033	01/28/2026
3130AKTT3 55166 FEDERAL HOME LOAN BANK 01/29/2021 3,000,000.00 2,732,416.50 3,000,000.00 0.500 AA 0.434 1,034 01/29/2026 3130AKVY9 55167 FEDERAL HOME LOAN BANK 01/29/2021 3,000,000.00 2,713,833.27 3,000,000.00 0.520 AA 0.513 1,034 01/29/2026 3130AKXQ4 55183 FEDERAL HOME LOAN BANK 02/12/2021 3,000,000.00 2,715,130.17 3,000,000.00 0.600 AA 0.592 1,048 02/12/2026	3130AKU53	55164	FEDERAL HOME LOAN BANK		01/28/2021	3,000,000.00	2,714,197.89	3,000,000.00	0.520	AA	0.513	1,033	01/28/2026
3130AKVY9 55167 FEDERAL HOME LOAN BANK 01/29/2021 3,000,000.00 2,713,833.27 3,000,000.00 0.520 AA 0.513 1,034 01/29/2026 3130AKXQ4 55183 FEDERAL HOME LOAN BANK 02/12/2021 3,000,000.00 2,715,130.17 3,000,000.00 0.600 AA 0.592 1,048 02/12/2026	3130AKPQ3	55165	FEDERAL HOME LOAN BANK		01/28/2021	3,000,000.00	2,718,906.12	3,000,000.00	0.580	AA	0.572	1,033	01/28/2026
3130AKXQ4 55183 FEDERAL HOME LOAN BANK 02/12/2021 3,000,000.00 2,715,130.17 3,000,000.00 0.600 AA 0.592 1,048 02/12/2026	3130AKTT3	55166	FEDERAL HOME LOAN BANK		01/29/2021	3,000,000.00	2,732,416.50	3,000,000.00	0.500	AA	0.434	1,034	01/29/2026
	3130AKVY9	55167	FEDERAL HOME LOAN BANK		01/29/2021	3,000,000.00	2,713,833.27	3,000,000.00	0.520	AA	0.513	1,034	01/29/2026
3130AL3S1 55187 FEDERAL HOME LOAN BANK 02/17/2021 3,000,000.00 2,717,179.26 2,999,827.33 0.625 AA 0.618 1,053 02/17/2026	3130AKXQ4	55183	FEDERAL HOME LOAN BANK		02/12/2021	3,000,000.00	2,715,130.17	3,000,000.00	0.600	AA	0.592	1,048	02/12/2026
	3130AL3S1	55187	FEDERAL HOME LOAN BANK		02/17/2021	3,000,000.00	2,717,179.26	2,999,827.33	0.625	AA	0.618	1,053	02/17/2026

Portfolio POOL AP PM (PRF_PM2) 7.3.11

Run Date: 05/31/2023 - 09:54

CUSIP	Investment #	Issuer	Average Balance	Purchase Date	Par Value	Market Value	Book Value	Stated Rate	S&P		Days to Maturity	Maturity Date
Federal Agency	Issues - Coupon											
3130AKVV5	55190	FEDERAL HOME LOAN BANK		02/18/2021	3,000,000.00	2,705,962.68	3,000,000.00	0.500	AA	0.493	1,054	02/18/2026
3130AL7G3	55193	FEDERAL HOME LOAN BANK		02/23/2021	3,000,000.00	2,712,916.89	3,000,000.00	0.600	AA	0.592	1,059	02/23/2026
3130ALCV4	55195	FEDERAL HOME LOAN BANK		02/24/2021	3,000,000.00	2,704,993.23	3,000,000.00	0.750	AA	0.740	1,060	02/24/2026
3130ALCV4	55196	FEDERAL HOME LOAN BANK		02/24/2021	3,000,000.00	2,704,993.23	3,000,000.00	0.750	AA	0.740	1,060	02/24/2026
3130AL5X8	55197	FEDERAL HOME LOAN BANK		02/24/2021	3,000,000.00	2,696,985.63	3,000,000.00	0.650	AA	0.641	1,060	02/24/2026
3130AL5X8	55198	FEDERAL HOME LOAN BANK		02/24/2021	3,000,000.00	2,696,985.63	3,000,000.00	0.650	AA	0.641	1,060	02/24/2026
3130AL6J8	55199	FEDERAL HOME LOAN BANK		02/24/2021	3,000,000.00	2,694,980.79	3,000,000.00	0.625	AA	0.616	1,060	02/24/2026
3130ALBM5	55200	FEDERAL HOME LOAN BANK		02/24/2021	3,000,000.00	2,694,980.79	3,000,000.00	0.625	AA	0.616	1,060	02/24/2026
3130AKXX9	55201	FEDERAL HOME LOAN BANK		02/25/2021	3,000,000.00	2,718,768.03	3,000,000.00	0.500	AA	0.493	1,061	02/25/2026
3130AKZ25	55207	FEDERAL HOME LOAN BANK		02/26/2021	3,000,000.00	2,716,306.44	3,000,000.00	0.650	AA	0.641	1,062	02/26/2026
3130ALHY3	55209	FEDERAL HOME LOAN BANK		03/09/2021	3,000,000.00	2,756,981.19	3,000,000.00	1.000	AA	0.848	1,073	03/09/2026
3130ALRN6	55223	FEDERAL HOME LOAN BANK		03/23/2021	3,000,000.00	2,722,132.32	3,000,000.00	0.920	AA	0.907	1,087	03/23/2026
3130ALGJ7	55224	FEDERAL HOME LOAN BANK		03/23/2021	2,925,000.00	2,654,747.64	2,925,000.00	1.000	AA	0.986	1,087	03/23/2026
3130ALTS3	55242	FEDERAL HOME LOAN BANK		03/30/2021	3,000,000.00	2,873,820.54	3,000,000.00	0.350	AA	0.345	362	03/28/2024
3130ALNZ3	55243	FEDERAL HOME LOAN BANK		03/30/2021	3,000,000.00	2,823,409.32	3,000,000.00	0.550	AA	0.542	548	09/30/2024
3130ALXV1	55286	FEDERAL HOME LOAN BANK		04/22/2021	3,000,000.00	2,735,629.80	3,000,000.00	1.100	AA	1.085	1,117	04/22/2026
3130ALYM0	55292	FEDERAL HOME LOAN BANK		04/28/2021	2,500,000.00	2,280,597.58	2,499,231.25	0.550	AA	0.552	1,123	04/28/2026
3130ALZQ0	55294	FEDERAL HOME LOAN BANK		04/28/2021	3,000,000.00	2,744,328.27	3,000,000.00	1.250	AA	1.011	1,123	04/28/2026
3130AM2J0	55295	FEDERAL HOME LOAN BANK		04/28/2021	3,000,000.00	2,730,194.43	3,000,000.00	1.050	AA	1.036	1,123	04/28/2026
3130ALZS6	55296	FEDERAL HOME LOAN BANK		04/28/2021	3,000,000.00	2,819,571.09	3,000,000.00	0.625	AA	0.616	576	10/28/2024
3130AM2V3	55297	FEDERAL HOME LOAN BANK		04/29/2021	3,000,000.00	2,806,738.89	3,000,000.00	0.700	AA	0.690	759	04/29/2025
3130AM4L3	55298	FEDERAL HOME LOAN BANK		04/29/2021	3,000,000.00	2,768,865.48	3,000,000.00	1.250	AA	1.085	1,124	04/29/2026
3130ALZC1	55299	FEDERAL HOME LOAN BANK		04/29/2021	3,000,000.00	2,862,770.49	3,000,000.00	0.400	AA	0.395	394	04/29/2024
3130AMK92	55339	FEDERAL HOME LOAN BANK		05/26/2021	3,000,000.00	2,817,022.32	3,000,000.00	0.550	AA	0.542	605	11/26/2024
3130AMG63	55340	FEDERAL HOME LOAN BANK		05/26/2021	3,000,000.00	2,755,668.84	3,000,000.00	0.500	AA	0.493	1,151	05/26/2026
3130AMNM0	55343	FEDERAL HOME LOAN BANK		05/27/2021	3,000,000.00	2,738,983.53	3,000,000.00	1.050	AA	0.927	1,152	05/27/2026
3130AMYQ9	55375	FEDERAL HOME LOAN BANK		06/30/2021	3,000,000.00	2,739,538.92	3,000,000.00	1.050	AA	0.952	1,186	06/30/2026
3130AMXH0	55376	FEDERAL HOME LOAN BANK		06/30/2021	3,000,000.00	2,813,462.91	2,999,251.19	0.600	AA	0.606	639	12/30/2024
3130AMTQ5	55379	FEDERAL HOME LOAN BANK		06/30/2021	3,000,000.00	2,808,476.64	3,000,000.00	0.500	AA	0.493	639	12/30/2024
3130ANAJ9	55386	FEDERAL HOME LOAN BANK		07/27/2021	3,000,000.00	2,715,239.31	3,000,000.00	1.000	AA	0.986	1,213	07/27/2026
3130ANEJ5	55388	FEDERAL HOME LOAN BANK		07/28/2021	3,200,000.00	2,983,338.59	3,200,000.00	0.520	AA	0.513	668	01/28/2025
3130ANM49	55409	FEDERAL HOME LOAN BANK		08/24/2021	3,000,000.00	2,855,736.12	3,000,000.00	0.400	AA	0.395	419	05/24/2024
3130ANND8	55410	FEDERAL HOME LOAN BANK		08/26/2021	3,000,000.00	2,713,490.76	3,000,000.00	1.050	AA	1.036	1,243	08/26/2026
3130ANJE1	55411	FEDERAL HOME LOAN BANK		08/26/2021	3,650,000.00	3,319,316.35	3,646,894.97	0.650	AA	0.666	1,243	08/26/2026
3130AP4F9	55439	FEDERAL HOME LOAN BANK		09/27/2021	3,000,000.00	2,789,549.43	3,000,000.00	0.570	AA	0.562	726	03/27/2025
3130AP3M5	55442	FEDERAL HOME LOAN BANK		09/28/2021	3,000,000.00	2,778,912.12	3,000,000.00	0.550	AA	0.542	727	03/28/2025
3130APCH6	55445	FEDERAL HOME LOAN BANK		09/29/2021	3,000,000.00	2,713,046.37	3,000,000.00	1.125	AA	1.110	1,277	09/29/2026
3130APCH6	55446	FEDERAL HOME LOAN BANK		09/29/2021	3,000,000.00	2,713,046.37	3,000,000.00	1.125	AA	1.110	1,277	09/29/2026

			Average	Purchase				Stated			Days to	Maturity
CUSIP	Investment #	Issuer	Balance	Date	Par Value	Market Value	Book Value	Rate	S&P	360 N	/laturity	Date
Federal Agency	Issues - Coupon											
3130APDL6	55447	FEDERAL HOME LOAN BANK	<	09/30/2021	3,000,000.00	2,785,985.34	3,000,000.00	0.800	AA	0.789	821	06/30/2025
3130AP2Y0	55448	FEDERAL HOME LOAN BANK	(09/30/2021	3,000,000.00	2,808,513.93	3,000,000.00	0.500	AA	0.493	639	12/30/2024
3130ANYR5	55449	FEDERAL HOME LOAN BANK	<	09/30/2021	3,000,000.00	2,696,516.67	3,000,000.00	0.950	AA	0.937	1,278	09/30/2026
3130ANYN4	55450	FEDERAL HOME LOAN BANK	(09/30/2021	3,000,000.00	2,701,234.08	3,000,000.00	1.000	AA	0.986	1,278	09/30/2026
3130AP6V2	55451	FEDERAL HOME LOAN BANK	(09/30/2021	3,000,000.00	2,705,945.61	3,000,000.00	1.050	AA	1.036	1,278	09/30/2026
3130APDV4	55463	FEDERAL HOME LOAN BANK	(10/07/2021	3,000,000.00	2,832,113.04	3,000,000.00	0.650	AA	0.641	555	10/07/2024
3130APHJ7	55478	FEDERAL HOME LOAN BANK	(10/28/2021	3,000,000.00	2,748,645.81	2,997,855.00	1.625	AA	1.372	1,306	10/28/2026
3130APDQ5	55479	FEDERAL HOME LOAN BANK	(10/28/2021	3,000,000.00	2,719,663.92	3,000,000.00	1.250	AA	1.233	1,306	10/28/2026
3130APDQ5	55480	FEDERAL HOME LOAN BANK	(10/28/2021	3,400,000.00	3,082,285.78	3,400,000.00	1.250	AA	1.233	1,306	10/28/2026
3130APJM8	55481	FEDERAL HOME LOAN BANK	(10/28/2021	3,000,000.00	2,797,237.38	3,000,000.00	0.820	AA	0.809	758	04/28/2025
3130APKX2	55482	FEDERAL HOME LOAN BANK	(10/28/2021	3,000,000.00	2,833,745.55	3,000,000.00	0.790	AA	0.779	576	10/28/2024
3130APRU1	55495	FEDERAL HOME LOAN BANK	(11/16/2021	3,000,000.00	2,857,186.98	3,000,000.00	1.000	AA	0.986	503	08/16/2024
3130APLJ2	55500	FEDERAL HOME LOAN BANK	(11/17/2021	3,000,000.00	2,916,319.68	3,000,000.00	0.500	AA	0.493	230	11/17/2023
3130APWH4	55509	FEDERAL HOME LOAN BANK	(11/24/2021	3,000,000.00	2,919,024.72	3,000,000.00	0.750	AA	0.740	235	11/22/2023
3130APXH3	55510	FEDERAL HOME LOAN BANK	(11/29/2021	3,000,000.00	2,918,282.94	3,000,000.00	0.800	AA	0.789	240	11/27/2023
3130AQ3B7	55512	FEDERAL HOME LOAN BANK	(11/30/2021	3,000,000.00	2,838,426.75	3,000,000.00	1.000	AA	0.986	604	11/25/2024
3130AQ3C5	55513	FEDERAL HOME LOAN BANK	(11/30/2021	3,000,000.00	2,839,772.70	3,000,000.00	1.000	AA	0.986	515	08/28/2024
3130AQAH6	55557	FEDERAL HOME LOAN BANK	(12/28/2021	3,000,000.00	2,865,936.30	3,000,000.00	1.000	AA	0.986	454	06/28/2024
3130AQ7C1	55564	FEDERAL HOME LOAN BANK	(12/30/2021	5,000,000.00	4,947,662.75	5,000,000.00	0.500	AA	0.494	90	06/30/2023
3130AQTZ6	55620	FEDERAL HOME LOAN BANK	(02/22/2022	2,000,000.00	1,954,987.04	2,000,000.00	1.700	AA	1.523	327	02/22/2024
3130AQTZ6	55621	FEDERAL HOME LOAN BANK	(02/22/2022	3,000,000.00	2,932,480.56	3,000,000.00	1.700	AA	1.303	327	02/22/2024
3130AQY49	55627	FEDERAL HOME LOAN BANK	(02/28/2022	3,000,000.00	2,868,986.13	3,000,000.00	2.000	AA	1.973	698	02/27/2025
3130AQWQ2	55628	FEDERAL HOME LOAN BANK	(02/28/2022	3,000,000.00	2,889,644.88	3,000,000.00	1.450	AA	1.430	423	05/28/2024
3130AQT52	55629	FEDERAL HOME LOAN BANK	(02/28/2022	3,025,000.00	2,929,694.50	3,025,000.00	1.250	AA	1.233	333	02/28/2024
3130AQT52	55630	FEDERAL HOME LOAN BANK	(02/28/2022	3,000,000.00	2,905,482.15	3,000,000.00	1.250	AA	1.233	333	02/28/2024
3130ARPP0	55685	FEDERAL HOME LOAN BANK	(04/14/2022	5,000,000.00	4,996,389.70	5,000,000.00	2.450	AA	1.886	13	04/14/2023
3130ARNY3	55707	FEDERAL HOME LOAN BANK	(04/27/2022	5,000,000.00	4,950,218.90	5,000,000.00	3.000	AA	2.466	209	10/27/2023
3130ARNY3	55708	FEDERAL HOME LOAN BANK	(04/27/2022	3,000,000.00	2,970,131.34	3,000,000.00	3.000	AA	2.460	209	10/27/2023
3130ARP96	55710	FEDERAL HOME LOAN BANK	(04/28/2022	3,000,000.00	2,916,415.02	3,000,000.00	3.000	AA	2.959	758	04/28/2025
3130ARRU7	55711	FEDERAL HOME LOAN BANK	(04/28/2022	5,000,000.00	4,993,596.40	5,000,000.00	3.000	AA	2.096	27	04/28/2023
3130ARPX3	55714	FEDERAL HOME LOAN BANK	(04/29/2022	3,500,000.00	3,421,099.05	3,500,000.00	2.625	AA	2.578	391	04/26/2024
3130ARWD9	55736	FEDERAL HOME LOAN BANK	(05/16/2022	2,965,000.00	2,909,396.11	2,965,000.00	2.650	AA	2.615	321	02/16/2024
3130ARYU9	55748	FEDERAL HOME LOAN BANK	(05/23/2022	5,000,000.00	4,917,532.75	5,000,000.00	3.000	AA	2.960	328	02/23/2024
3130ARWG2	55751	FEDERAL HOME LOAN BANK	<	05/25/2022	3,000,000.00	2,988,264.81	3,000,000.00	2.125	AA	2.096	54	05/25/2023
3130AS6R5	55752	FEDERAL HOME LOAN BANK	(05/26/2022	5,000,000.00	4,976,478.55	5,000,000.00	2.800	AA	2.411	76	06/16/2023
3130ASBS7	55756	FEDERAL HOME LOAN BANK	<	06/02/2022	5,000,000.00	4,964,547.75	5,000,000.00	2.250	AA	2.220	90	06/30/2023
3130ASC64	55762	FEDERAL HOME LOAN BANK	<	06/06/2022	5,000,000.00	4,964,279.65	5,000,000.00	2.300	AA	2.269	93	07/03/2023
3130AS5F2	55768	FEDERAL HOME LOAN BANK	(06/08/2022	5,000,000.00	4,921,240.70	5,000,000.00	3.125	AA	2.729	251	12/08/2023

			erage Purchase				Stated		YTM	Days to	Maturity
CUSIP	Investment #	Issuer Ba	lance Date	Par Value	Market Value	Book Value	Rate	S&P	360 N	Maturity	Date
Federal Agency	Issues - Coupon										
3130ASCC1	55790	FEDERAL HOME LOAN BANK	06/23/2022	5,000,000.00	4,980,026.55	5,000,000.00	3.000	AA	2.466	83	06/23/2023
3130ASKB4	55799	FEDERAL HOME LOAN BANK	06/29/2022	3,000,000.00	2,965,511.01	3,000,000.00	3.350	AA	3.304	272	12/29/2023
3130ASU72	55832	FEDERAL HOME LOAN BANK	08/24/2022	5,000,000.00	4,965,027.85	4,999,265.14	3.125	AA	3.120	145	08/24/2023
3130ATMQ7	55887	FEDERAL HOME LOAN BANK	10/13/2022	5,000,000.00	4,980,534.30	5,000,000.00	4.390	AA	4.330	195	10/13/2023
3130ATMQ7	55888	FEDERAL HOME LOAN BANK	10/13/2022	5,000,000.00	4,980,534.30	5,000,000.00	4.390	AA	4.330	195	10/13/2023
3130ATTY3	55895	FEDERAL HOME LOAN BANK	11/02/2022	5,000,000.00	4,998,307.60	4,997,968.30	4.750	AA	4.756	215	11/02/2023
3130ATWD5	55905	FEDERAL HOME LOAN BANK	11/15/2022	2,000,000.00	1,997,848.36	1,999,216.00	4.625	AA	4.626	228	11/15/2023
3130AUQT4	56005	FEDERAL HOME LOAN BANK	01/30/2023	5,000,000.00	4,999,868.15	5,000,000.00	4.881	AA	4.828	153	09/01/2023
3130AUJ62	56007	FEDERAL HOME LOAN BANK	01/30/2023	3,500,000.00	3,492,281.63	3,500,000.00	5.000	AA	4.932	300	01/26/2024
3130AUJ62	56008	FEDERAL HOME LOAN BANK	01/30/2023	3,325,000.00	3,317,667.54	3,325,000.00	5.000	AA	4.932	300	01/26/2024
3130AUNX8	56023	FEDERAL HOME LOAN BANK	01/25/2023	5,000,000.00	4,988,381.65	5,000,000.00	5.000	AA	4.935	326	02/21/2024
3130AUNX8	56024	FEDERAL HOME LOAN BANK	01/25/2023	5,000,000.00	4,988,381.65	5,000,000.00	5.000	AA	4.935	326	02/21/2024
3130AV7B2	56042	FEDERAL HOME LOAN BANK	03/01/2023	5,000,000.00	5,007,665.35	5,000,000.00	5.110	AA	5.038	146	08/25/2023
3130AV3S9	56043	FEDERAL HOME LOAN BANK	03/01/2023	5,000,000.00	5,014,348.85	5,000,000.00	5.250	AA	5.178	335	03/01/2024
3130AV3S9	56044	FEDERAL HOME LOAN BANK	03/01/2023	5,000,000.00	5,014,348.85	5,000,000.00	5.250	AA	5.178	335	03/01/2024
3130AVBR2	56051	FEDERAL HOME LOAN BANK	03/08/2023	5,000,000.00	5,012,663.85	5,000,000.00	5.510	AA	5.438	366	04/01/2024
3130AT7D3	56068	FEDERAL HOME LOAN BANK	03/29/2023	5,000,000.00	4,956,107.65	4,957,477.66	3.500	AA	3.118	251	12/08/2023
3130AT7D3	56069	FEDERAL HOME LOAN BANK	03/29/2023	5,000,000.00	4,956,107.65	4,958,039.76	3.500	AA	3.118	251	12/08/2023
3130AUU28	56074	FEDERAL HOME LOAN BANK	02/08/2023	5,000,000.00	5,009,234.25	4,999,177.07	5.000	AA	4.951	313	02/08/2024
3130AUUB8	56075	FEDERAL HOME LOAN BANK	02/08/2023	5,000,000.00	5,005,841.20	4,999,799.07	5.000	AAA	4.948	221	11/08/2023
3130AUU28	56076	FEDERAL HOME LOAN BANK	02/08/2023	5,000,000.00	5,009,234.25	4,999,786.81	5.000	AA	4.937	313	02/08/2024
3130AUV84	56085	FEDERAL HOME LOAN BANK	02/09/2023	5,000,000.00	5,002,872.85	5,000,000.00	5.000	AA	4.942	198	10/16/2023
3134GVVX3	54848	FEDERAL HOME LOAN MTG COF	RP 05/28/2020	3,000,000.00	2,787,013.53	3,000,000.00	0.750	AA	0.740	788	05/28/2025
3134GWZG4	55039	FEDERAL HOME LOAN MTG COF	RP 10/20/2020	3,000,000.00	2,748,780.96	3,000,000.00	0.600	AA	0.592	933	10/20/2025
3134GXEJ9	55073	FEDERAL HOME LOAN MTG COF	RP 11/25/2020	3,000,000.00	2,729,010.09	3,000,000.00	0.640	AA	0.631	968	11/24/2025
3134GXFA7	55077	FEDERAL HOME LOAN MTG COF	RP 11/30/2020	3,000,000.00	2,746,788.81	3,000,000.00	0.650	AA	0.641	970	11/26/2025
3137EAEZ8	55666	FEDERAL HOME LOAN MTG COF	RP 03/23/2022	5,000,000.00	4,864,263.45	4,946,397.51	0.250	AA	2.056	219	11/06/2023
3137EAEZ8	55675	FEDERAL HOME LOAN MTG COF	RP 04/06/2022	5,000,000.00	4,864,263.45	4,939,045.61	0.250	AA	2.309	219	11/06/2023
3134GXYF5	55798	FEDERAL HOME LOAN MTG COF	RP 06/29/2022	5,000,000.00	4,913,767.65	5,000,000.00	3.000	AA	2.960	362	03/28/2024
3137EAER6	55806	FEDERAL HOME LOAN MTG COF	RP 07/08/2022	5,000,000.00	4,981,815.80	4,988,134.34	0.375	AA	2.896	34	05/05/2023
3137EAER6	55817	FEDERAL HOME LOAN MTG COF	RP 08/03/2022	5,000,000.00	4,981,815.80	4,987,912.50	0.375	AA	2.941	34	05/05/2023
3134GXR63	55834	FEDERAL HOME LOAN MTG COF	RP 08/29/2022	5,000,000.00	4,940,638.90	5,000,000.00	4.050	AA	3.995	880	08/28/2025
3134GXS88	55838	FEDERAL HOME LOAN MTG COF	RP 08/30/2022	5,000,000.00	4,936,217.50	5,000,000.00	4.000	AA	3.952	699	02/28/2025
3135G0V34	54049	FEDERAL NATIONAL MORTGAGI	E 02/08/2019	3,000,000.00	2,942,465.79	2,998,112.05	2.500	AA	2.544	310	02/05/2024
3135G04Q3	54838	FEDERAL NATIONAL MORTGAGI	E 05/22/2020	3,000,000.00	2,982,112.86	2,999,573.58	0.250	AA	0.346	51	05/22/2023
3136G4ZR7	54930	FEDERAL NATIONAL MORTGAGI	E 07/21/2020	3,000,000.00	2,775,210.00	3,000,000.00	0.700	AA	0.690	842	07/21/2025
3136G4G23	54944	FEDERAL NATIONAL MORTGAGI	E 07/30/2020	3,000,000.00	2,767,028.70	3,000,000.00		AA	0.592	850	07/29/2025
3136G4L84	54964	FEDERAL NATIONAL MORTGAGI	E 08/18/2020	3,000,000.00	2,746,052.43	3,000,000.00	0.570	AA	0.562	870	08/18/2025

Run Date: 05/31/2023 - 09:54

CUSIP	Investment #	Issuer	Average Balance	Purchase Date	Par Value	Market Value	Book Value	Stated Rate	S&P	YTM E 360 M	-	Maturity Date
Federal Agency	Issues - Coupon											
3136G4H63	54968	FEDERAL NATIONA	L MORTGAGE	08/19/2020	3,000,000.00	2,759,267.94	3,000,000.00	0.550	AA	0.542	871	08/19/2025
3136G42F9	54974	FEDERAL NATIONA	L MORTGAGE	08/27/2020	3,000,000.00	2,762,429.85	2,998,556.67	0.625	AA	0.637	879	08/27/2025
3136G4W41	54975	FEDERAL NATIONA	L MORTGAGE	08/27/2020	3,000,000.00	2,764,546.80	3,000,000.00	0.650	AA	0.641	877	08/25/2025
3135GADM0	55963	FEDERAL NATIONA	L MORTGAGE	12/20/2022	5,000,000.00	4,991,348.75	5,000,000.00	5.000	AA	4.932	263	12/20/2023
3135GAEU1	56028	Fannie Mae Discoun	t	02/13/2023	5,000,000.00	4,993,204.00	5,000,000.00	5.125	AA	5.055	130	08/09/2023
3134GY4B5	55915	FREDDIE MAC		11/28/2022	5,000,000.00	4,982,447.65	5,000,000.00	5.000	AA	4.936	513	08/26/2024
3134GY3X8	55918	FREDDIE MAC		11/30/2022	2,500,000.00	2,495,515.30	2,500,000.00	5.100	AA	5.035	517	08/30/2024
3134GYEB4	56006	FREDDIE MAC		01/30/2023	5,000,000.00	4,987,718.85	5,000,000.00	5.000	AA	4.936	573	10/25/2024
3134GYJ29	56030	FREDDIE MAC		02/14/2023	5,000,000.00	4,997,199.90	5,000,000.00	5.150	AAA	5.079	685	02/14/2025
	Sul	btotal and Average	570,988,353.62	_	576,823,333.33	552,753,042.21	576,575,557.08	_		2.192	588	
Federal Agency	Issues - Discoun	nt										
313312GB0	55821	Federal Farm Credit	Discount	08/05/2022	5,000,000.00	4,966,563.70	4,875,458.33	3.050	AA	3.163	55	05/26/2023
313312GF1	55829	Federal Farm Credit	Discount	08/22/2022	5,000,000.00	4,964,049.30	4,876,281.94	3.170	AA	3.289		05/30/2023
313312LR9	55846	Federal Farm Credit		09/13/2022	5,000,000.00	4,894,366.20	4,807,361.11	3.800	AA	3.968	165	09/13/2023
313312LR9	55847	Federal Farm Credit	Discount	09/13/2022	5,000,000.00	4,894,366.20	4,807,361.11	3.800	AA	3.968	165	09/13/2023
313312HC7	55853	Federal Farm Credit	Discount	09/15/2022	5,000,000.00	4,949,425.60	4,849,416.67	3.900	AA	4.045	80	06/20/2023
313312HC7	55854	Federal Farm Credit	Discount	09/15/2022	5,000,000.00	4,949,425.60	4,849,416.67	3.900	AA	4.045	80	06/20/2023
313312FA3	55897	Federal Farm Credit	Discount	11/02/2022	5,000,000.00	4,982,307.60	4,887,750.00	4.490	AA	4.593	30	05/01/2023
313312KV1	55898	Federal Farm Credit	Discount	11/02/2022	5,000,000.00	4,907,392.30	4,810,708.33	4.620	AA	4.823	145	08/24/2023
313312PE4	55907	Federal Farm Credit	Discount	11/15/2022	5,000,000.00	4,857,492.00	4,770,100.00	4.560	AA	4.789	226	11/13/2023
313312ME7	55917	Federal Farm Credit	Discount	11/29/2022	5,000,000.00	4,886,038.15	4,803,513.89	4.700	AA	4.912	178	09/26/2023
313312PG9	55942	Federal Farm Credit	Discount	12/15/2022	5,000,000.00	4,856,238.10	4,785,972.22	4.600	AA	4.823	228	11/15/2023
313312PG9	55943	Federal Farm Credit	Discount	12/15/2022	5,000,000.00	4,856,238.10	4,785,972.22	4.600	AA	4.823	228	11/15/2023
313312PG9	55944	Federal Farm Credit	Discount	12/15/2022	5,000,000.00	4,856,238.10	4,785,972.22	4.600	AA	4.823	228	11/15/2023
313312KL3	55947	Federal Farm Credit	Discount	12/16/2022	5,000,000.00	4,913,169.85	4,845,388.89	4.600	AA	4.787	136	08/15/2023
313312LJ7	55953	Federal Farm Credit	Discount	12/19/2022	5,000,000.00	4,898,856.45	4,832,525.00	4.620	AA	4.816	158	09/06/2023
313312NQ9	55961	Federal Farm Credit	Discount	12/20/2022	5,000,000.00	4,866,251.90	4,796,772.22	4.660	AA	4.880	212	10/30/2023
313312KW9	55977	Federal Farm Credit	Discount	12/28/2022	5,000,000.00	4,906,750.75	4,844,333.33	4.670	AA	4.861	146	08/25/2023
313312KW9	55978	Federal Farm Credit	Discount	12/28/2022	5,000,000.00	4,906,750.75	4,844,333.33	4.670	AA	4.861	146	08/25/2023
313312PE4	55987	Federal Farm Credit	Discount	01/12/2023	5,000,000.00	4,857,492.00	4,801,326.39	4.690	AA	4.904	226	11/13/2023
313312LY4	55989	Federal Farm Credit	Discount	01/13/2023	5,000,000.00	4,889,880.10	4,838,541.67	4.650	AA	4.832	172	09/20/2023
313312RB	56032	Federal Farm Credit	Discount	02/15/2023	5,000,000.00	4,829,763.20	4,787,138.89	4.850	AA	5.082	271	12/28/2023
313312JX9	56033	Federal Farm Credit	Discount	02/16/2023	5,000,000.00	4,921,527.20	4,888,202.78		AA	4.930	123	08/02/2023
313312HL7	56034	Federal Farm Credit	Discount	02/16/2023	5,000,000.00	4,944,267.50	4,912,550.00		AA	4.855	88	06/28/2023
313312KG4	56035	Federal Farm Credit	Discount	02/17/2023	5,000,000.00	4,915,739.80	4,882,361.11	4.840	AA	4.957	132	08/11/2023
313312MQ0	56039	Federal Farm Credit	Discount	02/27/2023	5,000,000.00	4,881,354.50	4,848,062.50	4.950	AA	5.134	188	10/06/2023
313312JR2	56041	Federal Farm Credit	Discount	02/28/2023	5,000,000.00	4,925,374.20	4,898,597.22	4.900	AA	5.001	117	07/27/2023

CUSIP	Investment #	laarran	Average Balance	Purchase Date	Par Value	Market Value	Book Value	Stated Rate	S&P		Days to Maturity	Maturity Date
Federal Agency	Issues - Discount											
313312MU1	56061	Federal Farm Credit Discount		03/23/2023	5,000,000.00	4,878,834.15	4,869,350.00	4.680	AA	4.902	192	10/10/2023
313312HR4	55869	FEDERAL FARM CREDIT BAN	K	10/13/2022	5,000,000.00	4,940,855.75	4,845,852.78		AA	4.389	93	07/03/2023
313384HZ5	55867	FEDERAL HOME LOAN BANK		10/11/2022	5,000,000.00	4,935,689.85	4,842,077.08	4.165	AA	4.333	101	07/11/2023
313384FL8	55735	Federal Home Loan Discount		05/12/2022	5,000,000.00	4,976,004.05	4,894,844.44	2.080	AA	2.143	40	05/11/2023
313384FY0	55747	Federal Home Loan Discount		05/23/2022	5,000,000.00	4,968,450.30	4,890,500.00	2.160	AA	2.227	52	05/23/2023
313384JX8	55827	Federal Home Loan Discount		08/18/2022	5,000,000.00	4,921,527.20	4,843,919.44	3.220	AA	3.346	123	08/02/2023
313384JR1	55828	Federal Home Loan Discount		08/19/2022	5,000,000.00	4,925,374.20	4,847,762.50	3.205	AA	3.329	117	07/27/2023
313384GX1	55830	Federal Home Loan Discount		08/17/2022	5,000,000.00	4,952,652.15	4,869,972.22	3.100	AA	3.216	75	06/15/2023
313384EP0	55831	Federal Home Loan Discount		08/17/2022	5,000,000.00	4,989,367.80	4,895,108.33	3.070	AA	3.183	19	04/20/2023
313384GW3	55839	Federal Home Loan Discount		08/30/2022	5,000,000.00	4,953,297.70	4,869,200.00	3.270	AA	3.372	74	06/14/2023
313384KS7	55840	Federal Home Loan Discount		08/31/2022	5,000,000.00	4,909,317.40	4,834,826.39	3.350	AA	3.483	142	08/21/2023
313384HD4	55841	Federal Home Loan Discount		08/31/2022	5,000,000.00	4,948,780.55	4,864,025.00	3.330	AA	3.446	81 (06/21/2023
313384GW3	55842	Federal Home Loan Discount		09/01/2022	5,000,000.00	4,953,297.70	4,865,341.67	3.390	AA	3.507	74 (06/14/2023
313384HU6	55844	Federal Home Loan Discount		09/08/2022	5,000,000.00	4,938,917.90	4,855,144.00	3.465	AA	3.591	96	07/06/2023
313384JB6	55855	Federal Home Loan Discount		09/16/2022	5,000,000.00	4,934,399.20	4,840,625.00	3.825	AA	3.973	103	07/13/2023
313384HN2	55856	Federal Home Loan Discount		09/19/2022	5,000,000.00	4,942,978.85	4,845,772.22	3.910	AA	4.058	90	06/30/2023
313384LC1	55860	Federal Home Loan Discount		09/21/2022	5,000,000.00	4,902,903.35	4,808,888.89	4.000	AA	4.176	152	08/31/2023
313384ET2	55865	Federal Home Loan Discount		10/11/2022	5,000,000.00	4,986,869.35	4,888,958.33	4.100	AA	4.238	23	04/24/2023
313384ML0	55878	Federal Home Loan Discount		10/14/2022	5,000,000.00	4,880,601.75	4,785,258.33	4.380	AA	4.590	184	10/02/2023
313384ET2	55880	Federal Home Loan Discount		10/19/2022	5,000,000.00	4,986,869.35	4,888,579.17	4.290	AA	4.436	23	04/24/2023
313384JG5	55881	Federal Home Loan Discount		10/20/2022	5,000,000.00	4,931,174.10	4,830,625.00	4.500	AA	4.691	108	07/18/2023
313384JS9	55883	Federal Home Loan Discount		10/21/2022	5,000,000.00	4,924,730.20	4,824,611.11	4.510	AA	4.705	118	07/28/2023
313384EQ8	55884	Federal Home Loan Discount		10/26/2022	5,000,000.00	4,988,499.00	4,892,079.17	4.390	AA	4.487	20	04/21/2023
313384LD9	55891	Federal Home Loan Discount		10/06/2022	5,000,000.00	4,902,066.25	4,811,166.67	4.120	AA	4.303	153	09/01/2023
313384GP8	55893	Federal Home Loan Discount		11/01/2022	5,000,000.00	4,957,819.00	4,865,263.89	4.450	AA	4.601	67 (06/07/2023
313384JH3	55899	Federal Home Loan Discount		11/04/2022	5,000,000.00	4,930,529.35	4,835,805.56	4.600	AA	4.782	109	07/19/2023
313384ED7	55906	Federal Home Loan Discount		11/15/2022	5,000,000.00	4,995,619.30	4,910,575.00	4.410	AA	4.553	9 (04/10/2023
313384ET2	55910	Federal Home Loan Discount		11/18/2022	5,000,000.00	4,986,869.35	4,902,747.22	4.460	AA	4.548	23	04/24/2023
313384FQ7	55912	Federal Home Loan Discount		11/23/2022	5,000,000.00	4,973,484.85	4,890,193.06	4.570	AA	4.673	44 (05/15/2023
313384HJ1	55913	Federal Home Loan Discount		11/28/2022	5,000,000.00	4,945,556.55	4,865,687.50	4.605	AA	4.760	86 (06/26/2023
313384JQ3	55914	Federal Home Loan Discount		11/28/2022	5,000,000.00	4,926,018.30	4,845,500.00	4.635	AA	4.810	116	07/26/2023
313384ET2	55916	Federal Home Loan Discount		11/28/2022	5,000,000.00	4,986,869.35	4,908,227.08	4.495	AA	4.579	23	04/24/2023
313384EW5	55920	Federal Home Loan Discount		11/30/2022	5,000,000.00	4,984,996.40	4,906,986.11	4.525	AA	4.611	26	04/27/2023
313384HJ1	55921	Federal Home Loan Discount		12/01/2022	5,000,000.00	4,945,556.55	4,866,168.75	4.655	AA	4.831	86 (06/26/2023
313384KW8	55922	Federal Home Loan Discount		12/01/2022	5,000,000.00	4,906,750.75	4,826,264.58	4.685	AA	4.889	146	08/25/2023
313384EM7	55923	Federal Home Loan Discount		12/05/2022	5,000,000.00	4,990,617.45	4,915,877.78	4.520	AA	4.597	17	04/18/2023
313384LD9	55926	Federal Home Loan Discount		12/06/2022	5,000,000.00	4,902,066.25	4,825,523.61	4.670	AA	4.873	153	09/01/2023
313384LT4	55927	Federal Home Loan Discount		12/06/2022	5,000,000.00	4,893,084.05	4,815,263.89	4.700	AA	4.911	167	09/15/2023

CLICID			Average	Purchase	-			Stated			Days to	Maturity
CUSIP	Investment #	Issuer	Balance	Date	Par Value	Market Value	Book Value	Rate	S&P	360 N	<i>l</i> laturity	Date
Federal Agency Is	ssues - Discount											
313384HV4	55933	Federal Home Loan Discount		12/08/2022	5,000,000.00	4,938,272.15	4,864,315.28	4.630	AA	4.807	97	07/07/2023
313384ET2	55935	Federal Home Loan Discount		12/12/2022	5,000,000.00	4,986,869.35	4,916,505.56	4.520	AA	4.597	23	04/24/2023
313384HC6	55938	Federal Home Loan Discount		12/13/2022	5,000,000.00	4,949,425.60	4,879,775.00	4.580	AA	4.744	80	06/20/2023
313384GY9	55940	Federal Home Loan Discount		12/13/2022	5,000,000.00	4,951,108.35	4,882,319.44	4.580	AA	4.742	76	06/16/2023
313384GB9	55941	Federal Home Loan Discount		12/15/2022	5,000,000.00	4,966,563.70	4,897,850.00	4.540	AA	4.635	55	05/26/2023
313384JF7	55945	Federal Home Loan Discount		12/16/2022	10,000,000.00	9,863,637.90	9,728,720.83	4.585	AA	4.759	107	07/17/2023
313384GA1	55946	Federal Home Loan Discount		12/16/2022	5,000,000.00	4,967,192.50	4,898,888.89	4.550	AA	4.644	54	05/25/2023
313384HN2	55949	Federal Home Loan Discount		12/16/2022	5,000,000.00	4,942,978.85	4,875,594.44	4.570	AA	4.736	90	06/30/2023
313384EV7	55950	Federal Home Loan Discount		12/16/2022	5,000,000.00	4,985,313.70	4,918,306.94	4.490	AA	4.565	25	04/26/2023
313384HD4	55951	Federal Home Loan Discount		12/19/2022	5,000,000.00	4,948,780.55	4,882,444.44	4.600	AA	4.763	81	06/21/2023
313384EL9	55952	Federal Home Loan Discount		12/19/2022	5,000,000.00	4,991,242.40	4,925,790.28	4.490	AA	4.558	16	04/17/2023
313384HE2	55955	Federal Home Loan Discount		12/19/2022	5,000,000.00	4,948,135.60	4,882,319.44	4.580	AA	4.742	82	06/22/2023
313384EL9	55956	Federal Home Loan Discount		12/19/2022	5,000,000.00	4,991,242.40	4,925,790.28	4.490	AA	4.558	16	04/17/2023
313384HC6	55957	Federal Home Loan Discount		12/19/2022	5,000,000.00	4,949,425.60	4,883,591.67	4.580	AA	4.741	80	06/20/2023
313384JJ9	55958	Federal Home Loan Discount		12/16/2022	10,000,000.00	9,859,769.30	9,724,900.00	4.585	AA	4.761	110	07/20/2023
313384EW5	55959	Federal Home Loan Discount		12/20/2022	5,000,000.00	4,984,996.40	4,919,911.11	4.505	AA	4.578	26	04/27/2023
313384EW5	55960	Federal Home Loan Discount		12/20/2022	5,000,000.00	4,984,996.40	4,919,911.11	4.505	AA	4.578	26	04/27/2023
313384FT1	55969	Federal Home Loan Discount		12/22/2022	5,000,000.00	4,971,596.30	4,907,716.67	4.520	AA	4.605	47	05/18/2023
313384EW5	55970	Federal Home Loan Discount		12/27/2022	10,000,000.00	9,969,992.80	9,847,573.61	4.535	AA	4.605	26	04/27/2023
313384HF9	55971	Federal Home Loan Discount		12/27/2022	5,000,000.00	4,947,490.70	4,886,030.56	4.610	AA	4.718	83	06/23/2023
313384GF0	55972	Federal Home Loan Discount		12/27/2022	5,000,000.00	4,964,049.30	4,902,038.89	4.580	AA	4.672	59	05/30/2023
313384MN6	55974	Federal Home Loan Discount		12/28/2022	5,000,000.00	4,882,615.15	4,819,944.44	4.630	AA	4.834	186	10/04/2023
313384HL6	55975	Federal Home Loan Discount		12/28/2022	5,000,000.00	4,944,267.50	4,881,447.22	4.690	AA	4.804	88	06/28/2023
313384JV2	55976	Federal Home Loan Discount		12/28/2022	5,000,000.00	4,922,798.70	4,861,444.44	4.640	AA	4.819	121	07/31/2023
313384EX3	55979	Federal Home Loan Discount		01/09/2023	5,000,000.00	4,984,372.20	4,930,966.67	4.560	AA	4.624	27	04/28/2023
313384EX3	55980	Federal Home Loan Discount		01/10/2023	5,000,000.00	4,984,372.20	4,931,450.00	4.570	AA	4.698	27	04/28/2023
313384GB9	55981	Federal Home Loan Discount		01/10/2023	5,000,000.00	4,966,563.70	4,912,733.33	4.620	AA	4.702	55	05/26/2023
313384JA8	55984	Federal Home Loan Discount		01/11/2023	5,000,000.00	4,935,044.50	4,880,309.72	4.735	AA	4.851	102	07/12/2023
313384EX3	55986	Federal Home Loan Discount		01/11/2023	5,000,000.00	4,984,372.20	4,932,084.72	4.570	AA	4.633	27	04/28/2023
313384JC4	55988	Federal Home Loan Discount		01/13/2023	6,000,000.00	5,920,504.80	5,857,585.00	4.695	AA	4.809	104	07/14/2023
313384EX3	55993	Federal Home Loan Discount		01/18/2023	5,000,000.00	4,984,372.20	4,936,111.11	4.600	AA	4.660	27	04/28/2023
313384JH3	55994	Federal Home Loan Discount		01/18/2023	9,000,000.00	8,874,952.83	8,786,150.00	4.700	AA	4.814	109	07/19/2023
313384KK4	55995	Federal Home Loan Discount		01/19/2023	5,000,000.00	4,913,812.20	4,865,593.75	4.675	AA	4.833	135	08/14/2023
313384JZ3	55996	Federal Home Loan Discount		01/19/2023	5,000,000.00	4,920,240.50	4,871,676.39	4.690	AA	4.842	125	08/04/2023
313384HC6	55998	Federal Home Loan Discount		01/19/2023	5,000,000.00	4,949,425.60	4,901,411.11	4.670	AA	4.764	80	06/20/2023
313384EX3	55999	Federal Home Loan Discount		01/19/2023	4,000,000.00	3,987,497.76	3,949,400.00	4.600	AA	4.659	27	04/28/2023
313384RS0	56000	Federal Home Loan Discount		01/23/2023	5,000,000.00	4,820,835.45	4,772,850.00	4.620	AA	4.851	286	01/12/2024
313384JJ9	56001	Federal Home Loan Discount		01/26/2023	5,000,000.00	4,929,884.65	4,885,763.89	4.700	AA	4.810	110	07/20/2023

CUSIP	Investment #	Issuer	Average Balance	Purchase Date	Par Value	Market Value	Book Value	Stated Rate	S&P	YTM D 360 M	-	Maturity Date
Federal Agency	Issues - Discount											
313384KK4	56002	Federal Home Loan Discount		01/26/2023	5,000,000.00	4,913,812.20	4,869,444.44	4.700	AA	4.854	135	08/14/2023
313384JS9	56003	Federal Home Loan Discount		01/26/2023	5,000,000.00	4,924,730.20	4,880,541.67	4.700	AA	4.842	118	07/28/2023
313384HR3	56010	Federal Home Loan Discount		01/31/2023	5,000,000.00	4,940,855.75	4,900,125.00	4.700	AA	4.796	93 (07/03/2023
313384LC1	56013	Federal Home Loan Discount		02/02/2023	5,000,000.00	4,902,903.35	4,862,625.00	4.710	AA	4.872	152	08/31/2023
313384ML0	56014	Federal Home Loan Discount		02/02/2023	5,000,000.00	4,880,601.75	4,842,363.89	4.690	AA	4.870	184	10/02/2023
313384SP5	56015	Federal Home Loan Discount		02/06/2023	5,000,000.00	4,810,828.75	4,765,350.00	4.680	AA	4.919	307	02/02/2024
313384SP5	56016	Federal Home Loan Discount		02/06/2023	5,000,000.00	4,810,828.75	4,765,350.00	4.680	AA	4.919	307	02/02/2024
313384ST7	56020	Federal Home Loan Discount		02/07/2023	5,000,000.00	4,808,395.95	4,759,861.11	4.750	AA	4.997	311	02/06/2024
313384MP1	56021	Federal Home Loan Discount		02/07/2023	5,000,000.00	4,881,984.80	4,840,833.33	4.775	AA	4.960	187	10/05/2023
313384LJ6	56022	Federal Home Loan Discount		02/07/2023	5,000,000.00	4,898,856.45	4,860,212.50	4.770	AA	4.936	158	09/06/2023
313384SW0	56026	Federal Home Loan Discount		02/10/2023	5,000,000.00	4,806,572.15	4,758,344.44	4.780	AA	5.030	314	02/09/2024
313384QK8	56029	Federal Home Loan Discount		02/13/2023	5,000,000.00	4,839,724.70	4,798,247.22	4.810	AA	5.032	255	12/12/2023
313384KM0	56031	Federal Home Loan Discount		02/15/2023	5,000,000.00	4,912,527.55	4,877,529.17	4.845	AA	4.967	137	08/16/2023
313384ND7	56036	Federal Home Loan Discount		02/21/2023	5,000,000.00	4,873,168.10	4,837,000.00	4.890	AA	5.083	201	10/19/2023
313384PM5	56037	Federal Home Loan Discount		02/24/2023	5,000,000.00	4,853,104.70	4,815,809.72	4.930	AA	5.143	233	11/20/2023
313384PN3	56038	Federal Home Loan Discount		02/27/2023	5,000,000.00	4,852,478.25	4,815,695.83	4.970	AA	5.185	234	11/21/2023
313384GY9	56040	Federal Home Loan Discount		02/28/2023	5,000,000.00	4,951,108.35	4,927,550.00	4.830	AA	4.901	76 (06/16/2023
313384TT6	56045	Federal Home Loan Discount		03/02/2023	5,000,000.00	4,797,075.55	4,743,232.64	5.065	AA	5.357	335	03/01/2024
313384NS4	56046	Federal Home Loan Discount		03/02/2023	5,000,000.00	4,865,022.35	4,829,200.00	5.040	AA	5.297	214	11/01/2023
313384TR0	56047	Federal Home Loan Discount		03/02/2023	5,000,000.00	4,795,037.60	4,746,908.33	5.020	AA	5.307	333	02/28/2024
313384MN6	56048	Federal Home Loan Discount		03/07/2023	5,000,000.00	4,882,615.15	4,853,179.17	5.010	AA	5.259	186	10/04/2023
313384MN6	56049	Federal Home Loan Discount		03/07/2023	5,000,000.00	4,882,615.15	4,853,179.17	5.010	AA	5.259	186	10/04/2023
313384MG1	56050	Federal Home Loan Discount		03/08/2023	5,000,000.00	4,884,758.20	4,857,766.67	5.020	AA	5.269	180	09/28/2023
313384JK6	56052	Federal Home Loan Discount		03/09/2023	5,000,000.00	4,929,240.05	4,906,200.00	5.040	AA	5.136	111	07/21/2023
313384KW8	56053	Federal Home Loan Discount		03/10/2023	5,000,000.00	4,906,750.75	4,880,416.67	5.125	AA	5.251	146	08/25/2023
313384LX5	56054	Federal Home Loan Discount		03/15/2023	5,000,000.00	4,890,520.75	4,869,705.56	4.990	AA	5.235	171 (09/19/2023
313384JP5	56055	Federal Home Loan Discount		03/15/2023	5,000,000.00	4,926,662.50	4,909,066.67	4.960	AA	5.052	115	07/25/2023
313384LD9	56057	Federal Home Loan Discount		03/20/2023	5,000,000.00	4,902,066.25	4,894,354.17	4.610	AA	4.710	153	09/01/2023
313384JW0	56058	Federal Home Loan Discount		03/20/2023	5,000,000.00	4,920,953.10	4,913,830.56	4.630	AA	4.711	122	08/01/2023
313384HC6	56059	Federal Home Loan Discount		03/21/2023	5,000,000.00	4,949,425.60	4,940,344.44	4.720	AA	4.777	80 (06/20/2023
313384KC2	56062	Federal Home Loan Discount		03/27/2023	5,000,000.00	4,918,311.15	4,912,256.94		AA	4.835	128	08/07/2023
313384JB6	56063	Federal Home Loan Discount		03/27/2023	5,000,000.00	4,934,399.20	4,928,825.00	4.745	AA	4.814	103	07/13/2023
313384KC2	56064	Federal Home Loan Discount		03/28/2023	5,000,000.00	4,918,311.15	4,912,916.67		AA	4.834	128	08/07/2023
313384KD0	56065	Federal Home Loan Discount		03/28/2023	5,000,000.00	4,917,668.20	4,912,256.94		AA	4.835	129	08/08/2023
313384HD4	56072	Federal Home Loan Discount		03/30/2023	3,804,000.00	3,765,032.24	3,761,902.40	4.800	AA	4.854	81 (06/21/2023
313384QD4	56073	Federal Home Loan Discount		02/08/2023	5,000,000.00	4,843,465.55	4,800,587.50	4.770	AA	4.988	249	12/06/2023
313384GG8	56084	Federal Home Loan Discount		03/20/2023	5,000,000.00	4,963,420.90	4,953,000.00		AA	4.745	60 (05/31/2023
313384GG8	56088	Federal Home Loan Discount		02/08/2023	5,000,000.00	4,963,420.90	4,926,655.56	4.715	AA	4.785	60 (05/31/2023

13384KC2 56100	CUSIP	Investmen	nt# Issuer	Average Balance	Purchase Date	Par Value	Market Value	Book Value	Stated Rate	S&P		Days to Maturity	Maturity Date
33384KCZ 56100	Federal Agency	Issues - Disco	ount										
1938 1938	313384LK3	56089	Federal Home Loan	Discount	02/09/2023	5,000,000.00	4,898,214.70	4,860,291.67	4.790	AA	4.957	159	09/07/2023
Money Market	313384KC2	56100	Federal Home Loan	Discount	03/24/2023	5,000,000.00	4,918,311.15	4,912,166.67	4.650	AA	4.733	128	08/07/2023
Money Market	313384KD0	56102	Federal Home Loan	Discount	03/24/2023	5,000,000.00	4,917,668.20	4,911,520.83	4.650	AA	4.734	129	08/08/2023
SyS2411 S2411 Fidelity Inst Government 155,000,0000 155,000,0000 155,000,0000 165,000,0000 160			Subtotal and Average	720,523,600.31	_	732,804,000.00	721,699,074.83	713,013,853.59	_		4.626	120	
Sy552471 S2471 Morgan Stanley I	Money Market												
Sy552471 S2471 Morgan Stanley I	SYS52411	52411	Fidelity Inst Governn	nent		155,000,000.00	155,000,000.00	155,000,000.00	4.760	AAA	4.695	1	
Sys43 43	SYS52471	52471	•					140,000,000.00	4.730	AAA	4.665	1	
SyS43 43			Subtotal and Average	277,096,774.19	_	295,000,000.00	295,000,000.00	295,000,000.00	_		4.681	1	
Subtotal and Average 75,000,000.00 75,000,000.00 73,988,274.68 75,000,000.00 75,00	Local Agency In	vestment Fun	ıds										
Corporate Bonds Separate Se	SYS43	43	Local Agency Investi	ment Fund	_	75,000,000.00	73,988,274.68	75,000,000.00	2.831		2.792	1	
89236TJH9			Subtotal and Average	75,000,000.00		75,000,000.00	73,988,274.68	75,000,000.00			2.792	1	
Negotiable CD's Subtotal and Average 3,998,006.53 4,000,000.00 3,804,129.04 3,998,071.68 Negotiable CD's	Corporate Bond	s											
Negotiable CD's	89236TJH9	55364	Toyota Motor Credit		06/18/2021	4,000,000.00	3,804,129.04	3,998,071.68	0.500	А	0.533	444	06/18/2024
Table Tabl			Subtotal and Average	3,998,006.53		4,000,000.00	3,804,129.04	3,998,071.68			0.533	444	
Subtotal and Average 11,612,903.23 5,000,000.00 4,982,845.00 5,000,000.00 3,710 75	Negotiable CD's												
Federal Agency Issues-Coupon/Bullet 3133EMVP4 55254 FEDERAL FARM CREDIT BANK 04/13/2021 5,000,000.00 4,993,741.75 4,999,890.00 0.125 AA 0.189 12 0.000,000,	78012U6W0	55788	Royal Bank CN		06/22/2022	5,000,000.00	4,982,845.00	5,000,000.00	3.710	A-1	3.710	75	06/15/2023
3133EMVP4 55254 FEDERAL FARM CREDIT BANK 04/13/2021 5,000,000.00 4,993,741.75 4,999,890.00 0.125 AA 0.189 12 0.000 12 0.100 12 0.000 12 0.100 12 0.000 12 0.100 12 0.000 12 0.100 12 0.000 12 0.100 12 0.000 12 0.100 12 0.000 12 0.100 12 0.000 12 0.100 12 0.000 12 0.100 12 0.0000 12 0.000 12 0			Subtotal and Average	11,612,903.23		5,000,000.00	4,982,845.00	5,000,000.00			3.710	75	
3133EMWT5 55279 FEDERAL FARM CREDIT BANK 04/21/2021 5,000,000.00 4,640,854.80 4,999,434.72 0.600 AA 0.597 751 0.000 1.00	Federal Agency	Issues-Coupo	on/Bullet										
3133EMYX4 55305 FEDERAL FARM CREDIT BANK 05/10/2021 3,950,000.00 3,930,352.78 3,949,726.13 0.125 AA 0.187 39 0.0000 0.00000 0.000000 0.000000 0.00000 0.00000 0.00000 0.00000 0.00000 0.00000 0.000000	3133EMVP4	55254	FEDERAL FARM CF	REDIT BANK	04/13/2021	5,000,000.00	4,993,741.75	4,999,890.00	0.125	AA	0.189	12 /	04/13/2023
3133EMYX4 55306 FEDERAL FARM CREDIT BANK 05/10/2021 3,000,000.00 2,985,078.06 2,999,792.00 0.125 AA 0.187 39 0.0000 0.0000 0.000 0.000 0.000 0.000 0.000 0.000 0.000 0.000 0.000 0.000 0.000 0.0	3133EMWT5	55279	FEDERAL FARM CF	REDIT BANK	04/21/2021	5,000,000.00	4,640,854.80	4,999,434.72	0.600	AA	0.597	751	04/21/2025
3133EM5X6 55433 FEDERAL FARM CREDIT BANK 09/23/2021 3,000,000.00 2,833,139.34 2,998,625.67 0.430 AA 0.455 541 0.133EM4X7 55443 FEDERAL FARM CREDIT BANK 09/28/2021 3,000,000.00 2,694,600.21 2,979,913.18 0.800 AA 0.986 1,258 0.133EMAL4 55467 FEDERAL FARM CREDIT BANK 10/13/2021 5,000,000.00 4,880,521.05 4,998,431.36 0.290 AA 0.345 194 0.133EM3EM3EM3EM3EM3EM3EM3EM3EM3EM3EM3EM3EM	3133EMYX4	55305	FEDERAL FARM CF	REDIT BANK	05/10/2021	3,950,000.00	3,930,352.78	3,949,726.13	0.125	AA	0.187	39 (05/10/2023
3133EM4X7 55443 FEDERAL FARM CREDIT BANK 09/28/2021 3,000,000.00 2,694,600.21 2,979,913.18 0.800 AA 0.986 1,258 0 1,25	3133EMYX4	55306	FEDERAL FARM CF	REDIT BANK	05/10/2021	3,000,000.00	2,985,078.06	2,999,792.00	0.125	AA	0.187	39 (05/10/2023
3133ENAL4 55467 FEDERAL FARM CREDIT BANK 10/13/2021 5,000,000.00 4,880,521.05 4,998,431.36 0.290 AA 0.345 194 1 1 1 1 1 1 1 1 1 1 1 1 1 1 1 1 1 1	3133EM5X6	55433	FEDERAL FARM CF	REDIT BANK	09/23/2021	3,000,000.00	2,833,139.34	2,998,625.67	0.430	AA	0.455	541	09/23/2024
3133ENAL4 55473 FEDERAL FARM CREDIT BANK 10/18/2021 3,000,000.00 2,928,312.63 2,998,257.73 0.290 AA 0.395 194 10 1 1 1 1 1 1 1 1 1 1 1 1 1 1 1 1 1 1	3133EM4X7	55443	FEDERAL FARM CF	REDIT BANK	09/28/2021	3,000,000.00	2,694,600.21	2,979,913.18	0.800	AA	0.986	1,258	09/10/2026
3133ENJS9 55477 FEDERAL FARM CREDIT BANK 10/27/2021 3,000,000.00 2,969,109.93 2,998,420.62 0.200 AA 0.418 86 0.3133ENDR8 55503 FEDERAL FARM CREDIT BANK 11/18/2021 3,000,000.00 2,922,802.80 2,997,562.45 0.400 AA 0.528 222 0.3133ENGF1 55514 FEDERAL FARM CREDIT BANK 12/03/2021 3,000,000.00 2,916,547.71 2,998,545.96 0.500 AA 0.565 244 0.3133ENGF1 55530 FEDERAL FARM CREDIT BANK 12/09/2021 5,000,000.00 4,860,912.85 4,992,398.88 0.500 AA 0.720 244 0.3133ENGQ7 55533 FEDERAL FARM CREDIT BANK 12/09/2021 3,000,000.00 2,831,476.86 2,999,400.44 0.920 AA 0.919 618 0.3133ENGQ7 55534 FEDERAL FARM CREDIT BANK 12/09/2021 3,000,000.00 2,831,476.86 2,999,645.33 0.920 AA 0.914 618 0.3133ENGQ7 55534 FEDERAL FARM CREDIT BANK 12/09/2021 3,000,000.00 2,831,476.86 2,999,645.33 0.920 AA 0.914 618 0.3133ENGQ7 55534 FEDERAL FARM CREDIT BANK 12/09/2021 3,000,000.00 2,831,476.86 2,999,645.33 0.920 AA 0.914 618 0.3133ENGQ7 55534 FEDERAL FARM CREDIT BANK 12/09/2021 3,000,000.00 2,831,476.86 2,999,645.33 0.920 AA 0.914 618 0.3133ENGQ7 55534 FEDERAL FARM CREDIT BANK 12/09/2021 3,000,000.00 2,831,476.86 2,999,645.33 0.920 AA 0.914 618 0.3133ENGQ7 55534 FEDERAL FARM CREDIT BANK 12/09/2021 3,000,000.00 2,831,476.86 2,999,645.33 0.920 AA 0.914 618 0.3133ENGQ7 55534 FEDERAL FARM CREDIT BANK 12/09/2021 3,000,000.00 2,831,476.86 2,999,645.33 0.920 AA 0.914 618 0.3133ENGQ7 55534 FEDERAL FARM CREDIT BANK 12/09/2021 3,000,000.00 2,831,476.86 2,999,645.33 0.920 AA 0.914 618 0.3133ENGQ7 55534 5500.000	3133ENAL4	55467	FEDERAL FARM CF	REDIT BANK	10/13/2021	5,000,000.00	4,880,521.05	4,998,431.36	0.290	AA	0.345	194	10/12/2023
3133ENGR1 55503 FEDERAL FARM CREDIT BANK 11/18/2021 3,000,000.00 2,922,802.80 2,997,562.45 0.400 AA 0.528 222 3 3 3 3 3 2 1 3 2 1 3 3 2 1	3133ENAL4	55473	FEDERAL FARM CF	REDIT BANK	10/18/2021	3,000,000.00	2,928,312.63	2,998,257.73	0.290	AA	0.395	194	10/12/2023
3133ENGF1 55514 FEDERAL FARM CREDIT BANK 12/03/2021 3,000,000.00 2,916,547.71 2,998,545.96 0.500 AA 0.565 244 3133ENGF1 55530 FEDERAL FARM CREDIT BANK 12/09/2021 5,000,000.00 4,860,912.85 4,992,398.88 0.500 AA 0.720 244 3133ENGQ7 55533 FEDERAL FARM CREDIT BANK 12/09/2021 3,000,000.00 2,831,476.86 2,999,400.44 0.920 AA 0.919 618 3133ENGQ7 55534 FEDERAL FARM CREDIT BANK 12/09/2021 3,000,000.00 2,831,476.86 2,999,645.33 0.920 AA 0.914 618 3133ENGQ7 55534 FEDERAL FARM CREDIT BANK 12/09/2021 3,000,000.00 2,831,476.86 2,999,645.33 0.920 AA 0.914 618 3133ENGQ7 55534 FEDERAL FARM CREDIT BANK 12/09/2021 3,000,000.00 2,831,476.86 2,999,645.33 0.920 AA 0.914 618 3133ENGQ7 55534 FEDERAL FARM CREDIT BANK 12/09/2021 3,000,000.00 2,831,476.86 2,999,645.33 0.920 AA 0.914 618 3133ENGQ7 55534 FEDERAL FARM CREDIT BANK 12/09/2021 3,000,000.00 2,831,476.86 2,999,645.33 0.920 AA 0.914 618 3133ENGQ7 55534 FEDERAL FARM CREDIT BANK 12/09/2021 3,000,000.00 2,831,476.86 2,999,645.33 0.920 AA 0.914 618 313ENGQ7 55534 FEDERAL FARM CREDIT BANK 12/09/2021 3,000,000.00 2,831,476.86 2,999,645.33 0.920 AA 0.914 618 313ENGQ7 55534 FEDERAL FARM CREDIT BANK 12/09/2021 3,000,000.00 2,831,476.86 2,999,645.33 0.920 AA 0.914 618 313ENGQ7 55534 FEDERAL FARM CREDIT BANK 12/09/2021 3,000,000.00 2,831,476.86 2,999,645.33 0.920 AA 0.914 618 313ENGQ7 55534 FEDERAL FARM CREDIT BANK 12/09/2021 3,000,000.00 2,831,476.86 2,999,645.33 0.920 AA 0.914 618 312ENGQ7 55534 FEDERAL FARM CREDIT BANK 12/09/2021 3,000,000.00 2,831,476.86 2,999,645.33 0.920 AA 0.914 618 312ENGQ7 55534 FEDERAL FARM CREDIT BANK 12/09/2021 3,000,000.00 2,831,476.86 2,999,645.33 0.920 AA 0.914 618 312ENGQ7 55534 FEDERAL FARM CREDIT BANK 12/09/2021 3,000,000.00 2,831,476.86 2,999,645.33 0.920 AA 0.914 618 312ENGQ7 55534 55	3133EM3S9	55477	FEDERAL FARM CF	REDIT BANK	10/27/2021	3,000,000.00	2,969,109.93	2,998,420.62	0.200	AA	0.418	86 (06/26/2023
3133ENGG1 55530 FEDERAL FARM CREDIT BANK 12/09/2021 5,000,000.00 4,860,912.85 4,992,398.88 0.500 AA 0.720 244 3133ENGQ7 55533 FEDERAL FARM CREDIT BANK 12/09/2021 3,000,000.00 2,831,476.86 2,999,400.44 0.920 AA 0.919 618 3133ENGQ7 55534 FEDERAL FARM CREDIT BANK 12/09/2021 3,000,000.00 2,831,476.86 2,999,645.33 0.920 AA 0.914 618 3132ENGQ7 55534 FEDERAL FARM CREDIT BANK 12/09/2021 3,000,000.00 2,831,476.86 2,999,645.33 0.920 AA 0.914 618 3132ENGQ7 55534 FEDERAL FARM CREDIT BANK 12/09/2021 3,000,000.00 2,831,476.86 2,999,645.33 0.920 AA 0.914 618 3132ENGQ7 55534 FEDERAL FARM CREDIT BANK 12/09/2021 3,000,000.00 2,831,476.86 2,999,645.33 0.920 AA 0.914 618 3132ENGQ7 55534 FEDERAL FARM CREDIT BANK 12/09/2021 3,000,000.00 2,831,476.86 2,999,645.33 0.920 AA 0.914 618 3132ENGQ7 55534 FEDERAL FARM CREDIT BANK 12/09/2021 3,000,000.00 2,831,476.86 2,999,645.33 0.920 AA 0.914 618 3132ENGQ7 55534 FEDERAL FARM CREDIT BANK 12/09/2021 3,000,000.00 2,831,476.86 2,999,645.33 0.920 AA 0.914 618 3132ENGQ7 55534 FEDERAL FARM CREDIT BANK 12/09/2021 3,000,000.00 2,831,476.86 2,999,645.33 0.920 AA 0.914 618 3132ENGQ7 55534 FEDERAL FARM CREDIT BANK 12/09/2021 3,000,000.00 2,831,476.86 2,999,645.33 0.920 AA 0.914 618 3132ENGQ7 55534 FEDERAL FARM CREDIT BANK 12/09/2021 3,000,000.00 2,831,476.86 2,999,645.33 0.920 AA 0.914 618 3132ENGQ7 55534 FEDERAL FARM CREDIT BANK 12/09/2021 3,000,000.00 2,831,476.86 2,999,645.33 0.920 AA 0.914 618 3132ENGQ7 55534 5500.00	3133ENDR8	55503	FEDERAL FARM CF	REDIT BANK	11/18/2021	3,000,000.00	2,922,802.80	2,997,562.45	0.400	AA	0.528	222	11/09/2023
3133ENGQ7 55533 FEDERAL FARM CREDIT BANK 12/09/2021 3,000,000.00 2,831,476.86 2,999,400.44 0.920 AA 0.919 618 3 3 3 3 2 1 3 2	3133ENGF1	55514	FEDERAL FARM CF	REDIT BANK	12/03/2021	3,000,000.00	2,916,547.71	2,998,545.96	0.500	AA	0.565	244	12/01/2023
3133ENGQ7 55534 FEDERAL FARM CREDIT BANK 12/09/2021 3,000,000.00 2,831,476.86 2,999,645.33 0.920 AA 0.914 618	3133ENGF1	55530	FEDERAL FARM CF	REDIT BANK	12/09/2021	5,000,000.00	4,860,912.85	4,992,398.88	0.500	AA	0.720	244	12/01/2023
	3133ENGQ7	55533	FEDERAL FARM CF	REDIT BANK	12/09/2021	3,000,000.00	2,831,476.86	2,999,400.44	0.920	AA	0.919	618	12/09/2024
3133ENLF5 55586 FEDERAL FARM CREDIT BANK 01/18/2022 3,000,000.00 2,908,345.02 2,999,222.71 0.900 AA 0.920 292 0	3133ENGQ7	55534	FEDERAL FARM CF	REDIT BANK	12/09/2021	3,000,000.00	2,831,476.86	2,999,645.33	0.920	AA	0.914	618	12/09/2024
	3133ENLF5	55586	FEDERAL FARM CF	REDIT BANK	01/18/2022	3,000,000.00	2,908,345.02	2,999,222.71	0.900	AA	0.920	292 (01/18/2024

Run Date: 05/31/2023 - 09:54

Portfolio POOL AP

CUSIP	Investment #	Issuer	Average Balance	Purchase Date	Par Value	Market Value	Book Value	Stated Rate	S&P	YTM E 360 M	Days to laturity	Maturity Date
Federal Agency	Issues-Coupon/Bu	ullet										
3133ENLF5	55598	FEDERAL FARM CREDIT BAI	VK	01/28/2022	3,000,000.00	2,908,345.02	2,993,533.82	0.900	AA	1.158	292	01/18/2024
3133ENNJ5	55606	FEDERAL FARM CREDIT BAI	VK	02/09/2022	3,000,000.00	2,903,686.38	2,996,612.00	1.180	AA	1.296	314	02/09/2024
3133ENNJ5	55607	FEDERAL FARM CREDIT BAI	VK	02/09/2022	3,000,000.00	2,903,686.38	2,996,612.00	1.180	AA	1.296	314	02/09/2024
3133ENSB7	55656	FEDERAL FARM CREDIT BAI	VK	03/17/2022	5,750,000.00	5,571,957.58	5,743,190.86	1.800	AA	1.875	443	06/17/2024
3133ENAL4	55663	FEDERAL FARM CREDIT BAI	VΚ	03/22/2022	5,000,000.00	4,880,521.05	4,957,110.27	0.290	AA	1.913	194	10/12/2023
3133ENUN8	55693	FEDERAL FARM CREDIT BAI	VΚ	04/20/2022	3,000,000.00	2,932,793.91	2,995,130.84	2.440	AA	2.564	383	04/18/2024
3133ENUN8	55705	FEDERAL FARM CREDIT BAI	VΚ	04/25/2022	3,000,000.00	2,932,793.91	2,990,730.54	2.440	AA	2.707	383	04/18/2024
3133ENVS6	55716	FEDERAL FARM CREDIT BAI	VΚ	05/02/2022	5,000,000.00	4,988,559.10	4,999,892.36	2.030	AA	2.027	31	05/02/2023
3133ENEW6	55721	FEDERAL FARM CREDIT BAI	VΚ	05/04/2022	3,000,000.00	2,982,215.13	2,992,182.33	0.375	AA	2.180	52	05/23/2023
3133ENWP1	55737	FEDERAL FARM CREDIT BAI	٧K	05/16/2022	4,000,000.00	3,911,613.76	3,996,962.50	2.625	AA	2.658	411	05/16/2024
3133EMVP4	55770	FEDERAL FARM CREDIT BAI	٧K	06/09/2022	5,000,000.00	4,993,741.75	4,996,542.11	0.125	AA	2.200	12	04/13/2023
3133EMYX4	55774	FEDERAL FARM CREDIT BAI	٧K	06/13/2022	4,659,000.00	4,635,826.23	4,647,610.65	0.125	AA	2.387	39	05/10/2023
3133ENYX2	55784	FEDERAL FARM CREDIT BAI	VΚ	06/17/2022	3,000,000.00	2,952,228.21	2,991,300.57	3.250	AA	3.452	443	06/17/2024
3133EMVP4	55797	FEDERAL FARM CREDIT BAI	VΚ	06/29/2022	5,000,000.00	4,993,741.75	4,995,510.95	0.125	AA	2.829	12	04/13/2023
3133ENF39	55822	FEDERAL FARM CREDIT BAI	٧K	08/08/2022	5,000,000.00	4,968,789.45	4,996,989.04	3.125	AA	3.255	129	08/08/2023
3133ENN63	55857	FEDERAL FARM CREDIT BAI	٧K	09/20/2022	5,000,000.00	4,980,419.30	4,999,316.28	4.125	AA	4.097	199	10/17/2023
3133ENN63	55858	FEDERAL FARM CREDIT BAI	٧K	09/20/2022	3,000,000.00	2,988,251.58	2,999,360.81	4.125	AA	4.111	199	10/17/2023
3130AMRY0	55348	FEDERAL HOME LOAN BANK	(06/04/2021	5,000,000.00	4,961,282.05	4,999,609.19	0.125	AA	0.169	62	06/02/2023
3130AMRY0	55349	FEDERAL HOME LOAN BANK	(06/04/2021	4,000,000.00	3,969,025.64	3,999,687.35	0.125	AA	0.169	62	06/02/2023
3130ANYM6	55422	FEDERAL HOME LOAN BANK	(09/10/2021	3,000,000.00	2,942,150.52	2,998,679.49	0.125	AA	0.230	149	08/28/2023
3130APR72	55485	FEDERAL HOME LOAN BANK	(11/01/2021	3,000,000.00	2,909,729.88	2,999,443.98	0.500	AA	0.520	251	12/08/2023
3130APU29	55494	FEDERAL HOME LOAN BANK	(11/12/2021	5,000,000.00	4,871,078.75	4,999,300.70	0.500	AA	0.516	222	11/09/2023
3130AQF57	55565	FEDERAL HOME LOAN BANK	(01/04/2022	3,000,000.00	2,909,853.03	2,996,350.42	0.625	AA	0.784	265	12/22/2023
3130AQF40	55568	FEDERAL HOME LOAN BANK	(01/05/2022	3,000,000.00	2,835,409.86	2,998,528.35	1.000	AA	1.015	629	12/20/2024
3130AQF57	55580	FEDERAL HOME LOAN BANK	(01/12/2022	5,000,000.00	4,849,755.05	4,988,963.43	0.625	AA	0.920	265	12/22/2023
3130AQF57	55590	FEDERAL HOME LOAN BANK	(01/19/2022	3,000,000.00	2,909,853.03	2,991,428.81	0.625	AA	1.010	265	12/22/2023
3130ARHG9	55668	FEDERAL HOME LOAN BANK	(03/25/2022	5,000,000.00	4,885,428.55	4,997,310.39	2.125	AA	2.156	333	02/28/2024
3130ARHG9	55669	FEDERAL HOME LOAN BANK	(03/25/2022	4,000,000.00	3,908,342.84	3,997,848.31	2.125	AA	2.156	333	02/28/2024
3130ARHG9	55670	FEDERAL HOME LOAN BANK	(03/29/2022	5,000,000.00	4,885,428.55	4,992,282.99	2.125	AA	2.268	333	02/28/2024
3130ASDS5	55772	FEDERAL HOME LOAN BANK	(06/10/2022	3,000,000.00	2,935,928.13	2,995,784.39	2.750	AA	2.828	454	06/28/2024
3130ASDS5	55773	FEDERAL HOME LOAN BANK	(06/10/2022	4,000,000.00	3,914,570.84	3,994,379.19	2.750	AA	2.828	454	06/28/2024
3130ASDS5	55776	FEDERAL HOME LOAN BANK	(06/13/2022	3,000,000.00	2,935,928.13	2,981,417.57	2.750	AA	3.225	454	06/28/2024
3130ASDS5	55777	FEDERAL HOME LOAN BANK	(06/13/2022	3,000,000.00	2,935,928.13	2,991,096.49	2.750	AA	2.957	454	06/28/2024
3130ASHK8	55826	FEDERAL HOME LOAN BANK	(08/18/2022	5,000,000.00	4,915,029.25	4,982,541.39	3.125	AA	3.379	440	06/14/2024
3130AT5B9	55843	FEDERAL HOME LOAN BANK	(09/06/2022	5,000,000.00	4,968,219.10	4,994,708.38	3.375	AA	3.586	153	09/01/2023
3130ATCR6	55845	FEDERAL HOME LOAN BANK	(09/13/2022	5,000,000.00	4,973,737.35	4,998,002.00	3.625	AA	3.665	165	09/13/2023
3130ATDJ3	55852	FEDERAL HOME LOAN BANK	(09/15/2022	4,750,000.00	4,730,739.56	4,746,652.08	3.875	AA	3.979	167	09/15/2023
3130ATDK0	55859	FEDERAL HOME LOAN BANK	(09/21/2022	5,000,000.00	4,970,857.45	4,988,271.74	3.875	AA	4.175	251	12/08/2023

CUSIP	Investment	# Issuer	Average Balance	Purchase Date	Par Value	Market Value	Book Value	Stated Rate	S&P	YTM E 360 M	Days to	Maturity Date
Federal Agency	y Issues-Coupon	/Bullet										
3130ATGM3	55862	FEDERAL HOME LO	DAN BANK	09/26/2022	5,000,000.00	4,988,292.80	5,000,000.00	4.300	AA	4.241	178	09/26/2023
3130A0XE5	55863	FEDERAL HOME LO	DAN BANK	09/28/2022	5,000,000.00	4,931,967.85	4,943,746.92	3.250	AA	4.442	342	03/08/2024
3130AU4Z4	55930	FEDERAL HOME LO	DAN BANK	12/07/2022	10,000,000.00	9,999,701.80	10,000,000.00	4.800	AA	4.740	93	07/03/2023
3130AU5E0	55931	FEDERAL HOME LO	DAN BANK	12/07/2022	5,000,000.00	5,003,798.05	4,998,940.83	4.875	AA	4.840	250	12/07/2023
3130ATUQ8	55932	FEDERAL HOME LO	DAN BANK	12/08/2022	5,000,000.00	4,993,944.45	4,998,315.00	4.750	AA	4.723	342	03/08/2024
3130ATUQ8	55934	FEDERAL HOME LO	DAN BANK	12/12/2022	5,000,000.00	4,993,944.45	4,998,299.89	4.750	AA	4.723	342	03/08/2024
3130ATUQ8	55937	FEDERAL HOME LO	DAN BANK	12/13/2022	5,000,000.00	4,993,944.45	4,993,865.84	4.750	AA	4.821	342	03/08/2024
3130AUC36	55954	FEDERAL HOME LO	DAN BANK	12/19/2022	5,000,000.00	5,000,283.45	5,000,000.00	4.810	AA	4.753	172	09/20/2023
3130ATUQ8	55973	FEDERAL HOME LO	DAN BANK	12/28/2022	5,000,000.00	4,993,944.45	4,993,081.55	4.750	AA	4.837	342	03/08/2024
3130ARHG9	56070	FEDERAL HOME LO	DAN BANK	03/29/2023	4,415,000.00	4,313,833.41	4,316,133.43	2.125	AA	4.609	333	02/28/2024
3130ARHG9	56071	FEDERAL HOME LO	DAN BANK	03/29/2023	585,000.00	571,595.14	571,899.90	2.125	AA	4.609	333	02/28/2024
3137EAFA2	55083	FEDERAL HOME LO	DAN MTG CORP	12/04/2020	3,000,000.00	2,909,028.42	2,999,331.75	0.250	AA	0.279	247	12/04/2023
3137EAEQ8	55767	FEDERAL HOME LO	DAN MTG CORP	06/07/2022	5,000,000.00	4,988,938.00	4,995,293.51	0.375	AA	2.155	19	04/20/2023
3137EAES4	55779	FEDERAL HOME LO	DAN MTG CORP	06/15/2022	5,000,000.00	4,949,692.25	4,966,954.90	0.250	AA	3.073	86	06/26/2023
3137EAEQ8	55801	FEDERAL HOME LO	DAN MTG CORP	07/06/2022	6,536,000.00	6,521,539.75	6,527,648.19	0.375	AA	2.801	19	04/20/2023
3137EAES4	55807	FEDERAL HOME LO	DAN MTG CORP	07/08/2022	5,000,000.00	4,949,692.25	4,968,564.66	0.250	AA	2.930	86	06/26/2023
3137EAEN5	55816	FEDERAL HOME LO	DAN MTG CORP	08/02/2022	5,000,000.00	4,977,742.15	4,997,323.85	2.750	AA	2.959	79	06/19/2023
3137EAEQ8	55818	FEDERAL HOME LO	DAN MTG CORP	08/04/2022	5,000,000.00	4,988,938.00	4,993,053.13	0.375	AA	3.014	19	04/20/2023
3137EAEV7	55948	FEDERAL HOME LO	DAN MTG CORP	12/16/2022	4,892,000.00	4,805,074.39	4,806,289.08	0.250	AA	4.720	145	08/24/2023
3135G04Z3	55475	FEDERAL NATIONA	L MORTGAGE	10/20/2021	3,000,000.00	2,770,733.19	2,976,086.55	0.500	AA	0.855	808	06/17/2025
3135G06G3	55527	FEDERAL NATIONA	L MORTGAGE	12/08/2021	3,000,000.00	2,742,863.91	2,945,653.54	0.500	AA	1.199	951	11/07/2025
	s	ubtotal and Average	307,854,759.12		308,537,000.00	303,064,211.44	307,820,624.27			2.452	257	
Commercial Pa	per - Discount											
62479MU35	56060	MUFG BANK LTD/N	Υ	03/23/2023	5,000,000.00	4,933,455.00	4,928,741.67	_	AA	5.103	93	07/03/2023
	s	ubtotal and Average	7,501,564.60		5,000,000.00	4,933,455.00	4,928,741.67			5.103	93	
		Total and Average	1,974,575,961.60		2,002,164,333.33	1,960,225,032.20	1,981,336,848.29			3.509	255	

Run Date: 05/31/2023 - 09:54

Page 12

City Pool Portfolio Portfolio Management Portfolio Details - Cash March 31, 2023

CUSIP	Investment #	Issuer	Average Balance	Purchase Date	Par Value	Market Value	Book Value	Stated Rate	S&P	YTM Days	
	Average Balance		0.00 Accrued Interest at Purchase		ase	9,664.59	9,664.59		-		0
				Subtotal		9,664.59	9,664.59				
	Total Cash and	Investments	1,974,575,961.60	2,002,	,164,333.33	1,960,234,696.79	1,981,346,512.88			3.509	255

Portfolio POOL AP PM (PRF_PM2) 7.3.11





City Pool Portfolio Aging Report By Maturity Date As of April 1, 2023

				Maturity Par Value	Percent of Portfolio	Current Book Value	Current Market Value
Aging Interval: 0 days	(04/01/2023 - 04/01/2023)	3 Maturities	0 Payments	370,000,000.00	18.48%	370,000,000.00	368,988,274.68
Aging Interval: 1 - 30 days	(04/02/2023 - 05/01/2023)	30 Maturities	0 Payments	155,536,000.00	7.77%	153,558,627.47	155,169,152.06
Aging Interval: 31 - 90 days	(05/02/2023 - 06/30/2023)	59 Maturities	0 Payments	275,413,000.00	13.76%	271,428,518.32	273,227,715.71
Aging Interval: 91 - 180 days	(07/01/2023 - 09/28/2023)	73 Maturities	0 Payments	382,642,000.00	19.11%	374,064,923.25	377,182,542.85
Aging Interval: 181 - 360 days	(09/29/2023 - 03/26/2024)	99 Maturities	0 Payments	429,815,000.00	21.47%	423,734,706.21	421,735,736.62
Aging Interval: 361 - 1080 days	(03/27/2024 - 03/16/2026)	89 Maturities	0 Payments	291,283,333.33	14.55%	291,104,628.17	275,049,311.62
Aging Interval: 1081 days and after	(03/17/2026 -)	31 Maturities	0 Payments	97,475,000.00	4.87%	97,445,444.87	88,872,298.66
		Total for 384 Investments	0 Payments		100.00	1,981,336,848.29	1,960,225,032.20





City Pool Portfolio Portfolio Management Portfolio Summary February 28, 2023

Investments	Par Value	Market Value	Book Value	% of Portfolio	Term	Days to Maturity	YTM 360 Equiv.	YTM 365 Equiv.
Federal Agency Issues - Coupon	556,823,333.33	526,994,318.67	556,620,834.35	28.67	1,069	624	2.057	2.086
Federal Agency Issues - Discount	724,000,000.00	711,604,467.79	705,026,394.23	36.32	227	127	4.387	4.447
Money Market	265,000,000.00	265,000,000.00	265,000,000.00	13.65	1	1	4.406	4.467
Local Agency Investment Funds	75,000,000.00	73,604,194.35	75,000,000.00	3.86	1	1	2.588	2.624
Corporate Bonds	4,000,000.00	3,765,206.76	3,997,937.04	0.21	1,096	475	0.533	0.540
Negotiable CD's	15,000,000.00	14,975,365.00	15,000,000.00	0.77	240	49	3.793	3.846
Federal Agency Issues-Coupon/Bullet	311,537,000.00	304,372,169.07	310,789,296.48	16.01	604	280	2.359	2.392
Commercial Paper - Discount	10,000,000.00	9,974,720.00	9,904,727.77	0.51	74	19	4.704	4.769
Investments	1,961,360,333.33	1,910,290,441.64	1,941,339,189.87	100.00%	490	272	3.316	3.362
Cash and Accrued Interest Accrued Interest at Purchase		400 740 00	100 740 00					
		120,740.98	120,740.98					
Subtotal		120,740.98	120,740.98					
Total Cash and Investments	1,961,360,333.33	1,910,411,182.62	1,941,459,930.85		490	272	3.316	3.362
Total Earnings	February 28 Month Ending	Fiscal Year To [Date					
Current Year	5,136,658.01	27,261,1	12.67					
Average Daily Balance	1,960,259,117.86	1,825,164,6	15.19					

2.24%

3.42%

Treasury Bureau, Finance Department

Effective Rate of Return

Portfolio POOL

PM (PRF_PM1) 7.3.11 Report Ver. 7.3.11

Page 1

City Pool Portfolio Portfolio Management Portfolio Details - Investments February 28, 2023

CUSIP	Investment #	lanuar	verage Purchase	Par Value	Market Value	Book Value	Stated Rate	S&P		Days to Maturity	Maturity
	Issues - Coupon		diance Date			20011 141140	Kale	Jul	300 11	naturity	Date
3133ELK37	. 54880	FEDERAL FARM CREDIT BANK	06/16/2020	3,000,000.00	2,733,553.32	3,000,000.00	0.780	AA	0.769	838	06/16/2025
3133EMKG6	55112	FEDERAL FARM CREDIT BANK		5,000,000.00	4,929,387.35	4,999,884.19	0.200	AA	0.205		06/15/2023
3133EMTD4	55215	FEDERAL FARM CREDIT BANK		3,000,000.00	2,851,821.15	2,998,961.11	0.370	AA	0.398		03/15/2024
3133EMTQ5	55218	FEDERAL FARM CREDIT BANK		3,000,000.00	2,747,322.63	3,000,000.00	0.700	AA	0.690		03/17/2025
3133EMTQ5	55220	FEDERAL FARM CREDIT BANK		3,000,000.00	2,747,322.63	3,000,000.00	0.700	AA	0.690		03/17/2025
3133EMUK6	55231	FEDERAL FARM CREDIT BANK	03/25/2021	3,000,000.00	2,680,477.80	3,000,000.00	1.050	AA	1.036	1,120	03/25/2026
3133EMUK6	55233	FEDERAL FARM CREDIT BANK	03/25/2021	3,000,000.00	2,680,477.80	3,000,000.00	1.050	AA	1.036	1,120	03/25/2026
3133EMUK6	55234	FEDERAL FARM CREDIT BANK	03/25/2021	3,000,000.00	2,680,477.80	3,000,000.00	1.050	AA	1.036	1,120	03/25/2026
3133EMUK6	55235	FEDERAL FARM CREDIT BANK	03/25/2021	3,000,000.00	2,680,477.80	3,000,000.00	1.050	AA	1.036	1,120	03/25/2026
3133EMWH1	55280	FEDERAL FARM CREDIT BANK	04/21/2021	3,000,000.00	2,744,242.68	3,000,000.00	0.710	AA	0.700	782	04/21/2025
3133EMYW6	55316	FEDERAL FARM CREDIT BANK	05/13/2021	3,000,000.00	2,897,348.82	3,000,000.00	0.230	AA	0.227	257	11/13/2023
3133EMZP0	55322	FEDERAL FARM CREDIT BANK	05/18/2021	3,000,000.00	2,968,975.80	2,999,727.29	0.140	AA	0.180	78	05/18/2023
3133EMZP0	55323	FEDERAL FARM CREDIT BANK	05/18/2021	3,000,000.00	2,968,975.80	2,999,727.29	0.140	AA	0.180	78	05/18/2023
3133EMZP0	55324	FEDERAL FARM CREDIT BANK	05/18/2021	3,000,000.00	2,968,975.80	2,999,743.33	0.140	AA	0.178	78	05/18/2023
3133EMZW5	55327	FEDERAL FARM CREDIT BANK	05/19/2021	3,000,000.00	2,732,876.10	3,000,000.00	0.730	AA	0.720	810	05/19/2025
3133EM4S8	55426	FEDERAL FARM CREDIT BANK	09/15/2021	5,000,000.00	4,369,159.15	4,996,466.82	0.870	AA	0.878	1,287	09/08/2026
3133EM6E7	55444	FEDERAL FARM CREDIT BANK	09/28/2021	3,000,000.00	2,623,675.83	3,000,000.00	0.940	AA	0.927	1,307	09/28/2026
3133ENEM8	55511	FEDERAL FARM CREDIT BANK	11/29/2021	3,000,000.00	2,677,128.21	3,000,000.00	1.430	AA	1.410	1,363	11/23/2026
3133ENFN5	55532	FEDERAL FARM CREDIT BANK	12/09/2021	3,000,000.00	2,686,958.31	3,000,000.00	1.540	AA	1.519	1,370	11/30/2026
3133ENQX1	55643	FEDERAL FARM CREDIT BANK	03/08/2022	3,000,000.00	2,892,142.02	3,000,000.00	1.670	AA	1.647	373	03/08/2024
3133ENWL0	55738	FEDERAL FARM CREDIT BANK	05/16/2022	3,000,000.00	2,917,305.48	3,000,000.00	2.920	AA	2.880	442	05/16/2024
3133EN3R9	55928	FEDERAL FARM CREDIT BANK	12/07/2022	5,000,000.00	4,982,214.25	5,000,000.00	5.000	AA	4.932	281	12/07/2023
3133EN3R9	55929	FEDERAL FARM CREDIT BANK	12/07/2022	5,000,000.00	4,982,214.25	5,000,000.00	5.000	AA	4.932	281	12/07/2023
3133ENY87	55901	FEDERAL FARM CREDIT BANK	11/09/2022	5,000,000.00	4,985,951.00	5,000,000.00	5.050	AA	4.981	253	11/09/2023
3133ENY87	55902	FEDERAL FARM CREDIT BANK	11/09/2022	5,000,000.00	4,985,951.00	5,000,000.00	5.050	AA	4.981	253	11/09/2023
3133EN2G4	55908	FEDERAL FARM CREDIT BANK	11/16/2022	5,000,000.00	4,960,407.30	5,000,000.00	5.600	AA	5.523	1,356	11/16/2026
3133ENZ94	55911	FEDERAL FARM CREDIT BANK	11/18/2022	5,000,000.00	4,952,983.95	4,995,458.19	4.500	AA	4.494	628	11/18/2024
3133EN6X3	56009	FEDERAL FARM CREDIT BANK	01/24/2023	5,000,000.00	4,974,952.30	5,000,000.00	4.880	AA	4.813	329	01/24/2024
3130AJPT0	54881	FEDERAL HOME LOAN BANK	06/16/2020	1,333,333.33	1,211,630.66	1,333,333.33	0.760	AA	0.750	838	06/16/2025
3130AKMD5	55159	FEDERAL HOME LOAN BANK	01/27/2021	3,000,000.00	2,654,768.19	3,000,000.00	0.500	AA	0.493	1,062	01/26/2026
3130AKU61	55160	FEDERAL HOME LOAN BANK	01/27/2021	3,000,000.00	2,668,017.99	3,000,000.00	0.750	AA	0.602	1,063	01/27/2026
3130AKN69	55163	FEDERAL HOME LOAN BANK	01/28/2021	3,000,000.00	2,656,177.68	3,000,000.00	0.500	AA	0.493	1,064	01/28/2026
3130AKU53	55164	FEDERAL HOME LOAN BANK	01/28/2021	3,000,000.00	2,655,898.92	3,000,000.00	0.520	AA	0.513	1,064	01/28/2026
3130AKPQ3	55165	FEDERAL HOME LOAN BANK	01/28/2021	3,000,000.00	2,660,719.68	3,000,000.00	0.580	AA	0.572	1,064	01/28/2026
3130AKTT3	55166	FEDERAL HOME LOAN BANK	01/29/2021	3,000,000.00	2,674,066.05	3,000,000.00	0.500	AA	0.434	1,065	01/29/2026

Portfolio POOL AP

PM (PRF_PM2) 7.3.11

Run Date: 05/23/2023 - 07:51

City Pool Portfolio Portfolio Management Portfolio Details - Investments February 28, 2023

CUSIP	Investment #	Issuer	Average Balance	Purchase Date	Par Value	Market Value	Book Value	Stated Rate	S&P	YTM Da	•	Maturity Date
Federal Agency	Issues - Coupon		Daiaiico									
3130AKVY9	55167	FEDERAL HOME LOAN BANK		01/29/2021	3,000,000.00	2,655,661.44	3,000,000.00	0.520	AA	0.513	1,065 (01/29/2026
3130AKXQ4	55183	FEDERAL HOME LOAN BANK		02/12/2021	3,000,000.00	2,653,269.78	3,000,000.00	0.600	AA	0.592	1,079 (02/12/2026
3130AL3S1	55187	FEDERAL HOME LOAN BANK		02/17/2021	3,000,000.00	2,661,505.17	2,999,822.33	0.625	AA	0.618	1,084 (02/17/2026
3130AKVV5	55190	FEDERAL HOME LOAN BANK		02/18/2021	3,000,000.00	2,643,537.99	3,000,000.00	0.500	AA	0.493	1,085 (02/18/2026
3130AL7G3	55193	FEDERAL HOME LOAN BANK		02/23/2021	3,000,000.00	2,650,524.87	3,000,000.00	0.600	AA	0.592	1,090 (02/23/2026
3130ALCV4	55195	FEDERAL HOME LOAN BANK		02/24/2021	3,000,000.00	2,662,598.73	3,000,000.00	0.750	AA	0.740	1,091 (02/24/2026
3130ALCV4	55196	FEDERAL HOME LOAN BANK		02/24/2021	3,000,000.00	2,662,598.73	3,000,000.00	0.750	AA	0.740	1,091 (02/24/2026
3130AL5X8	55197	FEDERAL HOME LOAN BANK		02/24/2021	3,000,000.00	2,654,394.63	3,000,000.00	0.650	AA	0.641	1,091 (02/24/2026
3130AL5X8	55198	FEDERAL HOME LOAN BANK		02/24/2021	3,000,000.00	2,654,394.63	3,000,000.00	0.650	AA	0.641	1,091 (02/24/2026
3130AL6J8	55199	FEDERAL HOME LOAN BANK		02/24/2021	3,000,000.00	2,643,343.02	3,000,000.00	0.625	AA	0.616	1,091 (02/24/2026
3130ALBM5	55200	FEDERAL HOME LOAN BANK		02/24/2021	3,000,000.00	2,652,341.82	3,000,000.00	0.625	AA	0.616	1,091 (02/24/2026
3130AKXX9	55201	FEDERAL HOME LOAN BANK		02/25/2021	3,000,000.00	2,666,489.40	3,000,000.00	0.500	AA	0.493	1,092 (02/25/2026
3130AKZ25	55207	FEDERAL HOME LOAN BANK		02/26/2021	3,000,000.00	2,644,914.27	3,000,000.00	0.650	AA	0.641	1,093 (02/26/2026
3130ALHY3	55209	FEDERAL HOME LOAN BANK		03/09/2021	3,000,000.00	2,704,934.67	3,000,000.00	1.000	AA	0.848	1,104	03/09/2026
3130ALRN6	55223	FEDERAL HOME LOAN BANK		03/23/2021	3,000,000.00	2,675,125.53	3,000,000.00	0.920	AA	0.907	1,118 (03/23/2026
3130ALGJ7	55224	FEDERAL HOME LOAN BANK		03/23/2021	2,925,000.00	2,614,788.10	2,925,000.00	1.000	AA	0.986	1,118 (03/23/2026
3130ALTS3	55242	FEDERAL HOME LOAN BANK		03/30/2021	3,000,000.00	2,845,761.57	3,000,000.00	0.350	AA	0.345	393 (03/28/2024
3130ALNZ3	55243	FEDERAL HOME LOAN BANK		03/30/2021	3,000,000.00	2,788,934.43	3,000,000.00	0.550	AA	0.542	579 (09/30/2024
3130ALXV1	55286	FEDERAL HOME LOAN BANK		04/22/2021	3,000,000.00	2,673,704.85	3,000,000.00	1.100	AA	1.085	1,148 (04/22/2026
3130ALYM0	55292	FEDERAL HOME LOAN BANK		04/28/2021	2,500,000.00	2,235,013.10	2,499,210.42	0.550	AA	0.552	1,154 (04/28/2026
3130ALZQ0	55294	FEDERAL HOME LOAN BANK		04/28/2021	3,000,000.00	2,701,646.85	3,000,000.00	1.250	AA	1.011	1,154 (04/28/2026
3130AM2J0	55295	FEDERAL HOME LOAN BANK		04/28/2021	3,000,000.00	2,668,013.31	3,000,000.00	1.050	AA	1.036	1,154 (04/28/2026
3130ALZS6	55296	FEDERAL HOME LOAN BANK	(04/28/2021	3,000,000.00	2,785,178.22	3,000,000.00	0.625	AA	0.616	607	10/28/2024
3130AM2V3	55297	FEDERAL HOME LOAN BANK		04/29/2021	3,000,000.00	2,761,359.30	3,000,000.00	0.700	AA	0.690	790 (04/29/2025
3130AM4L3	55298	FEDERAL HOME LOAN BANK		04/29/2021	3,000,000.00	2,715,427.89	3,000,000.00	1.250	AA	1.085	1,155 (04/29/2026
3130ALZC1	55299	FEDERAL HOME LOAN BANK		04/29/2021	3,000,000.00	2,836,928.34	3,000,000.00	0.400	AA	0.395	425 (04/29/2024
3130AMK92	55339	FEDERAL HOME LOAN BANK		05/26/2021	3,000,000.00	2,771,942.40	3,000,000.00	0.550	AA	0.542	636	11/26/2024
3130AMG63	55340	FEDERAL HOME LOAN BANK		05/26/2021	3,000,000.00	2,680,816.92	3,000,000.00	0.500	AA	0.493	1,182 (05/26/2026
3130AMNM0	55343	FEDERAL HOME LOAN BANK		05/27/2021	3,000,000.00	2,684,738.43	3,000,000.00	1.050	AA	0.927	1,183 (05/27/2026
3130AMYQ9	55375	FEDERAL HOME LOAN BANK		06/30/2021	3,000,000.00	2,684,751.09	3,000,000.00	1.050	AA	0.952	1,217 (06/30/2026
3130AMXH0	55376	FEDERAL HOME LOAN BANK		06/30/2021	3,000,000.00	2,764,487.04	2,999,215.48	0.600	AA	0.606	670	12/30/2024
3130AMTQ5	55379	FEDERAL HOME LOAN BANK		06/30/2021	3,000,000.00	2,759,296.83	3,000,000.00	0.500	AA	0.493	670	12/30/2024
3130ANAJ9	55386	FEDERAL HOME LOAN BANK		07/27/2021	3,000,000.00	2,642,023.47	3,000,000.00	1.000	AA	0.986	1,244 (07/27/2026
3130ANEJ5	55388	FEDERAL HOME LOAN BANK	(07/28/2021	3,200,000.00	2,933,167.68	3,200,000.00	0.520	AA	0.513	699 (01/28/2025
3130ANM49	55409	FEDERAL HOME LOAN BANK	(08/24/2021	3,000,000.00	2,826,862.71	3,000,000.00	0.400	AA	0.395	450 (05/24/2024

Portfolio POOL AP

City Pool Portfolio Portfolio Management Portfolio Details - Investments February 28, 2023

CUSIP	Investment #	Issuer	Average Balance	Purchase Date	Par Value	Market Value	Book Value	Stated Rate	S&P		Days to Maturity	Maturity Date
Federal Agency	/ Issues - Coupon		Balarice	Dute				Nate	Jul	300 11	iatarity	Date
3130ANND8	55410	FEDERAL HOME LOAN BANK		08/26/2021	3,000,000.00	2,639,021.43	3,000,000.00	1.050	AA	1.036	1,274	08/26/2026
3130ANJE1	55411	FEDERAL HOME LOAN BANK		08/26/2021	3,650,000.00	3,233,103.46	3,646,818.92	0.650	AA	0.666	1,274	08/26/2026
3130AP4F9	55439	FEDERAL HOME LOAN BANK		09/27/2021	3,000,000.00	2,737,081.41	3,000,000.00	0.570	AA	0.562	757	03/27/2025
3130AP3M5	55442	FEDERAL HOME LOAN BANK		09/28/2021	3,000,000.00	2,733,603.84	3,000,000.00	0.550	AA	0.542	758	03/28/2025
3130APCH6	55445	FEDERAL HOME LOAN BANK		09/29/2021	3,000,000.00	2,641,336.14	3,000,000.00	1.125	AA	1.110	1,308	09/29/2026
3130APCH6	55446	FEDERAL HOME LOAN BANK		09/29/2021	3,000,000.00	2,641,336.14	3,000,000.00	1.125	AA	1.110	1,308	09/29/2026
3130APDL6	55447	FEDERAL HOME LOAN BANK		09/30/2021	3,000,000.00	2,725,329.87	3,000,000.00	0.800	AA	0.789	852	06/30/2025
3130AP2Y0	55448	FEDERAL HOME LOAN BANK		09/30/2021	3,000,000.00	2,759,321.07	3,000,000.00	0.500	AA	0.493	670	12/30/2024
3130ANYR5	55449	FEDERAL HOME LOAN BANK		09/30/2021	3,000,000.00	2,624,188.14	3,000,000.00	0.950	AA	0.937	1,309	09/30/2026
3130ANYN4	55450	FEDERAL HOME LOAN BANK		09/30/2021	3,000,000.00	2,629,033.17	3,000,000.00	1.000	AA	0.986	1,309	09/30/2026
3130AP6V2	55451	FEDERAL HOME LOAN BANK		09/30/2021	3,000,000.00	2,633,871.12	3,000,000.00	1.050	AA	1.036	1,309	09/30/2026
3130APDV4	55463	FEDERAL HOME LOAN BANK		10/07/2021	3,000,000.00	2,791,010.49	3,000,000.00	0.650	AA	0.641	586	10/07/2024
3130APHJ7	55478	FEDERAL HOME LOAN BANK		10/28/2021	3,000,000.00	2,692,666.23	2,997,805.00	1.625	AA	1.372	1,337	10/28/2026
3130APDQ5	55479	FEDERAL HOME LOAN BANK		10/28/2021	3,000,000.00	2,648,139.21	3,000,000.00	1.250	AA	1.233	1,337	10/28/2026
3130APDQ5	55480	FEDERAL HOME LOAN BANK		10/28/2021	3,400,000.00	3,001,224.44	3,400,000.00	1.250	AA	1.233	1,337	10/28/2026
3130APJM8	55481	FEDERAL HOME LOAN BANK		10/28/2021	3,000,000.00	2,743,838.40	3,000,000.00	0.820	AA	0.809	789	04/28/2025
3130APKX2	55482	FEDERAL HOME LOAN BANK		10/28/2021	3,000,000.00	2,791,421.64	3,000,000.00	0.790	AA	0.779	607	10/28/2024
3130APRU1	55495	FEDERAL HOME LOAN BANK		11/16/2021	3,000,000.00	2,822,214.87	3,000,000.00	1.000	AA	0.986	534	08/16/2024
3130APLJ2	55500	FEDERAL HOME LOAN BANK		11/17/2021	3,000,000.00	2,899,194.30	3,000,000.00	0.500	AA	0.493	261	11/17/2023
3130APWH4	55509	FEDERAL HOME LOAN BANK		11/24/2021	3,000,000.00	2,902,727.46	3,000,000.00	0.750	AA	0.740	266	11/22/2023
3130APXH3	55510	FEDERAL HOME LOAN BANK		11/29/2021	3,000,000.00	2,902,109.19	3,000,000.00	0.800	AA	0.789	271	11/27/2023
3130AQ3B7	55512	FEDERAL HOME LOAN BANK		11/30/2021	3,000,000.00	2,799,063.99	3,000,000.00	1.000	AA	0.986	635	11/25/2024
3130AQ3C5	55513	FEDERAL HOME LOAN BANK		11/30/2021	3,000,000.00	2,818,809.51	3,000,000.00	1.000	AA	0.986	546	08/28/2024
3130AQAH6	55557	FEDERAL HOME LOAN BANK		12/28/2021	3,000,000.00	2,837,182.11	3,000,000.00	1.000	AA	0.986	485	06/28/2024
3130AQ7C1	55564	FEDERAL HOME LOAN BANK		12/30/2021	5,000,000.00	4,923,957.95	5,000,000.00	0.500	AA	0.494	121	06/30/2023
3130AQTZ6	55620	FEDERAL HOME LOAN BANK		02/22/2022	2,000,000.00	1,940,013.58	2,000,000.00	1.600	AA	1.523	358	02/22/2024
3130AQTZ6	55621	FEDERAL HOME LOAN BANK		02/22/2022	3,000,000.00	2,910,020.37	3,000,000.00	1.600	AA	1.258	358	02/22/2024
3130AQY49	55627	FEDERAL HOME LOAN BANK		02/28/2022	3,000,000.00	2,824,985.10	3,000,000.00	2.000	AA	1.973	729	02/27/2025
3130AQWQ2	55628	FEDERAL HOME LOAN BANK		02/28/2022	3,000,000.00	2,862,768.06	3,000,000.00	1.450	AA	1.430	454	05/28/2024
3130AQT52	55629	FEDERAL HOME LOAN BANK		02/28/2022	3,025,000.00	2,906,115.53	3,025,000.00	1.250	AA	1.233	364	02/28/2024
3130AQT52	55630	FEDERAL HOME LOAN BANK		02/28/2022	3,000,000.00	2,882,098.05	3,000,000.00	1.250	AA	1.233	364	02/28/2024
3130ARBN0	55660	FEDERAL HOME LOAN BANK		03/21/2022	5,000,000.00	4,990,033.45	5,000,000.00	1.300	AA	1.282	20	03/21/2023
3130ARPP0	55685	FEDERAL HOME LOAN BANK		04/14/2022	5,000,000.00	4,984,671.50	5,000,000.00	2.450	AA	1.886	44	04/14/2023
3130ARNY3	55707	FEDERAL HOME LOAN BANK		04/27/2022	5,000,000.00	4,929,567.35	5,000,000.00	3.000	AA	2.466	240	10/27/2023
3130ARNY3	55708	FEDERAL HOME LOAN BANK		04/27/2022	3,000,000.00	2,957,740.41	3,000,000.00	3.000	AA	2.460	240	10/27/2023

Portfolio POOL AP

City Pool Portfolio Portfolio Management Portfolio Details - Investments February 28, 2023

CUSIP	Investment #	locuer	verage Pu alance	rchase Date	Par Value	Market Value	Book Value	Stated Rate	S&P	YTM 1	Days to laturity	Maturity Date
Federal Agency	/ Issues - Coupon		ararroo					Ruto				<u> </u>
3130ARP96	55710	FEDERAL HOME LOAN BANK	04	/28/2022	3,000,000.00	2,873,290.38	3,000,000.00	3.000	AA	2.959	789	04/28/2025
3130ARRU7	55711	FEDERAL HOME LOAN BANK	04	/28/2022	5,000,000.00	4,984,340.95	5,000,000.00	3.000	AA	2.096	58	04/28/2023
3130ARPX3	55714	FEDERAL HOME LOAN BANK	04	/29/2022	3,500,000.00	3,397,288.76	3,500,000.00	2.625	AA	2.578	422	04/26/2024
3130ARWD9	55736	FEDERAL HOME LOAN BANK	05	/16/2022	2,965,000.00	2,890,477.84	2,965,000.00	2.650	AA	2.615	352	02/16/2024
3130ARYU9	55748	FEDERAL HOME LOAN BANK	05.	/23/2022	5,000,000.00	4,890,597.70	5,000,000.00	3.000	AA	2.960	359	02/23/2024
3130ARWG2	55751	FEDERAL HOME LOAN BANK	05.	/25/2022	3,000,000.00	2,980,008.45	3,000,000.00	2.125	AA	2.096	85	05/25/2023
3130AS6R5	55752	FEDERAL HOME LOAN BANK	05.	/26/2022	5,000,000.00	4,967,198.10	5,000,000.00	2.800	AA	2.411	107	06/16/2023
3130ASBS7	55756	FEDERAL HOME LOAN BANK	06	/02/2022	5,000,000.00	4,952,697.30	5,000,000.00	2.250	AA	2.220	121	06/30/2023
3130ASC64	55762	FEDERAL HOME LOAN BANK	06	/06/2022	5,000,000.00	4,951,372.45	5,000,000.00	2.300	AA	2.269	124	07/03/2023
3130AS5F2	55768	FEDERAL HOME LOAN BANK	06	/08/2022	5,000,000.00	4,923,819.25	5,000,000.00	3.125	AA	2.729	282	12/08/2023
3130AS4V8	55771	FEDERAL HOME LOAN BANK	06	/09/2022	5,000,000.00	4,996,828.95	5,000,000.00	2.000	AA	1.974	8	03/09/2023
3130ASCC1	55790	FEDERAL HOME LOAN BANK	06	/23/2022	5,000,000.00	4,968,405.30	5,000,000.00	3.000	AA	2.466	114	06/23/2023
3130ASKB4	55799	FEDERAL HOME LOAN BANK	06	/29/2022	3,000,000.00	2,953,968.90	3,000,000.00	3.350	AA	3.304	303	12/29/2023
3130ASU72	55832	FEDERAL HOME LOAN BANK	08.	/24/2022	5,000,000.00	4,947,891.55	4,999,110.97	3.125	AA	3.120	176	08/24/2023
3130ATMQ7	55887	FEDERAL HOME LOAN BANK	10.	/13/2022	5,000,000.00	4,971,816.20	5,000,000.00	4.390	AA	4.330	226	10/13/2023
3130ATMQ7	55888	FEDERAL HOME LOAN BANK	10.	/13/2022	5,000,000.00	4,971,816.20	5,000,000.00	4.390	AA	4.330	226	10/13/2023
3130ATTY3	55895	FEDERAL HOME LOAN BANK	11.	/02/2022	5,000,000.00	4,984,693.10	4,997,679.44	4.750	AA	4.756	246	11/02/2023
3130ATWD5	55905	FEDERAL HOME LOAN BANK	11.	/15/2022	2,000,000.00	1,991,915.50	1,999,111.00	4.625	AA	4.626	259	11/15/2023
3130AUQT4	56005	FEDERAL HOME LOAN BANK	01.	/30/2023	5,000,000.00	4,998,100.00	5,000,000.00	4.881	AA	4.828	184	09/01/2023
3130AUJ62	56007	FEDERAL HOME LOAN BANK	01.	/30/2023	3,500,000.00	3,484,570.67	3,500,000.00	5.000	AA	4.932	331	01/26/2024
3130AUJ62	56008	FEDERAL HOME LOAN BANK	01.	/30/2023	3,325,000.00	3,310,342.14	3,325,000.00	5.000	AA	4.932	331	01/26/2024
3130AUNX8	56023	FEDERAL HOME LOAN BANK	01.	/25/2023	5,000,000.00	4,977,341.95	5,000,000.00	5.000	AA	4.935	357	02/21/2024
3130AUNX8	56024	FEDERAL HOME LOAN BANK	01.	/25/2023	5,000,000.00	4,977,341.95	5,000,000.00	5.000	AA	4.935	357	02/21/2024
3130AUU28	56074	FEDERAL HOME LOAN BANK	02	/08/2023	5,000,000.00	4,988,297.85	4,999,096.65	5.000	AA	4.951	344	02/08/2024
3130AUUB8	56075	FEDERAL HOME LOAN BANK	02	/08/2023	5,000,000.00	4,993,201.05	4,999,771.30	5.000	AAA	4.948	252	11/08/2023
3130AUU28	56076	FEDERAL HOME LOAN BANK	02	/08/2023	5,000,000.00	4,988,297.85	4,999,765.97	5.000	AA	4.937	344	02/08/2024
3130AUV84	56085	FEDERAL HOME LOAN BANK	02	/09/2023	5,000,000.00	4,991,124.25	5,000,000.00	5.000	AA	4.942	229	10/16/2023
3134GVVX3	54848	FEDERAL HOME LOAN MTG CO	RP 05	/28/2020	3,000,000.00	2,731,952.49	3,000,000.00	0.750	AA	0.740	819	05/28/2025
3134GWZG4	55039	FEDERAL HOME LOAN MTG CO	RP 10	/20/2020	3,000,000.00	2,695,193.67	3,000,000.00	0.600	AA	0.592	964	10/20/2025
3134GXEJ9	55073	FEDERAL HOME LOAN MTG CO	RP 11.	/25/2020	3,000,000.00	2,678,925.78	3,000,000.00	0.640	AA	0.631	999	11/24/2025
3134GXFA7	55077	FEDERAL HOME LOAN MTG CO	RP 11.	/30/2020	3,000,000.00	2,679,380.88	3,000,000.00	0.650	AA	0.641	1,001	11/26/2025
3137EAEZ8	55666	FEDERAL HOME LOAN MTG CO	RP 03	/23/2022	5,000,000.00	4,831,310.55	4,938,918.10	0.250	AA	2.056	250	11/06/2023
3137EAEZ8	55675	FEDERAL HOME LOAN MTG CO	RP 04	/06/2022	5,000,000.00	4,831,310.55	4,930,540.35	0.250	AA	2.309	250	11/06/2023
3134GXYF5	55798	FEDERAL HOME LOAN MTG CO	RP 06	/29/2022	5,000,000.00	4,880,417.30	5,000,000.00	3.000	AA	2.960	393	03/28/2024
3137EAER6	55806	FEDERAL HOME LOAN MTG CO	ORP 07	/08/2022	5,000,000.00	4,959,757.80	4,977,664.65	0.375	AA	2.896	65	05/05/2023

Portfolio POOL AP

City Pool Portfolio Portfolio Management Portfolio Details - Investments February 28, 2023

CUSIP	Investment #	Issuer	Average Balance	Purchase Date	Par Value	Market Value	Book Value	Stated Rate	S&P	YTM E 360 M	Days to laturity	Maturity Date
Federal Agency	y Issues - Coupon											
3137EAER6	55817	FEDERAL HOME LOAN	N MTG CORP	08/03/2022	5,000,000.00	4,959,757.80	4,977,247.06	0.375	AA	2.941	65	05/05/2023
3134GXR63	55834	FEDERAL HOME LOAN	N MTG CORP	08/29/2022	5,000,000.00	4,882,114.80	5,000,000.00	4.050	AA	3.995	911	08/28/2025
3134GXS88	55838	FEDERAL HOME LOAN	N MTG CORP	08/30/2022	5,000,000.00	4,881,013.65	5,000,000.00	4.000	AA	3.952	730	02/28/2025
3135G0V34	54049	FEDERAL NATIONAL N	MORTGAGE	02/08/2019	3,000,000.00	2,923,922.01	2,997,925.74	2.500	AA	2.544	341	02/05/2024
3135G04Q3	54838	FEDERAL NATIONAL N	MORTGAGE	05/22/2020	3,000,000.00	2,968,507.05	2,999,322.75	0.250	AA	0.346	82	05/22/2023
3136G4ZR7	54930	FEDERAL NATIONAL N	MORTGAGE	07/21/2020	3,000,000.00	2,713,500.03	3,000,000.00	0.700	AA	0.690	873	07/21/2025
3136G4G23	54944	FEDERAL NATIONAL N	MORTGAGE	07/30/2020	3,000,000.00	2,704,593.90	3,000,000.00		AA	0.592	881	07/29/2025
3136G4L84	54964	FEDERAL NATIONAL N	MORTGAGE	08/18/2020	3,000,000.00	2,697,832.38	3,000,000.00	0.570	AA	0.562	901	08/18/2025
3136G4H63	54968	FEDERAL NATIONAL N	MORTGAGE	08/19/2020	3,000,000.00	2,703,191.70	3,000,000.00	0.550	AA	0.542	902	08/19/2025
3136G42F9	54974	FEDERAL NATIONAL N	MORTGAGE	08/27/2020	3,000,000.00	2,699,409.81	2,998,506.67	0.625	AA	0.637	910	08/27/2025
3136G4W41	54975	FEDERAL NATIONAL N	MORTGAGE	08/27/2020	3,000,000.00	2,701,556.31	3,000,000.00	0.650	AA	0.641	908	08/25/2025
3135GADM0	55963	FEDERAL NATIONAL N	MORTGAGE	12/20/2022	5,000,000.00	4,984,782.25	5,000,000.00	5.000	AA	4.932	294	12/20/2023
3135GAEU1	56028	Fannie Mae Discount		02/13/2023	5,000,000.00	4,992,510.75	5,000,000.00	5.125	AA	5.055	161	08/09/2023
3134GY4B5	55915	FREDDIE MAC		11/28/2022	5,000,000.00	4,960,097.20	5,000,000.00	5.000	AA	4.936	544	08/26/2024
3134GY3X8	55918	FREDDIE MAC		11/30/2022	2,500,000.00	2,484,933.08	2,500,000.00	5.100	AA	5.035	548	08/30/2024
3134GYEB4	56006	FREDDIE MAC		01/30/2023	5,000,000.00	4,957,697.70	5,000,000.00	5.000	AA	4.936	604	10/25/2024
3134GYJ29	56030	FREDDIE MAC		02/14/2023	5,000,000.00	4,979,292.95	5,000,000.00	5.150	AAA	5.079	716	02/14/2025
	Sub	total and Average	563,269,332.53		556,823,333.33	526,994,318.67	556,620,834.35			2.057	624	
Federal Agency	y Issues - Discount											
313312DJ6	55664	Federal Farm Credit Dis	scount	03/22/2022	5,000,000.00	4,987,158.70	4,921,423.61	1.550	AA	1.590	21	03/22/2023
313312DJ6	55665	Federal Farm Credit Dis	scount	03/22/2022	5,000,000.00	4,987,158.70	4,921,423.61	1.550	AA	1.590	21	03/22/2023
313312CW8	55673	Federal Farm Credit Dis	scount	04/06/2022	5,000,000.00	4,994,492.55	4,917,847.22	1.750	AA	1.797	9	03/10/2023
313312CU2	55819	Federal Farm Credit Dis	scount	08/04/2022	5,000,000.00	4,995,715.90	4,911,500.00	2.950	AA	3.058	7	03/08/2023
313312CU2	55820	Federal Farm Credit Dis	scount	08/04/2022	5,000,000.00	4,995,715.90	4,911,500.00	2.950	AA	3.058	7	03/08/2023
313312GB0	55821	Federal Farm Credit Dis	scount	08/05/2022	5,000,000.00	4,943,478.95	4,875,458.33	3.050	AA	3.163	86	05/26/2023
313312GF1	55829	Federal Farm Credit Dis	scount	08/22/2022	5,000,000.00	4,940,865.65	4,876,281.94	3.170	AA	3.289	90	05/30/2023
313312LR9	55846	Federal Farm Credit Dis	scount	09/13/2022	5,000,000.00	4,868,964.95	4,807,361.11	3.800	AA	3.968	196	09/13/2023
313312LR9	55847	Federal Farm Credit Dis	scount	09/13/2022	5,000,000.00	4,868,964.95	4,807,361.11	3.800	AA	3.968	196	09/13/2023
313312HC7	55853	Federal Farm Credit Dis	scount	09/15/2022	5,000,000.00	4,926,314.25	4,849,416.67	3.900	AA	4.045	111	06/20/2023
313312HC7	55854	Federal Farm Credit Dis	scount	09/15/2022	5,000,000.00	4,926,314.25	4,849,416.67	3.900	AA	4.045	111	06/20/2023
313312FA3	55897	Federal Farm Credit Dis	scount	11/02/2022	5,000,000.00	4,959,843.30	4,887,750.00	4.490	AA	4.593	61	05/01/2023
313312KV1	55898	Federal Farm Credit Dis	scount	11/02/2022	5,000,000.00	4,880,419.65	4,810,708.33	4.620	AA	4.823	176	08/24/2023
313312PE4	55907	Federal Farm Credit Dis	scount	11/15/2022	5,000,000.00	4,826,354.30	4,770,100.00	4.560	AA	4.789	257	11/13/2023
313312ME7	55917	Federal Farm Credit Dis	scount	11/29/2022	5,000,000.00	4,860,308.05	4,803,513.89	4.700	AA	4.912	209	09/26/2023

Portfolio POOL AP

City Pool Portfolio Portfolio Management Portfolio Details - Investments February 28, 2023

CUSIP	Investment #	Issuer	Average Balance	Purchase Date	Par Value	Market Value	Book Value	Stated Rate	S&P	YTM Da 360 Ma	-	Maturity
Federal Agency	Issues - Discount		Balance	Dute				Nate	<u> </u>	000 IVI	iturity	Date
313312PG9	55942	Federal Farm Credit Discount		12/15/2022	5,000,000.00	4,825,016.50	4,785,972.22	4.600	AA	4.823	259	11/15/2023
313312PG9	55943	Federal Farm Credit Discount		12/15/2022	5,000,000.00	4,825,016.50	4,785,972.22	4.600	AA	4.823	259	11/15/2023
313312PG9	55944	Federal Farm Credit Discount		12/15/2022	5,000,000.00	4,825,016.50	4,785,972.22	4.600	AA	4.823	259	11/15/2023
313312KL3	55947	Federal Farm Credit Discount		12/16/2022	5,000,000.00	4,886,464.60	4,845,388.89	4.600	AA	4.787	167 (08/15/2023
313312LJ7	55953	Federal Farm Credit Discount		12/19/2022	5,000,000.00	4,873,632.75	4,832,525.00	4.620	AA	4.816	189 (09/06/2023
313312NQ9	55961	Federal Farm Credit Discount		12/20/2022	5,000,000.00	4,836,734.20	4,796,772.22	4.660	AA	4.880	243	10/30/2023
313312KW9	55977	Federal Farm Credit Discount		12/28/2022	5,000,000.00	4,879,748.45	4,844,333.33	4.670	AA	4.861	177 (08/25/2023
313312KW9	55978	Federal Farm Credit Discount		12/28/2022	5,000,000.00	4,879,748.45	4,844,333.33	4.670	AA	4.861	177 (08/25/2023
313312PE4	55987	Federal Farm Credit Discount		01/12/2023	5,000,000.00	4,826,354.30	4,801,326.39	4.690	AA	4.904	257	11/13/2023
313312LY4	55989	Federal Farm Credit Discount		01/13/2023	5,000,000.00	4,864,301.60	4,838,541.67	4.650	AA	4.832	203 (09/20/2023
313312RB	56032	Federal Farm Credit Discount		02/15/2023	5,000,000.00	4,795,065.50	4,787,138.89	4.850	AA	5.082	302	12/28/2023
313312JX9	56033	Federal Farm Credit Discount		02/16/2023	5,000,000.00	4,895,209.35	4,888,202.78		AA	4.930	154 (08/02/2023
313312HL7	56034	Federal Farm Credit Discount		02/16/2023	5,000,000.00	4,921,045.70	4,912,550.00		AA	4.855	119 (06/28/2023
313312KG4	56035	Federal Farm Credit Discount		02/17/2023	5,000,000.00	4,889,153.60	4,882,361.11	4.840	AA	4.957	163 (08/11/2023
313312MQ0	56039	Federal Farm Credit Discount		02/27/2023	5,000,000.00	4,852,751.10	4,848,062.50	4.950	AA	5.134	219	10/06/2023
313312JR2	56041	Federal Farm Credit Discount		02/28/2023	5,000,000.00	4,899,864.20	4,898,597.22	4.900	AA	5.001	148 (07/27/2023
313312HR4	55869	FEDERAL FARM CREDIT BAN	ΙK	10/13/2022	5,000,000.00	4,915,965.15	4,845,852.78		AA	4.389	124 (07/03/2023
313384HZ5	55867	FEDERAL HOME LOAN BANK	,	10/11/2022	5,000,000.00	4,910,592.30	4,842,077.08	4.165	AA	4.333	132 (07/11/2023
313384CN7	55724	Federal Home Loan Discount		05/05/2022	5,000,000.00	4,999,387.75	4,918,479.17	1.950	AA	2.007	1 (03/02/2023
313384FL8	55735	Federal Home Loan Discount		05/12/2022	5,000,000.00	4,953,291.05	4,894,844.44	2.080	AA	2.143	71 (05/11/2023
313384FY0	55747	Federal Home Loan Discount		05/23/2022	5,000,000.00	4,945,439.80	4,890,500.00	2.160	AA	2.227	83 (05/23/2023
313384DQ9	55782	Federal Home Loan Discount		06/17/2022	5,000,000.00	4,983,495.85	4,894,288.89	2.680	AA	2.767	27 (03/28/2023
313384DL0	55794	Federal Home Loan Discount		06/24/2022	5,000,000.00	4,985,937.45	4,895,350.00	2.760	AA	2.851	23 (03/24/2023
313384DL0	55795	Federal Home Loan Discount		06/24/2022	5,000,000.00	4,985,937.45	4,895,350.00	2.760	AA	2.851	23 (03/24/2023
313384DD8	55815	Federal Home Loan Discount		07/28/2022	5,000,000.00	4,990,213.20	4,905,266.67	2.940	AA	3.047	16 (03/17/2023
313384JX8	55827	Federal Home Loan Discount		08/18/2022	5,000,000.00	4,895,209.35	4,843,919.44	3.220	AA	3.346	154 (08/02/2023
313384JR1	55828	Federal Home Loan Discount		08/19/2022	5,000,000.00	4,899,864.20	4,847,762.50	3.205	AA	3.329	148 (07/27/2023
313384GX1	55830	Federal Home Loan Discount		08/17/2022	5,000,000.00	4,929,609.95	4,869,972.22	3.100	AA	3.216	106 (06/15/2023
313384EP0	55831	Federal Home Loan Discount		08/17/2022	5,000,000.00	4,967,824.30	4,895,108.33	3.070	AA	3.183	50 (04/20/2023
313384DJ5	55833	Federal Home Loan Discount		08/24/2022	5,000,000.00	4,987,158.70	4,909,000.00	3.120	AA	3.238	21 (03/22/2023
313384GW3	55839	Federal Home Loan Discount		08/30/2022	5,000,000.00	4,930,269.35	4,869,200.00	3.270	AA	3.372	105 (06/14/2023
313384KS7	55840	Federal Home Loan Discount		08/31/2022	5,000,000.00	4,882,433.80	4,834,826.39	3.350	AA	3.483	173 (08/21/2023
313384HD4	55841	Federal Home Loan Discount		08/31/2022	5,000,000.00	4,925,655.35	4,864,025.00	3.330	AA	3.446	112 (06/21/2023
313384GW3	55842	Federal Home Loan Discount		09/01/2022	5,000,000.00	4,930,269.35	4,865,341.67	3.390	AA	3.507	105 (06/14/2023
313384HU6	55844	Federal Home Loan Discount		09/08/2022	5,000,000.00	4,913,949.65	4,855,144.00	3.465	AA	3.591	127 (07/06/2023

Portfolio POOL AP

City Pool Portfolio Portfolio Management Portfolio Details - Investments February 28, 2023

CUSIP	Investment #	Issuer	Average Balance	Purchase Date	Par Value	Market Value	Book Value	Stated Rate	S&P	YTM Da 360 Ma	-	Maturity Date
Federal Agency	Issues - Discount		Dalarice	24.0				Nuto				<u> Dutc</u>
313384CV9	55849	Federal Home Loan Discount		09/14/2022	5,000,000.00	4,995,104.20	4,911,266.67	3.630	AA	3.696	8 (03/09/2023
313384DT3	55850	Federal Home Loan Discount		09/15/2022	5,000,000.00	4,981,665.40	4,898,763.89	3.700	AA	3.799	30 (03/31/2023
313384JB6	55855	Federal Home Loan Discount		09/16/2022	5,000,000.00	4,909,250.00	4,840,625.00	3.825	AA	3.973	134 (07/13/2023
313384HN2	55856	Federal Home Loan Discount		09/19/2022	5,000,000.00	4,919,729.45	4,845,772.22	3.910	AA	4.058	121 (06/30/2023
313384LC1	55860	Federal Home Loan Discount		09/21/2022	5,000,000.00	4,875,723.20	4,808,888.89	4.000	AA	4.176	183 (08/31/2023
313384DD8	55861	Federal Home Loan Discount		09/21/2022	5,000,000.00	4,990,213.20	4,906,583.33	3.800	AA	3.872	16 (03/17/2023
313384ET2	55865	Federal Home Loan Discount		10/11/2022	5,000,000.00	4,965,259.20	4,888,958.33	4.100	AA	4.238	54 (04/24/2023
313384ML0	55878	Federal Home Loan Discount		10/14/2022	5,000,000.00	4,855,425.75	4,785,258.33	4.380	AA	4.590	215	10/02/2023
313384ET2	55880	Federal Home Loan Discount		10/19/2022	5,000,000.00	4,965,259.20	4,888,579.17	4.290	AA	4.436	54 (04/24/2023
313384JG5	55881	Federal Home Loan Discount		10/20/2022	5,000,000.00	4,905,895.90	4,830,625.00	4.500	AA	4.691	139 (07/18/2023
313384JS9	55883	Federal Home Loan Discount		10/21/2022	5,000,000.00	4,899,194.50	4,824,611.11	4.510	AA	4.705	149 (07/28/2023
313384EQ8	55884	Federal Home Loan Discount		10/26/2022	5,000,000.00	4,966,523.15	4,892,079.17	4.390	AA	4.487	51 (04/21/2023
313384LD9	55891	Federal Home Loan Discount		10/06/2022	5,000,000.00	4,876,969.65	4,811,166.67	4.120	AA	4.303	184 (09/01/2023
313384GP8	55893	Federal Home Loan Discount		11/01/2022	5,000,000.00	4,934,887.65	4,865,263.89	4.450	AA	4.601	98 (06/07/2023
313384JH3	55899	Federal Home Loan Discount		11/04/2022	5,000,000.00	4,905,225.35	4,835,805.56	4.600	AA	4.782	140 (07/19/2023
313384DG1	55900	Federal Home Loan Discount		11/07/2022	5,000,000.00	4,988,380.30	4,920,107.64	4.325	AA	4.395	19 (03/20/2023
313384ED7	55906	Federal Home Loan Discount		11/15/2022	5,000,000.00	4,974,242.85	4,910,575.00	4.410	AA	4.553	40 (04/10/2023
313384DQ9	55909	Federal Home Loan Discount		11/17/2022	5,000,000.00	4,983,495.85	4,921,036.11	4.340	AA	4.410	27 (03/28/2023
313384ET2	55910	Federal Home Loan Discount		11/18/2022	5,000,000.00	4,965,259.20	4,902,747.22	4.460	AA	4.548	54 (04/24/2023
313384FQ7	55912	Federal Home Loan Discount		11/23/2022	5,000,000.00	4,950,672.60	4,890,193.06	4.570	AA	4.673	75 (05/15/2023
313384HJ1	55913	Federal Home Loan Discount		11/28/2022	5,000,000.00	4,922,362.30	4,865,687.50	4.605	AA	4.760	117 (06/26/2023
313384JQ3	55914	Federal Home Loan Discount		11/28/2022	5,000,000.00	4,900,534.05	4,845,500.00	4.635	AA	4.810	147 (07/26/2023
313384ET2	55916	Federal Home Loan Discount		11/28/2022	5,000,000.00	4,965,259.20	4,908,227.08	4.495	AA	4.579	54 (04/24/2023
313384DJ5	55919	Federal Home Loan Discount		11/30/2022	5,000,000.00	4,987,158.70	4,930,933.33	4.440	AA	4.502	21 (03/22/2023
313384EW5	55920	Federal Home Loan Discount		11/30/2022	5,000,000.00	4,963,336.25	4,906,986.11	4.525	AA	4.611	57 (04/27/2023
313384HJ1	55921	Federal Home Loan Discount		12/01/2022	5,000,000.00	4,922,362.30	4,866,168.75	4.655	AA	4.831	117 (06/26/2023
313384KW8	55922	Federal Home Loan Discount		12/01/2022	5,000,000.00	4,879,748.45	4,826,264.58	4.685	AA	4.889	177 (08/25/2023
313384EM7	55923	Federal Home Loan Discount		12/05/2022	5,000,000.00	4,969,107.35	4,915,877.78	4.520	AA	4.597	48 (04/18/2023
313384DT3	55924	Federal Home Loan Discount		12/05/2022	5,000,000.00	4,981,665.40	4,927,902.78	4.475	AA	4.540	30 (03/31/2023
313384DT3	55925	Federal Home Loan Discount		12/05/2022	5,000,000.00	4,981,665.40	4,927,902.78	4.475	AA	4.540	30 (03/31/2023
313384LD9	55926	Federal Home Loan Discount		12/06/2022	5,000,000.00	4,876,969.65	4,825,523.61	4.670	AA	4.873	184 (09/01/2023
313384LT4	55927	Federal Home Loan Discount		12/06/2022	5,000,000.00	4,867,632.10	4,815,263.89	4.700	AA	4.911	198 (09/15/2023
313384HV4	55933	Federal Home Loan Discount		12/08/2022	5,000,000.00	4,913,278.00	4,864,315.28	4.630	AA	4.807	128 (07/07/2023
313384ET2	55935	Federal Home Loan Discount		12/12/2022	5,000,000.00	4,965,259.20	4,916,505.56	4.520	AA	4.597	54 (04/24/2023
313384HC6	55938	Federal Home Loan Discount		12/13/2022	5,000,000.00	4,926,314.25	4,879,775.00	4.580	AA	4.744	111 (06/20/2023

Portfolio POOL AP

City Pool Portfolio Portfolio Management Portfolio Details - Investments February 28, 2023

CUSIP	Investment #	Issuer	Average Balance	Purchase Date	Par Value	Market Value	Book Value	Stated Rate	S&P	YTM D	-	Maturity Date
Federal Agency	Issues - Discount		Dalarice	24.0				Nuto				Date
313384GY9	55940	Federal Home Loan Discount		12/13/2022	5,000,000.00	4,927,749.45	4,882,319.44	4.580	AA	4.742	107	06/16/2023
313384GB9	55941	Federal Home Loan Discount		12/15/2022	5,000,000.00	4,943,478.95	4,897,850.00	4.540	AA	4.635	86 (05/26/2023
313384JF7	55945	Federal Home Loan Discount		12/16/2022	10,000,000.00	9,813,133.00	9,728,720.83	4.585	AA	4.759	138 (07/17/2023
313384GA1	55946	Federal Home Loan Discount		12/16/2022	5,000,000.00	4,944,132.50	4,898,888.89	4.550	AA	4.644	85 (05/25/2023
313384HN2	55949	Federal Home Loan Discount		12/16/2022	5,000,000.00	4,919,729.45	4,875,594.44	4.570	AA	4.736	121 (06/30/2023
313384EV7	55950	Federal Home Loan Discount		12/16/2022	5,000,000.00	4,963,977.15	4,918,306.94	4.490	AA	4.565	56	04/26/2023
313384HD4	55951	Federal Home Loan Discount		12/19/2022	5,000,000.00	4,925,655.35	4,882,444.44	4.600	AA	4.763	112 (06/21/2023
313384EL9	55952	Federal Home Loan Discount		12/19/2022	5,000,000.00	4,969,749.00	4,925,790.28	4.490	AA	4.558	47	04/17/2023
313384HE2	55955	Federal Home Loan Discount		12/19/2022	5,000,000.00	4,924,996.55	4,882,319.44	4.580	AA	4.742	113 (06/22/2023
313384EL9	55956	Federal Home Loan Discount		12/19/2022	5,000,000.00	4,969,749.00	4,925,790.28	4.490	AA	4.558	47	04/17/2023
313384HC6	55957	Federal Home Loan Discount		12/19/2022	5,000,000.00	4,926,314.25	4,883,591.67	4.580	AA	4.741	111 (06/20/2023
313384JJ9	55958	Federal Home Loan Discount		12/16/2022	10,000,000.00	9,809,109.70	9,724,900.00	4.585	AA	4.761	141 (07/20/2023
313384EW5	55959	Federal Home Loan Discount		12/20/2022	5,000,000.00	4,963,336.25	4,919,911.11	4.505	AA	4.578	57 (04/27/2023
313384EW5	55960	Federal Home Loan Discount		12/20/2022	5,000,000.00	4,963,336.25	4,919,911.11	4.505	AA	4.578	57 (04/27/2023
313384DT3	55964	Federal Home Loan Discount		12/21/2022	5,000,000.00	4,981,665.40	4,938,194.44	4.450	AA	4.506	30 (03/31/2023
313384FT1	55969	Federal Home Loan Discount		12/22/2022	5,000,000.00	4,948,709.65	4,907,716.67	4.520	AA	4.605	78 (05/18/2023
313384EW5	55970	Federal Home Loan Discount		12/27/2022	10,000,000.00	9,926,672.50	9,847,573.61	4.535	AA	4.605	57 (04/27/2023
313384HF9	55971	Federal Home Loan Discount		12/27/2022	5,000,000.00	4,924,337.85	4,886,030.56	4.610	AA	4.718	114	06/23/2023
313384GF0	55972	Federal Home Loan Discount		12/27/2022	5,000,000.00	4,940,865.65	4,902,038.89	4.580	AA	4.672	90 (05/30/2023
313384MN6	55974	Federal Home Loan Discount		12/28/2022	5,000,000.00	4,854,088.25	4,819,944.44	4.630	AA	4.834	217	10/04/2023
313384HL6	55975	Federal Home Loan Discount		12/28/2022	5,000,000.00	4,921,045.70	4,881,447.22	4.690	AA	4.804	119	06/28/2023
313384JV2	55976	Federal Home Loan Discount		12/28/2022	5,000,000.00	4,897,185.85	4,861,444.44	4.640	AA	4.819	152	07/31/2023
313384EX3	55979	Federal Home Loan Discount		01/09/2023	5,000,000.00	4,962,695.45	4,930,966.67	4.560	AA	4.624	58 (04/28/2023
313384EX3	55980	Federal Home Loan Discount		01/10/2023	5,000,000.00	4,962,695.45	4,931,450.00	4.570	AA	4.698	58 (04/28/2023
313384GB9	55981	Federal Home Loan Discount		01/10/2023	5,000,000.00	4,943,478.95	4,912,733.33	4.620	AA	4.702	86 (05/26/2023
313384JA8	55984	Federal Home Loan Discount		01/11/2023	5,000,000.00	4,909,921.10	4,880,309.72	4.735	AA	4.851	133 (07/12/2023
313384EX3	55986	Federal Home Loan Discount		01/11/2023	5,000,000.00	4,962,695.45	4,932,084.72	4.570	AA	4.633	58 (04/28/2023
313384JC4	55988	Federal Home Loan Discount		01/13/2023	6,000,000.00	5,890,294.80	5,857,585.00	4.695	AA	4.809	135 (07/14/2023
313384EX3	55993	Federal Home Loan Discount		01/18/2023	5,000,000.00	4,962,695.45	4,936,111.11	4.600	AA	4.660	58 (04/28/2023
313384JH3	55994	Federal Home Loan Discount		01/18/2023	9,000,000.00	8,829,405.63	8,786,150.00	4.700	AA	4.814	140	07/19/2023
313384KK4	55995	Federal Home Loan Discount		01/19/2023	5,000,000.00	4,887,136.70	4,865,593.75	4.675	AA	4.833	166	08/14/2023
313384JZ3	55996	Federal Home Loan Discount		01/19/2023	5,000,000.00	4,893,863.00	4,871,676.39	4.690	AA	4.842	156	08/04/2023
313384HC6	55998	Federal Home Loan Discount		01/19/2023	5,000,000.00	4,926,314.25	4,901,411.11	4.670	AA	4.764	111 (06/20/2023
313384EX3	55999	Federal Home Loan Discount		01/19/2023	4,000,000.00	3,970,156.36	3,949,400.00	4.600	AA	4.659		04/28/2023
313384RS0	56000	Federal Home Loan Discount		01/23/2023	5,000,000.00	4,783,704.40	4,772,850.00	4.620	AA	4.851		01/12/2024

Portfolio POOL AP

City Pool Portfolio Portfolio Management Portfolio Details - Investments February 28, 2023

CUSIP	Investment	:# Issuer	Average Balance	Purchase Date	Par Value	Market Value	Book Value	Stated Rate	S&P		Days to	Maturity <u>Date</u>
Federal Agency	Issues - Disco	unt	Balario					ruto			· · · · · · · ·	Dato
313384JJ9	56001	Federal Home Loan D	iscount	01/26/2023	5,000,000.00	4,904,554.85	4,885,763.89	4.700	AA	4.810	141	07/20/2023
313384KK4	56002	Federal Home Loan D	iscount	01/26/2023	5,000,000.00	4,887,136.70	4,869,444.44	4.700	AA	4.854	166	08/14/2023
313384JS9	56003	Federal Home Loan D	iscount	01/26/2023	5,000,000.00	4,899,194.50	4,880,541.67	4.700	AA	4.842	149	07/28/2023
313384HR3	56010	Federal Home Loan D	iscount	01/31/2023	5,000,000.00	4,915,965.15	4,900,125.00	4.700	AA	4.796	124	07/03/2023
313384LC1	56013	Federal Home Loan D	iscount	02/02/2023	5,000,000.00	4,875,723.20	4,862,625.00	4.710	AA	4.872	183	08/31/2023
313384ML0	56014	Federal Home Loan D	iscount	02/02/2023	5,000,000.00	4,855,425.75	4,842,363.89	4.690	AA	4.870	215	10/02/2023
313384SP5	56015	Federal Home Loan D	iscount	02/06/2023	5,000,000.00	4,768,241.85	4,765,350.00	4.680	AA	4.919	338	02/02/2024
313384SP5	56016	Federal Home Loan D	iscount	02/06/2023	5,000,000.00	4,768,241.85	4,765,350.00	4.680	AA	4.919	338	02/02/2024
313384ST7	56020	Federal Home Loan D	iscount	02/07/2023	5,000,000.00	4,765,548.50	4,759,861.11	4.750	AA	4.997	342	02/06/2024
313384MP1	56021	Federal Home Loan D	iscount	02/07/2023	5,000,000.00	4,853,419.65	4,840,833.33	4.775	AA	4.960	218	10/05/2023
313384LJ6	56022	Federal Home Loan D	iscount	02/07/2023	5,000,000.00	4,873,632.75	4,860,212.50	4.770	AA	4.936	189	09/06/2023
313384SW0	56026	Federal Home Loan D	iscount	02/10/2023	5,000,000.00	4,763,529.55	4,758,344.44	4.780	AA	5.030	345	02/09/2024
313384QK8	56029	Federal Home Loan D	iscount	02/13/2023	5,000,000.00	4,805,780.15	4,798,247.22	4.810	AA	5.032	286	12/12/2023
313384KM0	56031	Federal Home Loan D	iscount	02/15/2023	5,000,000.00	4,885,792.55	4,877,529.17	4.845	AA	4.967	168	08/16/2023
313384ND7	56036	Federal Home Loan D	iscount	02/21/2023	5,000,000.00	4,844,068.75	4,837,000.00	4.890	AA	5.083	232	10/19/2023
313384PM5	56037	Federal Home Loan D	iscount	02/24/2023	5,000,000.00	4,821,673.55	4,815,809.72	4.930	AA	5.143	264	11/20/2023
313384PN3	56038	Federal Home Loan D	iscount	02/27/2023	5,000,000.00	4,821,005.25	4,815,695.83	4.970	AA	5.185	265	11/21/2023
313384GY9	56040	Federal Home Loan D	iscount	02/28/2023	5,000,000.00	4,927,749.45	4,927,550.00	4.830	AA	4.901	107	06/16/2023
313384QD4	56073	Federal Home Loan D	iscount	02/08/2023	5,000,000.00	4,809,804.35	4,800,587.50	4.770	AA	4.988	280	12/06/2023
313384GG8	56088	Federal Home Loan D	iscount	02/08/2023	5,000,000.00	4,940,212.55	4,926,655.56	4.715		4.785	91	05/31/2023
313384LK3	56089	Federal Home Loan D	iscount	02/09/2023	5,000,000.00	4,872,965.65	4,860,291.67	4.790	AA	4.957	190	09/07/2023
	;	Subtotal and Average	691,506,608.84	_	724,000,000.00	711,604,467.79	705,026,394.23	_		4.387	127	
Money Market												
SYS52411	52411	Fidelity Inst Governme	ent		140,000,000.00	140,000,000.00	140,000,000.00	4.500	AAA	4.438	1	
SYS52471	52471	Morgan Stanley Inst G	overnment		125,000,000.00	125,000,000.00	125,000,000.00	4.430	AAA	4.369	1	
	;	Subtotal and Average	282,500,000.00	_	265,000,000.00	265,000,000.00	265,000,000.00	_		4.406	1	
Local Agency In	vestment Fund	ds										
SYS43	43	Local Agency Investm	ent Fund		75,000,000.00	73,604,194.35	75,000,000.00	2.624		2.588	1	
	;	Subtotal and Average	75,000,000.00	_	75,000,000.00	73,604,194.35	75,000,000.00	_		2.588	1	
Corporate Bond	s											
89236TJH9	55364	Toyota Motor Credit		06/18/2021	4,000,000.00	3,765,206.76	3,997,937.04	0.500	Α	0.533	475	06/18/2024

Portfolio POOL AP

City Pool Portfolio Portfolio Management Portfolio Details - Investments February 28, 2023

CUSIP	Investmen	t# Issuer	Average Balance	Purchase Date	Par Value	Market Value	Book Value	Stated Rate	S&P		Days to Maturity	Maturity Date
		Subtotal and Average	3,997,878.41		4,000,000.00	3,765,206.76	3,997,937.04			0.533	475	
Negotiable CD's												
62478UGC4	55848	MUFG Union Bank Na	Ą	09/14/2022	5,000,000.00	4,996,290.00	5,000,000.00	3.620	A-1	3.620	29	03/30/2023
62478UGJ9	55864	MUFG Union Bank Na	A	09/28/2022	5,000,000.00	4,998,925.00	5,000,000.00	4.050	A-1	4.050	12	03/13/2023
78012U6W0	55788	Royal Bank CN		06/22/2022	5,000,000.00	4,980,150.00	5,000,000.00	3.710	A-1	3.710	106	06/15/2023
		Subtotal and Average	19,821,428.57	_	15,000,000.00	14,975,365.00	15,000,000.00	_		3.793	49	
Federal Agency Is	ssues-Coupo	on/Bullet										
3133EMVP4	55254	FEDERAL FARM CR	EDIT BANK	04/13/2021	5,000,000.00	4,972,336.45	4,999,615.00	0.125	AA	0.189	43	04/13/2023
3133EMWT5	55279	FEDERAL FARM CR	EDIT BANK	04/21/2021	5,000,000.00	4,575,205.60	4,999,411.81	0.600	AA	0.597	782	04/21/2025
3133EMYX4	55305	FEDERAL FARM CR	EDIT BANK	05/10/2021	3,950,000.00	3,915,171.43	3,949,515.47	0.125	AA	0.187	70	05/10/2023
3133EMYX4	55306	FEDERAL FARM CR	EDIT BANK	05/10/2021	3,000,000.00	2,973,547.92	2,999,632.00	0.125	AA	0.187	70	05/10/2023
3133EM5U2	55431	FEDERAL FARM CR	EDIT BANK	09/21/2021	3,000,000.00	2,991,859.47	2,999,916.67	0.090	AA	0.138	20	03/21/2023
3133EM5X6	55433	FEDERAL FARM CR	EDIT BANK	09/23/2021	3,000,000.00	2,798,572.59	2,998,548.17	0.430	AA	0.455	572	09/23/2024
3133EM4X7	55443	FEDERAL FARM CR	EDIT BANK	09/28/2021	3,000,000.00	2,638,371.18	2,979,426.82	0.800	AA	0.986	1,289	09/10/2026
3133ENAL4	55467	FEDERAL FARM CR	EDIT BANK	10/13/2021	5,000,000.00	4,848,743.15	4,998,184.97	0.290	AA	0.345	225	10/12/2023
3133ENAL4	55473	FEDERAL FARM CR	EDIT BANK	10/18/2021	3,000,000.00	2,909,245.89	2,997,984.07	0.290	AA	0.395	225	10/12/2023
3133EM3S9	55477	FEDERAL FARM CR	EDIT BANK	10/27/2021	3,000,000.00	2,954,844.42	2,997,863.19	0.200	AA	0.418	117	06/26/2023
3133ENDR8	55503	FEDERAL FARM CR	EDIT BANK	11/18/2021	3,000,000.00	2,903,533.23	2,997,227.00	0.400	AA	0.528	253	11/09/2023
3133ENGF1	55514	FEDERAL FARM CR	EDIT BANK	12/03/2021	3,000,000.00	2,896,756.20	2,998,364.21	0.500	AA	0.565	275	12/01/2023
3133ENGF1	55530	FEDERAL FARM CR	EDIT BANK	12/09/2021	5,000,000.00	4,827,927.00	4,991,448.74	0.500	AA	0.720	275	12/01/2023
3133ENGQ7	55533	FEDERAL FARM CR	EDIT BANK	12/09/2021	3,000,000.00	2,791,881.84	2,999,370.86	0.920	AA	0.919	649	12/09/2024
3133ENGQ7	55534	FEDERAL FARM CR	EDIT BANK	12/09/2021	3,000,000.00	2,791,881.84	2,999,627.83	0.920	AA	0.914	649	12/09/2024
3133ENLF5	55586	FEDERAL FARM CR	EDIT BANK	01/18/2022	3,000,000.00	2,886,962.94	2,999,141.46	0.900	AA	0.920	323	01/18/2024
3133ENLF5	55598	FEDERAL FARM CR	EDIT BANK	01/28/2022	3,000,000.00	2,886,962.94	2,992,857.91	0.900	AA	1.158	323	01/18/2024
3133ENNJ5	55606	FEDERAL FARM CR	EDIT BANK	02/09/2022	3,000,000.00	2,892,561.42	2,996,282.00	1.180	AA	1.296	345	02/09/2024
3133ENNJ5	55607	FEDERAL FARM CR	EDIT BANK	02/09/2022	3,000,000.00	2,892,561.42	2,996,282.00	1.180	AA	1.296	345	02/09/2024
3133ENSB7	55656	FEDERAL FARM CR	EDIT BANK	03/17/2022	5,750,000.00	5,521,253.67	5,742,722.35	1.800	AA	1.875	474	06/17/2024
3133ENAL4	55663	FEDERAL FARM CR	EDIT BANK	03/22/2022	5,000,000.00	4,848,743.15	4,950,373.66	0.290	AA	1.913	225	10/12/2023
3133ENUN8	55693	FEDERAL FARM CR	EDIT BANK	04/20/2022	3,000,000.00	2,910,366.51	2,994,743.37	2.440	AA	2.564	414	04/18/2024
3133ENUN8	55705	FEDERAL FARM CR	EDIT BANK	04/25/2022	3,000,000.00	2,910,366.51	2,989,992.91	2.440	AA	2.707	414	04/18/2024
3133ENVS6	55716	FEDERAL FARM CR	EDIT BANK	05/02/2022	5,000,000.00	4,974,499.10	4,999,788.19	2.030	AA	2.027	62	05/02/2023
3133ENEW6	55721	FEDERAL FARM CR	EDIT BANK	05/04/2022	3,000,000.00	2,969,816.43	2,987,672.14	0.375	AA	2.180	83	05/23/2023
3133ENWP1	55737	FEDERAL FARM CR	EDIT BANK	05/16/2022	4,000,000.00	3,880,457.92	3,996,737.50	2.625	AA	2.658	442	05/16/2024
3133EMVP4	55770	FEDERAL FARM CR	EDIT BANK	06/09/2022	5,000,000.00	4,972,336.45	4,987,897.37	0.125	AA	2.200	43	04/13/2023

Portfolio POOL AP

City Pool Portfolio Portfolio Management Portfolio Details - Investments February 28, 2023

CUSIP	Investment #	laavar	verage F Balance	urchase Date	Par Value	Market Value	Book Value	Stated Rate	S&P	YTM Days 360 Maturi	
Federal Agency	Issues-Coupon/Bu	ullet									
3133EMYX4	55774	FEDERAL FARM CREDIT BANK	C	6/13/2022	4,659,000.00	4,617,919.92	4,638,849.61	0.125	AA	2.387	0 05/10/2023
3133ENYX2	55784	FEDERAL FARM CREDIT BANK	C	6/17/2022	3,000,000.00	2,928,839.82	2,990,701.99	3.250	AA	3.452 47	4 06/17/2024
3133EMVP4	55797	FEDERAL FARM CREDIT BANK	C	6/29/2022	5,000,000.00	4,972,336.45	4,984,288.34	0.125	AA	2.829	3 04/13/2023
3133ENF39	55822	FEDERAL FARM CREDIT BANK	C	8/08/2022	5,000,000.00	4,952,974.50	4,996,277.79	3.125	AA	3.255 16	0 08/08/2023
3133ENN63	55857	FEDERAL FARM CREDIT BANK	C	9/20/2022	5,000,000.00	4,964,722.70	4,999,211.63	4.125	AA	4.097 23	0 10/17/2023
3133ENN63	55858	FEDERAL FARM CREDIT BANK	C	9/20/2022	3,000,000.00	2,978,833.62	2,999,262.98	4.125	AA	4.111 23	0 10/17/2023
3130ALRG1	55221	FEDERAL HOME LOAN BANK	C	3/18/2021	5,000,000.00	4,988,022.30	4,999,877.61	0.125	AA	0.178	6 03/17/2023
3130AMRY0	55348	FEDERAL HOME LOAN BANK	C	6/04/2021	5,000,000.00	4,937,399.60	4,999,416.99	0.125	AA	0.169	3 06/02/2023
3130AMRY0	55349	FEDERAL HOME LOAN BANK	C	6/04/2021	4,000,000.00	3,949,919.68	3,999,533.59	0.125	AA	0.169	3 06/02/2023
3130ANYM6	55422	FEDERAL HOME LOAN BANK	C	9/10/2021	3,000,000.00	2,927,086.68	2,998,410.00	0.125	AA	0.230 18	0 08/28/2023
3130APR72	55485	FEDERAL HOME LOAN BANK	1	1/01/2021	3,000,000.00	2,895,732.45	2,999,376.44	0.500	AA	0.520 28	2 12/08/2023
3130APU29	55494	FEDERAL HOME LOAN BANK	1	1/12/2021	5,000,000.00	4,845,157.25	4,999,204.46	0.500	AA	0.516 25	3 11/09/2023
3130AQF57	55565	FEDERAL HOME LOAN BANK	C	1/04/2022	3,000,000.00	2,891,136.15	2,995,930.93	0.625	AA	0.784 29	6 12/22/2023
3130AQF40	55568	FEDERAL HOME LOAN BANK	C	1/05/2022	3,000,000.00	2,797,197.57	2,998,457.03	1.000	AA	1.015 66	0 12/20/2024
3130AQF57	55580	FEDERAL HOME LOAN BANK	C	1/12/2022	5,000,000.00	4,818,560.25	4,987,694.86	0.625	AA	0.920 29	6 12/22/2023
3130AQF57	55590	FEDERAL HOME LOAN BANK	C	1/19/2022	3,000,000.00	2,891,136.15	2,990,443.61	0.625	AA	1.010 29	6 12/22/2023
3130ARHG9	55668	FEDERAL HOME LOAN BANK	C	3/25/2022	5,000,000.00	4,847,672.40	4,997,063.64	2.125	AA	2.156 36	4 02/28/2024
3130ARHG9	55669	FEDERAL HOME LOAN BANK	C	3/25/2022	4,000,000.00	3,878,137.92	3,997,650.91	2.125	AA	2.156 36	4 02/28/2024
3130ARHG9	55670	FEDERAL HOME LOAN BANK	C	3/29/2022	5,000,000.00	4,847,672.40	4,991,575.00	2.125	AA	2.268 36	4 02/28/2024
3130ASDS5	55772	FEDERAL HOME LOAN BANK	C	6/10/2022	3,000,000.00	2,905,884.51	2,995,501.46	2.750	AA	2.828 48	35 06/28/2024
3130ASDS5	55773	FEDERAL HOME LOAN BANK	C	6/10/2022	4,000,000.00	3,874,512.68	3,994,001.95	2.750	AA	2.828 48	5 06/28/2024
3130ASDS5	55776	FEDERAL HOME LOAN BANK	C	6/13/2022	3,000,000.00	2,905,884.51	2,980,170.43	2.750	AA	3.225 48	5 06/28/2024
3130ASDS5	55777	FEDERAL HOME LOAN BANK	C	6/13/2022	3,000,000.00	2,905,884.51	2,990,498.94	2.750	AA	2.957 48	5 06/28/2024
3130ASHK8	55826	FEDERAL HOME LOAN BANK	C	8/18/2022	5,000,000.00	4,872,383.00	4,981,331.78	3.125	AA	3.379 47	1 06/14/2024
3130AT5B9	55843	FEDERAL HOME LOAN BANK	C	9/06/2022	5,000,000.00	4,952,067.90	4,993,650.06	3.375	AA	3.586 18	34 09/01/2023
3130ATCR6	55845	FEDERAL HOME LOAN BANK	C	9/13/2022	5,000,000.00	4,957,970.80	4,997,632.00	3.625	AA	3.665 19	6 09/13/2023
3130ATDJ3	55852	FEDERAL HOME LOAN BANK	C	9/15/2022	4,750,000.00	4,716,809.80	4,746,039.65	3.875	AA	3.979 19	8 09/15/2023
3130ATDK0	55859	FEDERAL HOME LOAN BANK	C	9/21/2022	5,000,000.00	4,951,704.55	4,986,847.25	3.875	AA	4.175 28	12/08/2023
3130ATGM3	55862	FEDERAL HOME LOAN BANK	C	9/26/2022	5,000,000.00	4,974,790.20	5,000,000.00	4.300	AA	4.241 20	9 09/26/2023
3130A0XE5	55863	FEDERAL HOME LOAN BANK	C	9/28/2022	5,000,000.00	4,900,916.45	4,938,739.23	3.250	AA	4.442 37	3 03/08/2024
3130AU4Z4	55930	FEDERAL HOME LOAN BANK	1	2/07/2022	10,000,000.00	9,990,002.00	10,000,000.00	4.800	AA	4.740 12	4 07/03/2023
3130AU5E0	55931	FEDERAL HOME LOAN BANK	1	2/07/2022	5,000,000.00	4,988,864.55	4,998,811.67	4.875	AA	4.840 28	1 12/07/2023
3130ATUQ8	55932	FEDERAL HOME LOAN BANK		2/08/2022	5,000,000.00	4,972,895.10	4,998,165.00	4.750	AA		3 03/08/2024
3130ATUQ8	55934	FEDERAL HOME LOAN BANK		2/12/2022	5,000,000.00	4,972,895.10	4,998,148.54	4.750	AA		3 03/08/2024
3130ATUQ8	55937	FEDERAL HOME LOAN BANK	1	2/13/2022	5,000,000.00	4,972,895.10	4,993,319.78	4.750	AA	4.821 37	3 03/08/2024

Portfolio POOL AP PM (PRF_PM2) 7.3.11

City Pool Portfolio Portfolio Management Portfolio Details - Investments February 28, 2023

			Average	Purchase				Stated		YTM I	Days to	Maturity
CUSIP	Investment	# Issuer	Balance	Date	Par Value	Market Value	Book Value	Rate	S&P	360 N	laturity	Date
Federal Agency	/ Issues-Coupoi	n/Bullet										
3130AUC36	55954	FEDERAL HOME LO	DAN BANK	12/19/2022	5,000,000.00	4,989,436.35	5,000,000.00	4.810	AA	4.753	203	09/20/2023
3130ATUQ8	55973	FEDERAL HOME LO	DAN BANK	12/28/2022	5,000,000.00	4,972,895.10	4,992,465.66	4.750	AA	4.837	373	03/08/2024
3137EAFA2	55083	FEDERAL HOME LO	DAN MTG CORP	12/04/2020	3,000,000.00	2,887,549.83	2,999,249.25	0.250	AA	0.279	278	12/04/2023
3137EAEQ8	55767	FEDERAL HOME LO	DAN MTG CORP	06/07/2022	5,000,000.00	4,969,862.15	4,987,862.22	0.375	AA	2.155	50	04/20/2023
3137EAES4	55779	FEDERAL HOME LO	DAN MTG CORP	06/15/2022	5,000,000.00	4,922,116.65	4,955,291.92	0.250	AA	3.073	117	06/26/2023
3137EAEQ8	55801	FEDERAL HOME LO	DAN MTG CORP	07/06/2022	6,536,000.00	6,496,603.80	6,514,461.12	0.375	AA	2.801	50	04/20/2023
3137EAES4	55807	FEDERAL HOME LO	DAN MTG CORP	07/08/2022	5,000,000.00	4,922,116.65	4,957,469.83	0.250	AA	2.930	117	06/26/2023
3137EAEN5	55816	FEDERAL HOME LO	DAN MTG CORP	08/02/2022	5,000,000.00	4,965,042.05	4,996,294.56	2.750	AA	2.959	110	06/19/2023
3137EAEQ8	55818	FEDERAL HOME LO	DAN MTG CORP	08/04/2022	5,000,000.00	4,969,862.15	4,982,084.38	0.375	AA	3.014	50	04/20/2023
3137EAEV7	55948	FEDERAL HOME LO	DAN MTG CORP	12/16/2022	4,892,000.00	4,777,587.96	4,788,307.76	0.250	AA	4.720	176	08/24/2023
3135G04Z3	55475	FEDERAL NATIONA	L MORTGAGE	10/20/2021	3,000,000.00	2,726,169.39	2,975,185.29	0.500	AA	0.855	839	06/17/2025
3135G06G3	55527	FEDERAL NATIONA	IL MORTGAGE	12/08/2021	3,000,000.00	2,689,341.75	2,943,911.67	0.500	AA	1.199	982	11/07/2025
	5	Subtotal and Average	310,715,525.67		311,537,000.00	304,372,169.07	310,789,296.48			2.359	280	
Commercial Pa	per - Discount											
62479MQL0	55965	MUFG BANK LTD/N	Υ	12/21/2022	5,000,000.00	4,987,360.00	4,942,644.44	4.640	A-1	4.759	19	03/20/2023
62479MQL0	55997	MUFG BANK LTD/N	Υ	01/19/2023	5,000,000.00	4,987,360.00	4,962,083.33	4.550	A-1	4.648	19	03/20/2023
	\$	Subtotal and Average	13,448,343.84	_	10,000,000.00	9,974,720.00	9,904,727.77	_		4.704	19	
		Total and Average	1,960,259,117.87		1,961,360,333.33	1,910,290,441.64	1,941,339,189.87			3.316	272	

City Pool Portfolio Portfolio Management Portfolio Details - Cash February 28, 2023

CUSIP	Investment #	Issuer	Average Balance	Purchase Date	Par Value	Market Value	Book Value	Stated Rate	S&P	YTM Day 360 Mat		
			Dalance	2410				Rate				
	Ave	Average Balance		Accrued Interest	at Purchase	120,740.98	120,740.98				0	
				Subtotal		120,740.98	120,740.98					
	Total Cash and	Investments	1,960,259,117.86		1,961,360,333.33	1,910,411,182.62	1,941,459,930.85			3.316	272	





City Pool Portfolio Aging Report By Maturity Date As of March 1, 2023

				Maturity Par Value	Percent of Portfolio	Current Book Value	Current Market Value
Aging Interval: 0 days	(03/01/2023 - 03/01/2023)	3 Maturities	0 Payments	340,000,000.00	17.33%	340,000,000.00	338,604,194.35
Aging Interval: 1 - 30 days	(03/02/2023 - 03/31/2023)	28 Maturities	0 Payments	138,000,000.00	7.04%	136,188,642.19	137,700,065.17
Aging Interval: 31 - 90 days	(04/01/2023 - 05/30/2023)	52 Maturities	0 Payments	250,145,000.00	12.75%	246,982,293.34	248,207,608.46
Aging Interval: 91 - 180 days	(05/31/2023 - 08/28/2023)	74 Maturities	0 Payments	384,892,000.00	19.62%	376,960,852.27	378,656,342.47
Aging Interval: 181 - 360 days	(08/29/2023 - 02/24/2024)	93 Maturities	0 Payments	413,540,000.00	21.08%	406,736,396.84	404,045,576.93
Aging Interval: 361 - 1080 days	(02/25/2024 - 02/13/2026)	88 Maturities	0 Payments	301,308,333.33	15.36%	301,026,454.92	284,137,496.13
Aging Interval: 1081 days and after	r (02/14/2026 -)	43 Maturities	0 Payments	133,475,000.00	6.81%	133,444,550.31	118,939,158.13
		Total for 381 Investments	0 Payments		100.00	1,941,339,189.87	1,910,290,441.64





City Pool Portfolio Portfolio Management Portfolio Summary January 31, 2023

Investments	Par	Market	Book	% of	_	Days to	YTM	YTM
	Value	Value	Value	Portfolio	Term	Maturity	360 Equiv.	365 Equiv.
Federal Agency Issues - Coupon	556,683,333.33	530,583,438.58	556,441,468.83	28.55	1,078	642	1.944	1.971
Federal Agency Issues - Discount	674,000,000.00	662,999,607.27	657,879,297.70	33.76	218	125	4.199	4.258
Money Market	310,000,000.00	310,000,000.00	310,000,000.00	15.91	1	1	4.128	4.185
Local Agency Investment Funds	75,000,000.00	73,604,194.35	75,000,000.00	3.85	1	1	2.392	2.425
Corporate Bonds	4,000,000.00	3,776,244.16	3,997,815.44	0.21	1,096	503	0.533	0.540
Negotiable CD's	20,000,000.00	19,961,745.00	20,000,000.00	1.03	235	65	3.722	3.774
Federal Agency Issues-Coupon/Bullet	311,537,000.00	304,707,078.46	310,645,853.28	15.94	604	308	2.359	2.392
Commercial Paper - Discount	15,000,000.00	14,926,800.00	14,865,790.27	0.76	71	38	4.651	4.716
Investments	1,966,220,333.33	1,920,559,107.82	1,948,830,225.52	100.00%	483	277	3.172	3.216
Cash and Accrued Interest								
Accrued Interest at Purchase		124,545.87	124,545.87					
Subtotal		124,545.87	124,545.87					
Total Cash and Investments	1,966,220,333.33	1,920,683,653.69	1,948,954,771.39		483	277	3.172	3.216
Total Earnings	January 31 Month Ending	Fiscal Year To D)ate					
Current Year	5,154,473.70	22,124,45	54.66					
Average Daily Balance	1,945,626,044.93	1,807,570,91	12.52					
Average bully bulling								

Treasury Bureau, Finance Department

Portfolio POOL AP

Run Date: 05/23/2023 - 07:46

PM (PRF_PM1) 7.3.11 Report Ver. 7.3.11

City Pool Portfolio Portfolio Management Portfolio Details - Investments January 31, 2023

CUSIP	Investment #	lanuar	Average Balance	Purchase Date	Par Value	Market Value	Book Value	Stated Rate	S&P		Days to Naturity	Maturity Date
Federal Agency	/ Issues - Coupon		Dalatice	Date				Nate	Jul	300 11	iaturity	Date
3133EKUA2	54315	FEDERAL FARM CREDIT BANI	K	07/01/2019	3,000,000.00	3,000,000.00	3,000,000.00	1.850	AA	1.836	0	02/01/2023
3133ELK37	54880	FEDERAL FARM CREDIT BANI	K	06/16/2020	3,000,000.00	2,764,190.85	3,000,000.00	0.780	AA	0.769	866	06/16/2025
3133EMKG6	55112	FEDERAL FARM CREDIT BANI	K	12/17/2020	5,000,000.00	4,912,936.90	4,999,850.78	0.200	AA	0.205	134	06/15/2023
3133EMTD4	55215	FEDERAL FARM CREDIT BANI	K	03/15/2021	3,000,000.00	2,856,801.81	2,998,877.78	0.370	AA	0.398	408	03/15/2024
3133EMTQ5	55218	FEDERAL FARM CREDIT BANI	K	03/17/2021	3,000,000.00	2,778,863.91	3,000,000.00	0.700	AA	0.690	775	03/17/2025
3133EMTQ5	55220	FEDERAL FARM CREDIT BANI	K	03/18/2021	3,000,000.00	2,778,863.91	3,000,000.00	0.700	AA	0.690	775	03/17/2025
3133EMUK6	55231	FEDERAL FARM CREDIT BANI	K	03/25/2021	3,000,000.00	2,725,048.17	3,000,000.00	1.050	AA	1.036	1,148	03/25/2026
3133EMUK6	55233	FEDERAL FARM CREDIT BANI	K	03/25/2021	3,000,000.00	2,725,048.17	3,000,000.00	1.050	AA	1.036	1,148	03/25/2026
3133EMUK6	55234	FEDERAL FARM CREDIT BANI	K	03/25/2021	3,000,000.00	2,725,048.17	3,000,000.00	1.050	AA	1.036	1,148	03/25/2026
3133EMUK6	55235	FEDERAL FARM CREDIT BANI	K	03/25/2021	3,000,000.00	2,725,048.17	3,000,000.00	1.050	AA	1.036	1,148	03/25/2026
3133EMWH1	55280	FEDERAL FARM CREDIT BANI	K	04/21/2021	3,000,000.00	2,772,360.78	3,000,000.00	0.710	AA	0.700	810	04/21/2025
3133EMYW6	55316	FEDERAL FARM CREDIT BANI	K	05/13/2021	3,000,000.00	2,892,184.05	3,000,000.00	0.230	AA	0.227	285	11/13/2023
3133EMZP0	55322	FEDERAL FARM CREDIT BANI	K	05/18/2021	3,000,000.00	2,958,399.90	2,999,621.04	0.140	AA	0.180	106	05/18/2023
3133EMZP0	55323	FEDERAL FARM CREDIT BANI	K	05/18/2021	3,000,000.00	2,958,399.90	2,999,621.04	0.140	AA	0.180	106	05/18/2023
3133EMZP0	55324	FEDERAL FARM CREDIT BANI	K	05/18/2021	3,000,000.00	2,958,399.90	2,999,643.33	0.140	AA	0.178	106	05/18/2023
3133EMZW5	55327	FEDERAL FARM CREDIT BANI	K	05/19/2021	3,000,000.00	2,768,156.07	3,000,000.00	0.730	AA	0.720	838	05/19/2025
3133EM4S8	55426	FEDERAL FARM CREDIT BANI	K	09/15/2021	5,000,000.00	4,460,232.35	4,996,383.16	0.870	AA	0.878	1,315	09/08/2026
3133EM6E7	55444	FEDERAL FARM CREDIT BANI	K	09/28/2021	3,000,000.00	2,679,413.28	3,000,000.00	0.940	AA	0.927	1,335	09/28/2026
3133ENEM8	55511	FEDERAL FARM CREDIT BANI	K	11/29/2021	3,000,000.00	2,726,497.62	3,000,000.00	1.430	AA	1.410	1,391	11/23/2026
3133ENFN5	55532	FEDERAL FARM CREDIT BANI	K	12/09/2021	3,000,000.00	2,736,666.69	3,000,000.00	1.540	AA	1.519	1,398	11/30/2026
3133ENQX1	55643	FEDERAL FARM CREDIT BANI	K	03/08/2022	3,000,000.00	2,900,183.10	3,000,000.00	1.670	AA	1.647	401	03/08/2024
3133ENWL0	55738	FEDERAL FARM CREDIT BANI	K	05/16/2022	3,000,000.00	2,930,793.72	3,000,000.00	2.920	AA	2.880	470	05/16/2024
3133EMPH9	55796	FEDERAL FARM CREDIT BANI	K	06/28/2022	4,860,000.00	4,858,807.40	4,859,346.38	0.125	AA	2.545	2	02/03/2023
3133EN3R9	55928	FEDERAL FARM CREDIT BANI	K	12/07/2022	5,000,000.00	4,990,833.40	5,000,000.00	5.000	AA	4.932	309	12/07/2023
3133EN3R9	55929	FEDERAL FARM CREDIT BANI	K	12/07/2022	5,000,000.00	4,990,833.40	5,000,000.00	5.000	AA	4.932	309	12/07/2023
3133ENY87	55901	FEDERAL FARM CREDIT BANI	K	11/09/2022	5,000,000.00	4,992,307.95	5,000,000.00	5.050	AA	4.981	281	11/09/2023
3133ENY87	55902	FEDERAL FARM CREDIT BANI	K	11/09/2022	5,000,000.00	4,992,307.95	5,000,000.00	5.050	AA	4.981	281	11/09/2023
3133ENZ86	55904	FEDERAL FARM CREDIT BANI	K	11/14/2022	5,000,000.00	4,991,147.70	5,000,000.00	5.570	AA	5.494	1,017	11/14/2025
3133EN2G4	55908	FEDERAL FARM CREDIT BANI	K	11/16/2022	5,000,000.00	4,990,365.05	5,000,000.00	5.600	AA	5.523	1,384	11/16/2026
3133ENZ94	55911	FEDERAL FARM CREDIT BANI	K	11/18/2022	5,000,000.00	5,012,658.55	4,995,237.36	4.500	AA	4.494	656	11/18/2024
3133EN6X3	56009	FEDERAL FARM CREDIT BANI	K	01/24/2023	5,000,000.00	4,997,084.20	5,000,000.00	4.880	AA	4.813	357	01/24/2024
3130AJ7E3	54702	FEDERAL HOME LOAN BANK		02/21/2020	2,000,000.00	1,996,820.84	1,999,945.28	1.375	AA	1.418	16	02/17/2023
3130AJPT0	54881	FEDERAL HOME LOAN BANK		06/16/2020	1,333,333.33	1,227,936.68	1,333,333.33	0.760	AA	0.750	866	06/16/2025
3130AKMD5	55159	FEDERAL HOME LOAN BANK		01/27/2021	3,000,000.00	2,691,724.53	3,000,000.00	0.500	AA	0.493	1,090	01/26/2026
3130AKU61	55160	FEDERAL HOME LOAN BANK		01/27/2021	3,000,000.00	2,705,487.03	3,000,000.00	0.750	AA	0.602	1,091	01/27/2026

Portfolio POOL AP

PM (PRF_PM2) 7.3.11

City Pool Portfolio Portfolio Management Portfolio Details - Investments January 31, 2023

CUSIP	Investment #	Issuer	Average Balance	Purchase Date	Par Value	Market Value	Book Value	Stated Rate	S&P	YTM [Days to laturity	Maturity Date
Federal Agency	Issues - Coupon		Balarice	Dute				Nate		300 11	iaturity	Date
3130AKN69	55163	FEDERAL HOME LOAN BANK		01/28/2021	3,000,000.00	2,691,326.37	3,000,000.00	0.500	AA	0.493	1,092	01/28/2026
3130AKU53	55164	FEDERAL HOME LOAN BANK		01/28/2021	3,000,000.00	2,692,961.88	3,000,000.00	0.520	AA	0.513	1,092	01/28/2026
3130AKPQ3	55165	FEDERAL HOME LOAN BANK		01/28/2021	3,000,000.00	2,697,940.47	3,000,000.00	0.580	AA	0.572	1,092	01/28/2026
3130AKTT3	55166	FEDERAL HOME LOAN BANK		01/29/2021	3,000,000.00	2,711,198.43	3,000,000.00	0.500	AA	0.434		01/29/2026
3130AKVY9	55167	FEDERAL HOME LOAN BANK		01/29/2021	3,000,000.00	2,692,753.92	3,000,000.00	0.520	AA	0.513	1,093	01/29/2026
3130AKXQ4	55183	FEDERAL HOME LOAN BANK		02/12/2021	3,000,000.00	2,690,261.31	3,000,000.00	0.600	AA	0.592	1,107	02/12/2026
3130AL3S1	55187	FEDERAL HOME LOAN BANK		02/17/2021	3,000,000.00	2,691,216.30	2,999,817.33	0.625	AA	0.618	1,112	02/17/2026
3130AKVV5	55190	FEDERAL HOME LOAN BANK		02/18/2021	3,000,000.00	2,680,535.10	3,000,000.00	0.500	AA	0.493	1,113	02/18/2026
3130AL7G3	55193	FEDERAL HOME LOAN BANK		02/23/2021	3,000,000.00	2,687,818.35	3,000,000.00	0.600	AA	0.592	1,118	02/23/2026
3130ALCV4	55195	FEDERAL HOME LOAN BANK		02/24/2021	3,000,000.00	2,700,285.45	3,000,000.00	0.750	AA	0.740	1,119	02/24/2026
3130ALCV4	55196	FEDERAL HOME LOAN BANK		02/24/2021	3,000,000.00	2,700,285.45	3,000,000.00	0.750	AA	0.740	1,119	02/24/2026
3130AL5X8	55197	FEDERAL HOME LOAN BANK		02/24/2021	3,000,000.00	2,691,824.25	3,000,000.00	0.650	AA	0.641	1,119	02/24/2026
3130AL5X8	55198	FEDERAL HOME LOAN BANK		02/24/2021	3,000,000.00	2,691,824.25	3,000,000.00	0.650	AA	0.641	1,119	02/24/2026
3130AL6J8	55199	FEDERAL HOME LOAN BANK		02/24/2021	3,000,000.00	2,689,706.52	3,000,000.00	0.625	AA	0.616	1,119	02/24/2026
3130ALBM5	55200	FEDERAL HOME LOAN BANK		02/24/2021	3,000,000.00	2,689,706.52	3,000,000.00	0.625	AA	0.616	1,119	02/24/2026
3130AKXX9	55201	FEDERAL HOME LOAN BANK		02/25/2021	3,000,000.00	2,704,554.84	3,000,000.00	0.500	AA	0.493	1,120	02/25/2026
3130AKZ25	55207	FEDERAL HOME LOAN BANK		02/26/2021	3,000,000.00	2,691,372.33	3,000,000.00	0.650	AA	0.641	1,121	02/26/2026
3130ALHY3	55209	FEDERAL HOME LOAN BANK		03/09/2021	3,000,000.00	2,744,834.10	3,000,000.00	1.000	AA	0.848	1,132	03/09/2026
3130ALRN6	55223	FEDERAL HOME LOAN BANK		03/23/2021	3,000,000.00	2,714,221.41	3,000,000.00	0.920	AA	0.907	1,146	03/23/2026
3130ALGJ7	55224	FEDERAL HOME LOAN BANK		03/23/2021	2,925,000.00	2,653,087.03	2,925,000.00	1.000	AA	0.986	1,146	03/23/2026
3130ALTS3	55242	FEDERAL HOME LOAN BANK		03/30/2021	3,000,000.00	2,852,200.68	3,000,000.00	0.350	AA	0.345	421	03/28/2024
3130ALNZ3	55243	FEDERAL HOME LOAN BANK		03/30/2021	3,000,000.00	2,807,622.00	3,000,000.00	0.550	AA	0.542	607	09/30/2024
3130ALXV1	55286	FEDERAL HOME LOAN BANK		04/22/2021	3,000,000.00	2,723,189.91	3,000,000.00	1.100	AA	1.085	1,176	04/22/2026
3130ALYM0	55292	FEDERAL HOME LOAN BANK		04/28/2021	2,500,000.00	2,275,863.83	2,499,189.58	0.550	AA	0.552	1,182	04/28/2026
3130ALZQ0	55294	FEDERAL HOME LOAN BANK		04/28/2021	3,000,000.00	2,743,653.09	3,000,000.00	1.250	AA	1.011	1,182	04/28/2026
3130AM2J0	55295	FEDERAL HOME LOAN BANK		04/28/2021	3,000,000.00	2,717,729.64	3,000,000.00	1.050	AA	1.036	1,182	04/28/2026
3130ALZS6	55296	FEDERAL HOME LOAN BANK		04/28/2021	3,000,000.00	2,804,549.76	3,000,000.00	0.625	AA	0.616	635	10/28/2024
3130AM2V3	55297	FEDERAL HOME LOAN BANK		04/29/2021	3,000,000.00	2,791,153.83	3,000,000.00	0.700	AA	0.690	818	04/29/2025
3130AM4L3	55298	FEDERAL HOME LOAN BANK		04/29/2021	3,000,000.00	2,758,103.28	3,000,000.00	1.250	AA	1.085	1,183	04/29/2026
3130ALZC1	55299	FEDERAL HOME LOAN BANK		04/29/2021	3,000,000.00	2,843,890.23	3,000,000.00	0.400	AA	0.395	453	04/29/2024
3130AMK92	55339	FEDERAL HOME LOAN BANK		05/26/2021	3,000,000.00	2,794,866.27	3,000,000.00	0.550	AA	0.542	664	11/26/2024
3130AMG63	55340	FEDERAL HOME LOAN BANK		05/26/2021	3,000,000.00	2,731,187.58	3,000,000.00	0.500	AA	0.493	1,210	05/26/2026
3130AMNM0	55343	FEDERAL HOME LOAN BANK		05/27/2021	3,000,000.00	2,727,573.60	3,000,000.00	1.050	AA	0.927	1,211	05/27/2026
3130AMYQ9	55375	FEDERAL HOME LOAN BANK		06/30/2021	3,000,000.00	2,729,246.52	3,000,000.00	1.050	AA	0.952	1,245	06/30/2026
3130AMXH0	55376	FEDERAL HOME LOAN BANK		06/30/2021	3,000,000.00	2,790,253.08	2,999,179.76	0.600	AA	0.606	698	12/30/2024

Portfolio POOL AP

City Pool Portfolio Portfolio Management Portfolio Details - Investments January 31, 2023

CUSIP	Investment #	Issuer	Average Balance	Purchase Date	Par Value	Market Value	Book Value	Stated Rate	S&P		Days to	Maturity Date
Federal Agency	Issues - Coupon		Bulanoo					rato			,	
3130AMTQ5	55379	FEDERAL HOME LOAN BANK	(06/30/2021	3,000,000.00	2,784,816.15	3,000,000.00	0.500	AA	0.493	698	12/30/2024
3130ANAJ9	55386	FEDERAL HOME LOAN BANK		07/27/2021	3,000,000.00	2,695,589.97	3,000,000.00	1.000	AA	0.986	1,272	07/27/2026
3130ANEJ5	55388	FEDERAL HOME LOAN BANK		07/28/2021	3,200,000.00	2,962,601.31	3,200,000.00	0.520	AA	0.513	727	01/28/2025
3130ANM49	55409	FEDERAL HOME LOAN BANK		08/24/2021	3,000,000.00	2,835,947.34	3,000,000.00	0.400	AA	0.395	478	05/24/2024
3130ANND8	55410	FEDERAL HOME LOAN BANK		08/26/2021	3,000,000.00	2,693,626.80	3,000,000.00	1.050	AA	1.036	1,302	08/26/2026
3130ANJE1	55411	FEDERAL HOME LOAN BANK		08/26/2021	3,650,000.00	3,293,574.65	3,646,742.88	0.650	AA	0.666	1,302	08/26/2026
3130AP4F9	55439	FEDERAL HOME LOAN BANK		09/27/2021	3,000,000.00	2,768,595.21	3,000,000.00	0.570	AA	0.562	785	03/27/2025
3130AP3M5	55442	FEDERAL HOME LOAN BANK		09/28/2021	3,000,000.00	2,760,355.98	3,000,000.00	0.550	AA	0.542	786	03/28/2025
3130APCH6	55445	FEDERAL HOME LOAN BANK		09/29/2021	3,000,000.00	2,697,513.24	3,000,000.00	1.125	AA	1.110	1,336	09/29/2026
3130APCH6	55446	FEDERAL HOME LOAN BANK		09/29/2021	3,000,000.00	2,697,513.24	3,000,000.00	1.125	AA	1.110	1,336	09/29/2026
3130APDL6	55447	FEDERAL HOME LOAN BANK		09/30/2021	3,000,000.00	2,762,668.83	3,000,000.00	0.800	AA	0.789	880	06/30/2025
3130AP2Y0	55448	FEDERAL HOME LOAN BANK		09/30/2021	3,000,000.00	2,784,825.54	3,000,000.00	0.500	AA	0.493	698	12/30/2024
3130ANYR5	55449	FEDERAL HOME LOAN BANK		09/30/2021	3,000,000.00	2,680,122.87	3,000,000.00	0.950	AA	0.937	1,337	09/30/2026
3130ANYN4	55450	FEDERAL HOME LOAN BANK		09/30/2021	3,000,000.00	2,685,088.50	3,000,000.00	1.000	AA	0.986	1,337	09/30/2026
3130AP6V2	55451	FEDERAL HOME LOAN BANK		09/30/2021	3,000,000.00	2,690,050.65	3,000,000.00	1.050	AA	1.036	1,337	09/30/2026
3130APDV4	55463	FEDERAL HOME LOAN BANK		10/07/2021	3,000,000.00	2,810,516.13	3,000,000.00	0.650	AA	0.641	614	10/07/2024
3130APHJ7	55478	FEDERAL HOME LOAN BANK		10/28/2021	3,000,000.00	2,742,560.28	2,997,755.00	1.625	AA	1.372	1,365	10/28/2026
3130APDQ5	55479	FEDERAL HOME LOAN BANK		10/28/2021	3,000,000.00	2,705,717.31	3,000,000.00	1.250	AA	1.233	1,365	10/28/2026
3130APDQ5	55480	FEDERAL HOME LOAN BANK		10/28/2021	3,400,000.00	3,066,479.62	3,400,000.00	1.250	AA	1.233	1,365	10/28/2026
3130APJM8	55481	FEDERAL HOME LOAN BANK		10/28/2021	3,000,000.00	2,777,851.65	3,000,000.00	0.820	AA	0.809	817	04/28/2025
3130APKX2	55482	FEDERAL HOME LOAN BANK		10/28/2021	3,000,000.00	2,812,722.60	3,000,000.00	0.790	AA	0.779	635	10/28/2024
3130APRU1	55495	FEDERAL HOME LOAN BANK		11/16/2021	3,000,000.00	2,838,433.20	3,000,000.00	1.000	AA	0.986	562	08/16/2024
3130APLJ2	55500	FEDERAL HOME LOAN BANK		11/17/2021	3,000,000.00	2,897,025.93	3,000,000.00	0.500	AA	0.493	289	11/17/2023
3130APWH4	55509	FEDERAL HOME LOAN BANK		11/24/2021	3,000,000.00	2,901,270.51	3,000,000.00	0.750	AA	0.740	294	11/22/2023
3130APXH3	55510	FEDERAL HOME LOAN BANK		11/29/2021	3,000,000.00	2,901,057.36	3,000,000.00	0.800	AA	0.789	299	11/27/2023
3130AQ3B7	55512	FEDERAL HOME LOAN BANK		11/30/2021	3,000,000.00	2,816,299.05	3,000,000.00	1.000	AA	0.986	663	11/25/2024
3130AQ3C5	55513	FEDERAL HOME LOAN BANK		11/30/2021	3,000,000.00	2,836,026.78	3,000,000.00	1.000	AA	0.986	574	08/28/2024
3130AQAH6	55557	FEDERAL HOME LOAN BANK		12/28/2021	3,000,000.00	2,850,012.48	3,000,000.00	1.000	AA	0.986	513	06/28/2024
3130AQ7C1	55564	FEDERAL HOME LOAN BANK		12/30/2021	5,000,000.00	4,909,113.70	5,000,000.00	0.500	AA	0.494	149	06/30/2023
3130AQTZ6	55620	FEDERAL HOME LOAN BANK		02/22/2022	2,000,000.00	1,944,594.42	2,000,000.00	1.500	AA	1.523	386	02/22/2024
3130AQTZ6	55621	FEDERAL HOME LOAN BANK		02/22/2022	3,000,000.00	2,916,891.63	3,000,000.00	1.500	AA	1.208	386	02/22/2024
3130AQY49	55627	FEDERAL HOME LOAN BANK		02/28/2022	3,000,000.00	2,857,253.22	3,000,000.00	2.000	AA	1.973	757	02/27/2025
3130AQWQ2	55628	FEDERAL HOME LOAN BANK		02/28/2022	3,000,000.00	2,874,856.20	3,000,000.00	1.450	AA	1.430	482	05/28/2024
3130AQT52	55629	FEDERAL HOME LOAN BANK		02/28/2022	3,025,000.00	2,912,920.33	3,025,000.00	1.250	AA	1.233	392	02/28/2024
3130AQT52	55630	FEDERAL HOME LOAN BANK		02/28/2022	3,000,000.00	2,888,846.61	3,000,000.00	1.250	AA	1.233	392	02/28/2024

Portfolio POOL AP

City Pool Portfolio Portfolio Management Portfolio Details - Investments January 31, 2023

CUSIP	Investment #	laavar	verage Pu alance	ırchase Date	Par Value	Market Value	Book Value	Stated Rate	S&P		Days to laturity	Maturity Date
Federal Agency	Issues - Coupon											
3130ARBN0	55660	FEDERAL HOME LOAN BANK	03	3/21/2022	5,000,000.00	4,976,615.85	5,000,000.00	1.300	AA	1.282	48	03/21/2023
3130ARPP0	55685	FEDERAL HOME LOAN BANK	04	/14/2022	5,000,000.00	4,979,125.70	5,000,000.00	2.450	AA	1.886	72	04/14/2023
3130ARNY3	55707	FEDERAL HOME LOAN BANK	04	/27/2022	5,000,000.00	4,933,178.75	5,000,000.00	3.000	AA	2.466	268	10/27/2023
3130ARNY3	55708	FEDERAL HOME LOAN BANK	04	/27/2022	3,000,000.00	2,959,907.25	3,000,000.00	3.000	AA	2.460	268	10/27/2023
3130ARP96	55710	FEDERAL HOME LOAN BANK	04	/28/2022	3,000,000.00	2,908,085.28	3,000,000.00	3.000	AA	2.959	817	04/28/2025
3130ARRU7	55711	FEDERAL HOME LOAN BANK	04	/28/2022	5,000,000.00	4,979,959.00	5,000,000.00	3.000	AA	2.096	86	04/28/2023
3130ARPX3	55714	FEDERAL HOME LOAN BANK	04	/29/2022	3,500,000.00	3,411,141.20	3,500,000.00	2.625	AA	2.578	450	04/26/2024
3130AJ7E3	55729	FEDERAL HOME LOAN BANK	05	/10/2022	5,000,000.00	4,992,052.10	4,999,053.06	1.375	AA	1.780	16	02/17/2023
3130ARWD9	55736	FEDERAL HOME LOAN BANK	05	/16/2022	2,965,000.00	2,899,542.02	2,965,000.00	2.650	AA	2.615	380	02/16/2024
3130ARYU9	55748	FEDERAL HOME LOAN BANK	05	/23/2022	5,000,000.00	4,905,344.45	5,000,000.00	3.000	AA	2.960	387	02/23/2024
3130ARWG2	55751	FEDERAL HOME LOAN BANK	05	/25/2022	3,000,000.00	2,974,138.41	3,000,000.00	2.125	AA	2.096	113	05/25/2023
3130AS6R5	55752	FEDERAL HOME LOAN BANK	05	/26/2022	5,000,000.00	4,960,305.10	5,000,000.00	2.800	AA	2.411	135	06/16/2023
3130ASBS7	55756	FEDERAL HOME LOAN BANK	06	/02/2022	5,000,000.00	4,944,198.50	5,000,000.00	2.250	AA	2.220	149	06/30/2023
3130ASC64	55762	FEDERAL HOME LOAN BANK	06	/06/2022	5,000,000.00	4,944,167.70	5,000,000.00	2.300	AA	2.269	152	07/03/2023
3130AS5F2	55768	FEDERAL HOME LOAN BANK	06	/08/2022	5,000,000.00	4,936,118.60	5,000,000.00	3.125	AA	2.729	310	12/08/2023
3130AS4V8	55771	FEDERAL HOME LOAN BANK	06	/09/2022	5,000,000.00	4,986,476.45	5,000,000.00	2.000	AA	1.974	36	03/09/2023
3130ASCC1	55790	FEDERAL HOME LOAN BANK	06	/23/2022	5,000,000.00	4,959,103.55	5,000,000.00	3.000	AA	2.466	142	06/23/2023
3130ASKB4	55799	FEDERAL HOME LOAN BANK	06	/29/2022	3,000,000.00	2,958,419.82	3,000,000.00	3.350	AA	3.304	331	12/29/2023
3130ASU72	55832	FEDERAL HOME LOAN BANK	30	3/24/2022	5,000,000.00	4,948,022.10	4,998,956.81	3.125	AA	3.120	204	08/24/2023
3130ASVM8	55836	FEDERAL HOME LOAN BANK	08	3/30/2022	5,000,000.00	4,993,708.10	5,000,000.00	3.000	AA	2.959	27	02/28/2023
3130ASVM8	55837	FEDERAL HOME LOAN BANK	08	3/30/2022	5,000,000.00	4,993,708.10	5,000,000.00	3.000	AA	2.959	27	02/28/2023
3130ATMQ7	55887	FEDERAL HOME LOAN BANK	10	/13/2022	5,000,000.00	4,978,879.75	5,000,000.00	4.390	AA	4.330	254	10/13/2023
3130ATMQ7	55888	FEDERAL HOME LOAN BANK	10	/13/2022	5,000,000.00	4,978,879.75	5,000,000.00	4.390	AA	4.330	254	10/13/2023
3130ATTY3	55895	FEDERAL HOME LOAN BANK	11	/02/2022	5,000,000.00	4,995,685.65	4,997,390.57	4.750	AA	4.756	274	11/02/2023
3130ATWD5	55905	FEDERAL HOME LOAN BANK	11	/15/2022	2,000,000.00	1,996,691.68	1,999,006.00	4.625	AA	4.626	287	11/15/2023
3130AUQT4	56005	FEDERAL HOME LOAN BANK	01	/30/2023	5,000,000.00	4,998,100.00	5,000,000.00	4.881	AA	4.828	212	09/01/2023
3130AUJ62	56007	FEDERAL HOME LOAN BANK	01	/30/2023	3,500,000.00	3,502,697.84	3,500,000.00	5.000	AA	4.932	359	01/26/2024
3130AUJ62	56008	FEDERAL HOME LOAN BANK	01	/30/2023	3,325,000.00	3,327,562.94	3,325,000.00	5.000	AA	4.932	359	01/26/2024
3130AUNX8	56023	FEDERAL HOME LOAN BANK	01	/25/2023	5,000,000.00	5,000,863.65	5,000,000.00	5.000	AA	4.935	385	02/21/2024
3130AUNX8	56024	FEDERAL HOME LOAN BANK	01	/25/2023	5,000,000.00	5,000,863.65	5,000,000.00	5.000	AA	4.935	385	02/21/2024
3134GVVX3	54848	FEDERAL HOME LOAN MTG CO)RP 05	5/28/2020	3,000,000.00	2,767,585.20	3,000,000.00	0.750	AA	0.740	847	05/28/2025
3134GWZG4	55039	FEDERAL HOME LOAN MTG CO)RP 10)/20/2020	3,000,000.00	2,725,696.38	3,000,000.00	0.600	AA	0.592	992	10/20/2025
3134GXEJ9	55073	FEDERAL HOME LOAN MTG CO)RP 11	/25/2020	3,000,000.00	2,714,410.05	3,000,000.00	0.640	AA	0.631	1,027	11/24/2025
3134GXFA7	55077	FEDERAL HOME LOAN MTG CO		/30/2020	3,000,000.00	2,714,808.39	3,000,000.00	0.650	AA	0.641	1,029	11/26/2025
3137EAEZ8	55666	FEDERAL HOME LOAN MTG CO)RP 03	3/23/2022	5,000,000.00	4,831,502.10	4,931,438.68	0.250	AA	2.056	278	11/06/2023

Portfolio POOL AP

City Pool Portfolio Portfolio Management Portfolio Details - Investments January 31, 2023

CUSIP	Investment #	Issuer	Average Balance	Purchase Date	Par Value	Market Value	Book Value	Stated Rate	S&P	YTM D 360 M	•	Maturity Date
Federal Agency	Issues - Coupon		Dalance	Dato				Nate	- Oui	000 1111	acarrey	Date
3137EAEZ8	55675	FEDERAL HOME LOAN	MTG CORP	04/06/2022	5,000,000.00	4,831,502.10	4,922,035.09	0.250	AA	2.309	278	11/06/2023
3134GXYF5	55798	FEDERAL HOME LOAN	MTG CORP	06/29/2022	5,000,000.00	4,900,173.45	5,000,000.00	3.000	AA	2.960	421	03/28/2024
3137EAER6	55806	FEDERAL HOME LOAN	MTG CORP	07/08/2022	5,000,000.00	4,943,784.30	4,967,194.95	0.375	AA	2.896	93	05/05/2023
3137EAER6	55817	FEDERAL HOME LOAN	MTG CORP	08/03/2022	5,000,000.00	4,943,784.30	4,966,581.62	0.375	AA	2.941	93	05/05/2023
3134GXR63	55834	FEDERAL HOME LOAN	MTG CORP	08/29/2022	5,000,000.00	4,921,572.40	5,000,000.00	4.050	AA	3.995	939	08/28/2025
3134GXS88	55838	FEDERAL HOME LOAN	MTG CORP	08/30/2022	5,000,000.00	4,926,148.85	5,000,000.00	4.000	AA	3.952	758	02/28/2025
3135G0V34	54049	FEDERAL NATIONAL M	ORTGAGE	02/08/2019	3,000,000.00	2,931,723.63	2,997,739.43	2.500	AA	2.544	369	02/05/2024
3135G04Q3	54838	FEDERAL NATIONAL M	ORTGAGE	05/22/2020	3,000,000.00	2,958,408.99	2,999,071.92	0.250	AA	0.346	110	05/22/2023
3136G4ZR7	54930	FEDERAL NATIONAL M	ORTGAGE	07/21/2020	3,000,000.00	2,751,550.68	3,000,000.00	0.700	AA	0.690	901	07/21/2025
3136G4G23	54944	FEDERAL NATIONAL M	ORTGAGE	07/30/2020	3,000,000.00	2,742,938.61	3,000,000.00		AA	0.592	909	07/29/2025
3136G4L84	54964	FEDERAL NATIONAL M	ORTGAGE	08/18/2020	3,000,000.00	2,737,159.62	3,000,000.00	0.570	AA	0.562	929	08/18/2025
3136G4H63	54968	FEDERAL NATIONAL M	ORTGAGE	08/19/2020	3,000,000.00	2,735,539.89	3,000,000.00	0.550	AA	0.542	930	08/19/2025
3136G42F9	54974	FEDERAL NATIONAL M	ORTGAGE	08/27/2020	3,000,000.00	2,739,290.61	2,998,456.67	0.625	AA	0.637	938	08/27/2025
3136G4W41	54975	FEDERAL NATIONAL M	ORTGAGE	08/27/2020	3,000,000.00	2,741,483.37	3,000,000.00	0.650	AA	0.641	936	08/25/2025
3135GADM0	55963	FEDERAL NATIONAL M	ORTGAGE	12/20/2022	5,000,000.00	4,986,724.45	5,000,000.00	5.000	AA	4.932	322	12/20/2023
3134GY4B5	55915	FREDDIE MAC		11/28/2022	5,000,000.00	4,981,514.50	5,000,000.00	5.000	AA	4.936	572	08/26/2024
3134GY3X8	55918	FREDDIE MAC		11/30/2022	2,500,000.00	2,495,902.80	2,500,000.00	5.100	AA	5.035	576	08/30/2024
3134GYEB4	56006	FREDDIE MAC		01/30/2023	5,000,000.00	5,012,702.00	5,000,000.00	5.000	AA	4.936	632	10/25/2024
	Subt	otal and Average	537,129,776.85	_	556,683,333.33	530,583,438.58	556,441,468.83	_		1.944	642	
Federal Agency	Issues - Discount											
313312DJ6	55664	Federal Farm Credit Disc	count	03/22/2022	5,000,000.00	4,968,950.15	4,921,423.61	1.550	AA	1.590	49	03/22/2023
313312DJ6	55665	Federal Farm Credit Disc	count	03/22/2022	5,000,000.00	4,968,950.15	4,921,423.61	1.550	AA	1.590	49	03/22/2023
313312CW8	55673	Federal Farm Credit Disc	count	04/06/2022	5,000,000.00	4,976,536.30	4,917,847.22	1.750	AA	1.797	37	03/10/2023
313312CK4	55791	Federal Farm Credit Disc	count	06/23/2022	5,000,000.00	4,983,820.40	4,906,625.00	2.700	AA	2.786	26	02/27/2023
313312CU2	55819	Federal Farm Credit Disc	count	08/04/2022	5,000,000.00	4,977,801.80	4,911,500.00	2.950	AA	3.058	35	03/08/2023
313312CU2	55820	Federal Farm Credit Disc	count	08/04/2022	5,000,000.00	4,977,801.80	4,911,500.00	2.950	AA	3.058	35	03/08/2023
313312GB0	55821	Federal Farm Credit Disc	count	08/05/2022	5,000,000.00	4,925,929.00	4,875,458.33	3.050	AA	3.163	114	05/26/2023
313312GF1	55829	Federal Farm Credit Disc	count	08/22/2022	5,000,000.00	4,923,350.05	4,876,281.94	3.170	AA	3.289	118	05/30/2023
313312LR9	55846	Federal Farm Credit Disc	count	09/13/2022	5,000,000.00	4,855,070.65	4,807,361.11	3.800	AA	3.968	224	09/13/2023
313312LR9	55847	Federal Farm Credit Disc	count	09/13/2022	5,000,000.00	4,855,070.65	4,807,361.11	3.800	AA	3.968	224	09/13/2023
313312HC7	55853	Federal Farm Credit Disc	count	09/15/2022	5,000,000.00	4,909,145.60	4,849,416.67	3.900	AA	4.045	139	06/20/2023
313312HC7	55854	Federal Farm Credit Disc	count	09/15/2022	5,000,000.00	4,909,145.60	4,849,416.67	3.900	AA	4.045	139	06/20/2023
313312FA3	55897	Federal Farm Credit Disc	count	11/02/2022	5,000,000.00	4,942,078.15	4,887,750.00	4.490	AA	4.593	89	05/01/2023
313312KV1	55898	Federal Farm Credit Disc	_	11/02/2022	5,000,000.00	4,867,408.15	4,810,708.33	4.620	AA	4.823		08/24/2023

Portfolio POOL AP

Run Date: 05/23/2023 - 07:46

PM (PRF_PM2) 7.3.11

City Pool Portfolio Portfolio Management Portfolio Details - Investments January 31, 2023

Federal Agency Issues - Discount	CUSIP	Investment #	lanuar	erage Purchase Iance Date	Par Value	Market Value	Book Value	Stated Rate	S&P	YTM D:	-	Maturity Date
33312IMEF 59917 Federal Farm Credit Discount 11/28/2022 5,000,000 0 4,816,285.50 4,785,972.22 4,600 AA 4,912 237 09/. 313312PG9 55942 Federal Farm Credit Discount 12/15/2022 5,000,000 0 4,816,285.50 4,785,972.22 4,600 AA 4,923 287 11// 313312PG9 5994 Federal Farm Credit Discount 12/15/2022 5,000,000 0 4,816,285.50 4,785,972.22 4,600 AA 4,923 287 11// 313312PG9 5994 Federal Farm Credit Discount 12/15/2022 5,000,000 0 4,816,285.50 4,785,972.22 4,600 AA 4,923 287 11// 313312PG9 5,994 Federal Farm Credit Discount 12/16/2022 5,000,000 0 4,815,285.50 4,785,972.22 4,600 AA 4,923 287 11// 313312PG9 5,9953 Federal Farm Credit Discount 12/16/2022 5,000,000 0 4,815,485.60 4,785,382.80 4,600 AA 4,816 287 10// 313312PW 5,9953 Federal Farm Credit Discount 12/28/2022 5,000,000 0 4,825,900 0 4,767,722.22 4,600 AA 4,816 227 10// 313312PW 5,9977 Federal Farm Credit Discount 12/28/2022 5,000,000 0 4,825,900 0 4,767,722.22 4,600 AA 4,816 227 10// 313312PW 5,9978 Federal Farm Credit Discount 12/28/2022 5,000,000 0 4,867,74.50 4,841,333.33 4,670 AA 4,816 207 50// 313312PW 5,9979 Federal Farm Credit Discount 0,1112/2023 5,000,000 0 4,897,64.60 4,881,333.33 4,670 AA 4,901 228 11// 313312PW 5,9989 Federal Farm Credit Discount 0,1112/2023 5,000,000 0 4,897,64.60 4,801,32.53 4,690 AA 4,901 228 11// 313312PW 5,9989 Federal Farm Credit Discount 0,1112/2023 5,000,000 0 4,897,64.60 4,881,62.78 AB 4,901,32.53 4,901 AB 4,901,32.53 4,901 AB 4,901,32.53 4,901 AB 4,901,32.53 4,901 AB 4,901,32.53 AB 4,901,3	Federal Agency	/ Issues - Discount	Ба	iance but				Nate	Jul	300 INC	iturity	Date
313312MET 59917 Federal Farm Credit Discount 1129/2022 5,000,000,00 4,816,285.50 4,785,972.22 4,60 AA 4,912 237 09/2 237 09/2 237 09/2 4,000,00 A,816,285.50 4,785,972.22 4,600 AA 4,223 287 11/1 313312PG9 5994 Federal Farm Credit Discount 12/15/2022 5,000,000,00 4,816,285.50 4,785,972.22 4,600 AA 4,823 287 11/1 313312PG9 59944 Federal Farm Credit Discount 12/16/2022 5,000,000,00 4,816,285.50 4,785,972.22 4,600 AA 4,823 287 11/1 133312PG9 5,996 Federal Farm Credit Discount 12/16/2022 5,000,000,00 4,887,946.00 4,883,898,946.0 4,867,972.22 4,60 AA 4,816 221 709 313312PG9 5997 Federal Farm Credit Discount 12/29/2022 5,000,000,00 4,886,778.20 4,844,333.33 4,670 AA 4,861 225 80 313312PG 5,997 Federal Farm Credit Discount 0,11228022 5,000,000,00 4,861,778.20 4,841,333.33 4,670<	313312PE4	55907	Federal Farm Credit Discount	11/15/2022	5,000,000.00	4,817,529.10	4,770,100.00	4.560	AA	4.789	285	11/13/2023
313312POP 55943 Federal Farm Credit Discount 12/15/2022 5,000,000.00 4,816,285.50 4,785,972.22 4,600 AA 4,823 287 11/2 313312POP 55944 Federal Farm Credit Discount 12/15/2022 5,000,000.00 4,816,285.50 4,785,972.22 4,600 AA 4,823 287 11/2 313312L/J 55953 Federal Farm Credit Discount 12/20/2022 5,000,000.00 4,825,980.00 4,945,388.99 4,600 AA 4,816 217 09/3 313312KWJ 55951 Federal Farm Credit Discount 12/20/2022 5,000,000.00 4,865,706.20 4,843,333.33 4,670 AA 4,801 250 66 AA 4,801 250 66 AA 4,801 250 66 AA 4,801 250 60 60 AA 4,801 250 AA 4,801 250 AB	313312ME7	55917	Federal Farm Credit Discount	11/29/2022	5,000,000.00		4,803,513.89		AA	4.912	237 (09/26/2023
31312PO 55944 Federal Farm Credit Discount 12/15/2022 5,000,000.00 4,815,309.20 4,845,388.89 4,600 AA 4,823 287 1717 31312ILVI 55953 Federal Farm Credit Discount 12/16/2022 5,000,000.00 4,875,476.40 4,845,582.50 4,600 AA 4,816 217 078 31312ILVI 55953 Federal Farm Credit Discount 12/20/2022 5,000,000.00 4,825,900.60 4,796,772.22 4,660 AA 4,816 217 078 31312ILVI 55956 Federal Farm Credit Discount 12/20/2022 5,000,000.00 4,865,776.20 4,844,333.33 4,670 AA 4,861 205 696 31312ILVI 55978 Federal Farm Credit Discount 12/28/2022 5,000,000.00 4,866,776.20 4,844,333.33 4,670 AA 4,861 205 696 31312ILVI 55989 Federal Farm Credit Discount 01/12/2023 5,000,000.00 4,867,76.20 4,841,333.33 4,670 AA 4,861 205 696 31312ILVI 55989 Federal Farm Credit Discount 01/12/2023 5,000,000.00 4,867,672.20 4,841,333.33 4,670 AA 4,861 205 696 31312ILVI 55989 Federal Farm Credit Discount 01/13/2023 5,000,000.00 4,897,640 4,845,852.78 4,843,841.67 4,650 AA 4,832 231 697	313312PG9	55942	Federal Farm Credit Discount	12/15/2022	5,000,000.00	4,816,285.50	4,785,972.22	4.600	AA	4.823	287 -	11/15/2023
33312KL3 55947 Federal Farm Credit Discount 12/19/2022 5,000,000.00 4,873,099.20 4,845,388.89 4,600 AA 4,787 195 067 313312L7 55953 Federal Farm Credit Discount 12/19/2022 5,000,000.00 4,859,476.40 4,882,525.00 4,602 AA 4,816 217 070 4,913,3172 4,600 4,914,333.31 4,670 AA 4,816 217 1071 4,914,3172 4,600 4,914,333.31 4,670 AA 4,816 205 086 4,814,333.33 4,670 AA 4,816 205 086 4,814,333.34 4,670 AA 4,816 205 086 4,814,333.34 4,670 AA 4,816 4,816 4,816 4,816 4,816 4,816 4,816 4,816 4,816 4,816 4,816	313312PG9	55943	Federal Farm Credit Discount	12/15/2022	5,000,000.00	4,816,285.50	4,785,972.22	4.600	AA	4.823	287 -	11/15/2023
133312L7 55953 Federal Farm Credit Discount 12/19/2022 5,000,000.00 4,859,476.40 4,832,525.00 4,620 AA 4,816 217 079 071 0	313312PG9	55944	Federal Farm Credit Discount	12/15/2022	5,000,000.00	4,816,285.50	4,785,972.22	4.600	AA	4.823	287 -	11/15/2023
313312NQ9 55961 Federal Farm Credit Discount 12/20/2022 5,000,000,00 4,825,900.60 4,796,772.22 4.660 AA 4.801 271 10.5	313312KL3	55947	Federal Farm Credit Discount	12/16/2022	5,000,000.00	4,873,099.20	4,845,388.89	4.600	AA	4.787	195 (08/15/2023
313312KW9 5597	313312LJ7	55953	Federal Farm Credit Discount	12/19/2022	5,000,000.00	4,859,476.40	4,832,525.00	4.620	AA	4.816	217 (09/06/2023
313312KW9 55978 Federal Farm Credit Discount 12/28/2022 5,000,000.00 4,866,776.20 4,844,333.33 4,670 AA 4,861 205 0.86 313312PE4 55987 Foderal Farm Credit Discount 01/13/2023 5,000,000.00 4,8817,529.10 4,801,326.39 4,690 AA 4,904 285 117 313312PR4 55899 FEDERAL FARM CREDIT BANK 10/13/2022 5,000,000.00 4,899,964.00 4,845,852.78 AA 4,383 160 AA 4,383 4,60 AA 4,383 160 AA 4,383 4,60 AA 4,383 160 AA 4,383 4,60 AA 4,383 160 AA 4,381 152 70 4,841 4,841 4,841 AA 4,381 152 70 180 AA 1,815 152 100 AA 1,815 140 AA 4,815 1 2/2 313384D2 55735 Federal Home Loan Discount 0,571/2022 5,000,000.00 4,935,612.15 4,894,8	313312NQ9	55961	Federal Farm Credit Discount	12/20/2022	5,000,000.00	4,825,900.60	4,796,772.22	4.660	AA	4.880	271 <i>°</i>	10/30/2023
313312PE4 55987 Federal Farm Credit Discount 01/12/2023 5,000,000.00 4,817,529.10 4,801,326.39 4,690 AA 4,904 285 11/3 313312LY4 55989 Federal Farm Credit Discount 01/13/2022 5,000,000.00 4,890,668.85 4,838,541.67 4,650 AA 4,832 231 09/3 313314LY4 55889 FEDERAL FARM CREDIT BANK 10/11/2022 5,000,000.00 4,899,64.00 4,848,585.78 AA 4,332 3160 07/3 313384LY5 55867 FEDERAL FARM CREDIT BANK 10/11/2022 5,000,000.00 4,999,362.60 4,931,250.00 1,800 AA 4,831 10 07/3 313384BJT 55718 Federal Home Loan Discount 05/03/2022 5,000,000.00 4,999,362.60 4,931,250.00 1,800 AA 1,851 1 02/3 313384LY3 55718 Federal Home Loan Discount 05/05/2022 5,000,000.00 4,991,602.00 4,918,479.17 1,950 AA 2,007 2,9 03/3 313384FLB 55735 Federal Home Loan Discount 05/05/2022 5,000,000.00 4,936,612.15 4,894,844.44 2,080 AA 2,143 3,9 05/3 313384FLB 55735 Federal Home Loan Discount 05/12/2022 5,000,000.00 4,935,616.15 4,894,844.44 2,080 AA 2,143 3,9 05/3 313384DQ9 55747 Federal Home Loan Discount 06/12/2022 5,000,000.00 4,967,686.90 4,895,350.00 2,760 AA 2,257 111 05/3 313384DQ9 55752 Federal Home Loan Discount 06/12/2022 5,000,000.00 4,967,686.90 4,895,350.00 2,760 AA 2,815 51 03/3 313384BX 5890 Federal Home Loan Discount 06/24/2022 5,000,000.00 4,967,686.90 4,895,350.00 2,760 AA 2,815 51 03/3 313384BX 5881 Federal Home Loan Discount 07/28/2022 5,000,000.00 4,993,255.5 4,923,336.11 2,800 AA 2,976 50 03/3 313384BX 5881 Federal Home Loan Discount 08/13/2022 5,000,000.00 4,993,255.5 4,903,336.11 2,800 AA 2,976 50 03/3 313384BX 5882 Federal Home Loan Discount 08/13/2022 5,000,000.00 4,993,255.5 4,905,266.67 2,940 AA 3,346 13/3 08/3 313384BX 5883 Federal Home Loan Discount 08/13/2022 5,000,000.00 4,994,598.05 4,995	313312KW9	55977	Federal Farm Credit Discount	12/28/2022	5,000,000.00	4,866,776.20	4,844,333.33	4.670	AA	4.861	205 (08/25/2023
313312LY4 55989 Federal Farm Credit Discount 01/13/2023 5,000,000.00 4,850,668.85 4,838,541.67 4.650 AA 4.832 231 09/3 313312HR4 55869 FEDERAL FARM CREDIT BANK 10/13/2022 5,000,000.00 4,899,964.00 4,845,027.08 4.165 AA 4.339 152 07/4 313314HR4 55869 FEDERAL HOME LOAN BANK 10/11/2022 5,000,000.00 4,899,362.60 4,931,250.00 1.800 AA 1.851 1 0/2 313384BJ7 55718 Federal Home Loan Discount 05/03/2022 5,000,000.00 4,999,362.60 4,918,479.17 1.900 AA 1.851 1 0/2 313384CN7 55718 Federal Home Loan Discount 05/05/2022 5,000,000.00 4,991,602.00 4,918,479.17 1.900 AA 2.181 1 0/2 313384CN7 5574 Federal Home Loan Discount 05/12/2022 5,000,000.00 4,927,864.15 4,890,800.00 2.10 AA 2.227 111 05/2 <t< td=""><td>313312KW9</td><td>55978</td><td>Federal Farm Credit Discount</td><td>12/28/2022</td><td>5,000,000.00</td><td>4,866,776.20</td><td>4,844,333.33</td><td>4.670</td><td>AA</td><td>4.861</td><td>205 (</td><td>08/25/2023</td></t<>	313312KW9	55978	Federal Farm Credit Discount	12/28/2022	5,000,000.00	4,866,776.20	4,844,333.33	4.670	AA	4.861	205 (08/25/2023
313312HR4 55869 FEDERAL FARM CREDIT BANK 10/13/2022 5,000,000.00 4,899,964.00 4,845,852.78 A. 4.389 152 07/333384Hz5 313384Hz5 55867 FEDERAL HOME LOAN BANK 10/11/2022 5,000,000.00 4,894,754.70 4,842,077.08 4,165 AA 4.333 160 07/333384BJ7 313384BJ7 55718 Federal Home Loan Discount 05/03/2022 5,000,000.00 4,999,362.60 4,931,250.00 1.800 AA 1.851 1 0/2 313384CN7 55718 Federal Home Loan Discount 05/03/2022 5,000,000.00 4,993,62.60 4,931,250.00 1.800 AA 1.851 1 0/2 313384CN7 55724 Federal Home Loan Discount 05/12/2022 5,000,000.00 4,935,612.15 4,894,844.44 2.80 AA 2.227 111 05/3 313384D0 55747 Federal Home Loan Discount 06/12/2022 5,000,000.00 4,967,686.90 4,895,350.00 2.600 AA 2.2767 A5 03/3 313384D0	313312PE4	55987	Federal Farm Credit Discount	01/12/2023	5,000,000.00	4,817,529.10	4,801,326.39	4.690	AA	4.904	285 -	11/13/2023
313384HZ5 55867 FEDERAL HOME LOAN BANK 10/11/2022 5,000,000.00 4,894,754.70 4,842,077.08 4.165 AA 4.333 160 07/7 313384BJ7 55717 Federal Home Loan Discount 05/03/2022 5,000,000.00 4,999,362.60 4,931,250.00 1.800 AA 1.851 1 02/8 313384BJ7 55718 Federal Home Loan Discount 05/03/2022 5,000,000.00 4,999,362.60 4,931,250.00 1.800 AA 1.851 1 02/8 313384FL8 55735 Federal Home Loan Discount 05/12/2022 5,000,000.00 4,935,612.15 4,894,884.44 2.080 AA 2.143 49 05/7 313384FV0 55747 Federal Home Loan Discount 05/12/2022 5,000,000.00 4,965,161.40 4,894,288.9 2.680 AA 2.767 50 03/3 313384DL0 55782 Federal Home Loan Discount 06/24/2022 5,000,000.00 4,967,686.90 4,895,350.00 2.760 AA 2,851 51 03/3	313312LY4	55989	Federal Farm Credit Discount	01/13/2023	5,000,000.00	4,850,668.85	4,838,541.67	4.650	AA	4.832	231 (09/20/2023
313384BJ7 55717 Federal Home Loan Discount 05/03/2022 5,000,000.00 4,999,362.60 4,931,250.00 1.800 AA 1.851 1 0.2/1 313384BJ7 55718 Federal Home Loan Discount 05/03/2022 5,000,000.00 4,999,362.60 4,931,250.00 1.800 AA 1.851 1 0.2/1 313384CN7 55724 Federal Home Loan Discount 05/05/2022 5,000,000.00 4,981,600.20 4,918,479.17 1.950 AA 2.01 9.07 9.07 9.07 9.07 1.05 AA 2.143 90 05 9.00 9.00 4,981,600.20 4,918,491.41 2.00 AA 2.143 90 05 9.00 9.00 4,993,612.15 4,894,848.44 2.00 AA 2.272 111 05/2 313384DD 55747 Federal Home Loan Discount 06/17/2022 5,000,000.00 4,967,686.90 4,894,288.89 2.680 AA 2.767 55 03/2 313384DD 55795 Federal Home Loan Discount 06/24/2022 5,000,000.00 </td <td>313312HR4</td> <td>55869</td> <td>FEDERAL FARM CREDIT BANK</td> <td>10/13/2022</td> <td>5,000,000.00</td> <td>4,899,964.00</td> <td>4,845,852.78</td> <td></td> <td>AA</td> <td>4.389</td> <td>152 (</td> <td>07/03/2023</td>	313312HR4	55869	FEDERAL FARM CREDIT BANK	10/13/2022	5,000,000.00	4,899,964.00	4,845,852.78		AA	4.389	152 (07/03/2023
313384BJ7 55718 Federal Home Loan Discount 05/03/2022 5,000,000.00 4,999,362.60 4,931,250.00 1.80 AA 1.851 1 02/3 313384CN7 55724 Federal Home Loan Discount 05/05/2022 5,000,000.00 4,981,600.20 4,918,479.17 1.950 AA 2.007 29 03/3 313384FL8 55735 Federal Home Loan Discount 05/12/2022 5,000,000.00 4,927,864.15 4,894,844.44 2.08 AA 2.143 99 05/3 313384DQ9 55782 Federal Home Loan Discount 06/17/2022 5,000,000.00 4,965,161.40 4,894,288.89 2.68 AA 2.767 55 03/3 313384DL0 55794 Federal Home Loan Discount 06/24/2022 5,000,000.00 4,967,686.90 4,895,350.00 2.760 AA 2.851 51 03/3 313384DL0 55795 Federal Home Loan Discount 07/25/2022 5,000,000.00 4,997,263.95 2.980 AA 2.966 A 2.966 A 2.966	313384HZ5	55867	FEDERAL HOME LOAN BANK	10/11/2022	5,000,000.00	4,894,754.70	4,842,077.08	4.165	AA	4.333	160 (07/11/2023
313384CN7 55724 Federal Home Loan Discount 05/05/2022 5,000,000.00 4,981,600.20 4,918,479.17 1,950 AA 2.007 29 03/4 313384FL8 55735 Federal Home Loan Discount 05/12/2022 5,000,000.00 4,935,612.15 4,894,844.44 2.080 AA 2.143 99 05/5 313384FV0 55747 Federal Home Loan Discount 05/23/2022 5,000,000.00 4,927,864.15 4,894,884.84 2.680 AA 2.747 11 05/3 313384DL0 55782 Federal Home Loan Discount 06/24/2022 5,000,000.00 4,967,686.90 4,895,350.00 2.760 AA 2.851 51 03/3 313384DL0 55795 Federal Home Loan Discount 07/25/2022 5,000,000.00 4,967,686.90 4,895,350.00 2.760 AA 2.851 51 03/3 313384BKA 55809 Federal Home Loan Discount 07/25/2022 5,000,000.00 4,997,269.10 4,920,263.33 4 2.96 AZ 2.96 313384DB	313384BJ7	55717	Federal Home Loan Discount	05/03/2022	5,000,000.00	4,999,362.60	4,931,250.00	1.800	AA	1.851	1 (02/02/2023
313384FL8 55735 Federal Home Loan Discount 05/12/2022 5,000,000.00 4,935,612.15 4,894,844.44 2.080 AA 2.143 99 05/313384FV0 313384FV0 55747 Federal Home Loan Discount 05/23/2022 5,000,000.00 4,927,864.15 4,890,500.00 2.160 AA 2.227 111 05/23/2022 313384DQ9 55762 Federal Home Loan Discount 06/17/2022 5,000,000.00 4,965,161.40 4,894,288.89 2.680 AA 2.767 55 03/3 313384DL0 55794 Federal Home Loan Discount 06/24/2022 5,000,000.00 4,967,686.90 4,895,350.00 2.760 AA 2.851 51 03/3 313384BL0 55809 Federal Home Loan Discount 07/25/2022 5,000,000.00 4,998,725.35 4,923,336.11 2.860 AA 2.966 2 02/3 313384DS 55814 Federal Home Loan Discount 07/28/2022 5,000,000.00 4,994,269.10 4,920,926.39 2.890 AA 2.966 2 02/3 <td>313384BJ7</td> <td>55718</td> <td>Federal Home Loan Discount</td> <td>05/03/2022</td> <td>5,000,000.00</td> <td>4,999,362.60</td> <td>4,931,250.00</td> <td>1.800</td> <td>AA</td> <td>1.851</td> <td>1 (</td> <td>02/02/2023</td>	313384BJ7	55718	Federal Home Loan Discount	05/03/2022	5,000,000.00	4,999,362.60	4,931,250.00	1.800	AA	1.851	1 (02/02/2023
313384FY0 55747 Federal Home Loan Discount 05/23/2022 5,000,000.00 4,927,864.15 4,890,500.00 2.160 AA 2.227 111 05/2 313384DQ9 55782 Federal Home Loan Discount 06/17/2022 5,000,000.00 4,965,161.40 4,894,288.89 2.680 AA 2.767 55 03/3 313384DL0 55794 Federal Home Loan Discount 06/24/2022 5,000,000.00 4,967,686.90 4,895,350.00 2.760 AA 2.851 51 03/3 313384BK4 55809 Federal Home Loan Discount 07/25/2022 5,000,000.00 4,996,7686.90 4,895,350.00 2.760 AA 2.851 51 03/3 313384BK4 55809 Federal Home Loan Discount 07/25/2022 5,000,000.00 4,994,269.10 4,920,926.39 2.890 AA 2.997 9 02/3 313384DB8 55815 Federal Home Loan Discount 07/28/2022 5,000,000.00 4,972,109.65 4,905,266.67 2.940 AA 3.047 44 03/3 313384JXB 55827 Federal Home Loan Discount	313384CN7	55724	Federal Home Loan Discount	05/05/2022	5,000,000.00	4,981,600.20	4,918,479.17	1.950	AA	2.007	29 (03/02/2023
313384DQ9 55782 Federal Home Loan Discount 06/17/2022 5,000,000.00 4,965,161.40 4,894,288.89 2.680 AA 2.767 55 03/3 313384DL0 55794 Federal Home Loan Discount 06/24/2022 5,000,000.00 4,967,686.90 4,895,350.00 2.760 AA 2.851 51 03/3 313384BL0 55895 Federal Home Loan Discount 07/25/2022 5,000,000.00 4,967,686.90 4,895,350.00 2.760 AA 2.851 51 03/3 313384BK4 55809 Federal Home Loan Discount 07/25/2022 5,000,000.00 4,994,269.10 4,920,926.39 2.890 AA 2.967 9 02/3 313384BS7 55814 Federal Home Loan Discount 07/28/2022 5,000,000.00 4,972,109.65 4,905,266.67 2.940 AA 2.967 A4 0.37 313384JR8 55827 Federal Home Loan Discount 08/18/2022 5,000,000.00 4,881,331.40 4,843,919.44 3.220 AA 3.346 182 08/3	313384FL8	55735	Federal Home Loan Discount	05/12/2022	5,000,000.00	4,935,612.15	4,894,844.44	2.080	AA	2.143	99 (05/11/2023
313384DL0 55794 Federal Home Loan Discount 06/24/2022 5,000,000.00 4,967,686.90 4,895,350.00 2.760 AA 2.851 51 03/2 313384DL0 55795 Federal Home Loan Discount 06/24/2022 5,000,000.00 4,967,686.90 4,895,350.00 2.760 AA 2.851 51 03/2 313384BK4 55809 Federal Home Loan Discount 07/25/2022 5,000,000.00 4,998,725.35 4,923,336.11 2.860 AA 2.966 2 02/4 313384DD8 55814 Federal Home Loan Discount 07/28/2022 5,000,000.00 4,994,269.10 4,920,926.37 2.940 AA 2.976 9 02/2 313384DB8 55815 Federal Home Loan Discount 07/28/2022 5,000,000.00 4,972,109.65 4,902,926.37 2.940 AA 3.047 44 03/3 313384JN8 55827 Federal Home Loan Discount 08/19/2022 5,000,000.00 4,881,331.40 4,843,919.44 3.220 AA 3.346 182 08/4 313384GX1 <	313384FY0	55747	Federal Home Loan Discount	05/23/2022	5,000,000.00	4,927,864.15	4,890,500.00	2.160	AA	2.227	111 (05/23/2023
313384DL0 55795 Federal Home Loan Discount 06/24/2022 5,000,000.00 4,967,686.90 4,895,350.00 2.760 AA 2.851 51 03/2 313384BK4 55809 Federal Home Loan Discount 07/25/2022 5,000,000.00 4,998,725.35 4,923,336.11 2.860 AA 2.966 2 02/2 313384BS7 55814 Federal Home Loan Discount 07/28/2022 5,000,000.00 4,994,269.10 4,920,926.39 2.890 AA 2.997 9 02/2 313384DD8 55815 Federal Home Loan Discount 07/28/2022 5,000,000.00 4,972,109.65 4,905,266.67 2.940 AA 3.047 44 03/3 313384JX8 55827 Federal Home Loan Discount 08/18/2022 5,000,000.00 4,881,331.40 4,843,919.44 3.220 AA 3.346 182 08/4 313384GX1 55828 Federal Home Loan Discount 08/17/2022 5,000,000.00 4,981,384.95 4,869,972.22 3.100 AA 3.216 176 07/2 313384EPO 55831	313384DQ9	55782	Federal Home Loan Discount	06/17/2022	5,000,000.00	4,965,161.40	4,894,288.89	2.680	AA	2.767	55 (03/28/2023
313384BK4 55809 Federal Home Loan Discount 07/25/2022 5,000,000.00 4,998,725.35 4,923,336.11 2.860 AA 2.966 2 02/2 313384BS7 55814 Federal Home Loan Discount 07/28/2022 5,000,000.00 4,994,269.10 4,920,926.39 2.890 AA 2.997 9 02/2 313384DD8 55815 Federal Home Loan Discount 07/28/2022 5,000,000.00 4,972,109.65 4,905,266.67 2.940 AA 3.047 44 03/2 313384JX8 55827 Federal Home Loan Discount 08/18/2022 5,000,000.00 4,881,331.40 4,843,919.44 3.220 AA 3.346 182 08/1 313384JR1 55828 Federal Home Loan Discount 08/19/2022 5,000,000.00 4,884,352.80 4,847,762.50 3.205 AA 3.216 134 06/2 313384EP0 55831 Federal Home Loan Discount 08/17/2022 5,000,000.00 4,949,589.35 4,895,108.33 3.070 AA 3.183 78 04/2 313384BW8	313384DL0	55794	Federal Home Loan Discount	06/24/2022	5,000,000.00	4,967,686.90	4,895,350.00	2.760	AA	2.851	51 (03/24/2023
313384BS7 55814 Federal Home Loan Discount 07/28/2022 5,000,000.00 4,994,269.10 4,920,926.39 2.890 AA 2.997 9 02/313384DD8 313384DD8 55815 Federal Home Loan Discount 07/28/2022 5,000,000.00 4,972,109.65 4,905,266.67 2.940 AA 3.047 44 03/31384DR 313384JX8 55827 Federal Home Loan Discount 08/18/2022 5,000,000.00 4,881,331.40 4,843,919.44 3.220 AA 3.346 182 08/18/2022 313384JR1 55828 Federal Home Loan Discount 08/19/2022 5,000,000.00 4,884,352.80 4,847,762.50 3.205 AA 3.329 176 07/2 313384GX1 55830 Federal Home Loan Discount 08/17/2022 5,000,000.00 4,912,384.95 4,869,972.22 3.100 AA 3.183 78 04/2 313384DJ5 55833 Federal Home Loan Discount 08/24/2022 5,000,000.00 4,968,950.15 4,909,000.00 3.120 AA 3.166 13 02/2 <t< td=""><td>313384DL0</td><td>55795</td><td>Federal Home Loan Discount</td><td>06/24/2022</td><td>5,000,000.00</td><td>4,967,686.90</td><td>4,895,350.00</td><td>2.760</td><td>AA</td><td>2.851</td><td>51 (</td><td>03/24/2023</td></t<>	313384DL0	55795	Federal Home Loan Discount	06/24/2022	5,000,000.00	4,967,686.90	4,895,350.00	2.760	AA	2.851	51 (03/24/2023
313384DD8 55815 Federal Home Loan Discount 07/28/2022 5,000,000.00 4,972,109.65 4,905,266.67 2.940 AA 3.047 44 03/202 313384JX8 55827 Federal Home Loan Discount 08/18/2022 5,000,000.00 4,881,331.40 4,843,919.44 3.220 AA 3.346 182 08/202 313384JX8 55828 Federal Home Loan Discount 08/19/2022 5,000,000.00 4,884,352.80 4,847,762.50 3.205 AA 3.329 176 07/20 07/20 176	313384BK4	55809	Federal Home Loan Discount	07/25/2022	5,000,000.00	4,998,725.35	4,923,336.11	2.860	AA	2.966	2 (02/03/2023
313384JX8 55827 Federal Home Loan Discount 08/18/2022 5,000,000.00 4,881,331.40 4,843,919.44 3.220 AA 3.346 182 08/0 313384JR1 55828 Federal Home Loan Discount 08/19/2022 5,000,000.00 4,884,352.80 4,847,762.50 3.205 AA 3.329 176 07/2 07/2 313384GX1 55830 Federal Home Loan Discount 08/17/2022 5,000,000.00 4,912,384.95 4,869,972.22 3.100 AA 3.216 134 06/7 313384EPO 55831 Federal Home Loan Discount 08/17/2022 5,000,000.00 4,949,589.35 4,895,108.33 3.070 AA 3.183 78 04/7 313384BW8 55835 Federal Home Loan Discount 08/29/2022 5,000,000.00 4,991,903.65 4,926,766.67 3.120 AA 3.166 13 02/7 313384GW3 55839 Federal Home Loan Discount 08/30/2022 5,000,000.00 4,913,033.10 4,869,200.00 3.270 AA 3.372 133 06/7 313384KS7 55840 Federal Home Lo	313384BS7	55814	Federal Home Loan Discount	07/28/2022	5,000,000.00	4,994,269.10	4,920,926.39	2.890	AA	2.997	9 (02/10/2023
313384JR1 55828 Federal Home Loan Discount 08/19/2022 5,000,000.00 4,884,352.80 4,847,762.50 3.205 AA 3.329 176 07/2 313384GX1 55830 Federal Home Loan Discount 08/17/2022 5,000,000.00 4,912,384.95 4,869,972.22 3.100 AA 3.216 134 06/2 313384EP0 55831 Federal Home Loan Discount 08/17/2022 5,000,000.00 4,949,589.35 4,895,108.33 3.070 AA 3.183 78 04/2 313384BW8 55835 Federal Home Loan Discount 08/29/2022 5,000,000.00 4,991,903.65 4,926,766.67 3.120 AA 3.166 13 02/2 313384GW3 55839 Federal Home Loan Discount 08/30/2022 5,000,000.00 4,913,033.10 4,869,200.00 3.270 AA 3.372 133 06/2 313384KS7 55840 Federal Home Loan Discount 08/31/2022 5,000,000.00 4,908,498.00 4,864,025.00 3.330 AA 3.446 140 06/2 313384HD4 55841 Federal Home Loan Discount	313384DD8	55815	Federal Home Loan Discount	07/28/2022	5,000,000.00	4,972,109.65	4,905,266.67	2.940	AA	3.047	44 (03/17/2023
313384GX1 55830 Federal Home Loan Discount 08/17/2022 5,000,000.00 4,912,384.95 4,869,972.22 3.100 AA 3.216 134 06/3 13384EP0 55831 Federal Home Loan Discount 08/17/2022 5,000,000.00 4,949,589.35 4,895,108.33 3.070 AA 3.183 78 04/3 13384BJ5 55833 Federal Home Loan Discount 08/24/2022 5,000,000.00 4,968,950.15 4,909,000.00 3.120 AA 3.238 49 03/3 13384BW8 55835 Federal Home Loan Discount 08/29/2022 5,000,000.00 4,991,903.65 4,926,766.67 3.120 AA 3.166 13 02/3 13384GW3 55839 Federal Home Loan Discount 08/30/2022 5,000,000.00 4,913,033.10 4,869,200.00 3.270 AA 3.372 133 06/3 13384KS7 55840 Federal Home Loan Discount 08/31/2022 5,000,000.00 4,968,950.15 4,834,826.39 3.350 AA 3.446 140 06/3 13384HD4 55841 Federal Home Loan Discount 08/31/2022 5,000,000.00 4,908,498.00 4,864,025.00 3.330 AA 3.446 140 06/3	313384JX8	55827	Federal Home Loan Discount	08/18/2022	5,000,000.00	4,881,331.40	4,843,919.44	3.220	AA	3.346	182 (08/02/2023
313384EP0 55831 Federal Home Loan Discount 08/17/2022 5,000,000.00 4,949,589.35 4,895,108.33 3.070 AA 3.183 78 04/2 313384DJ5 55833 Federal Home Loan Discount 08/24/2022 5,000,000.00 4,968,950.15 4,909,000.00 3.120 AA 3.238 49 03/2 313384BW8 55835 Federal Home Loan Discount 08/29/2022 5,000,000.00 4,991,903.65 4,926,766.67 3.120 AA 3.166 13 02/2 313384GW3 55839 Federal Home Loan Discount 08/30/2022 5,000,000.00 4,913,033.10 4,869,200.00 3.270 AA 3.372 133 06/2 313384KS7 55840 Federal Home Loan Discount 08/31/2022 5,000,000.00 4,908,498.00 4,864,025.00 3.330 AA 3.446 140 06/2 313384HD4 55841 Federal Home Loan Discount 08/31/2022 5,000,000.00 4,908,498.00 4,864,025.00 3.330 AA 3.446 140 06/2	313384JR1	55828	Federal Home Loan Discount	08/19/2022	5,000,000.00	4,884,352.80	4,847,762.50	3.205	AA	3.329	176 (07/27/2023
313384DJ5 55833 Federal Home Loan Discount 08/24/2022 5,000,000.00 4,968,950.15 4,909,000.00 3.120 AA 3.238 49 03/2 313384BW8 55835 Federal Home Loan Discount 08/29/2022 5,000,000.00 4,991,903.65 4,926,766.67 3.120 AA 3.166 13 02/2 313384GW3 55839 Federal Home Loan Discount 08/30/2022 5,000,000.00 4,913,033.10 4,869,200.00 3.270 AA 3.372 133 06/2 313384KS7 55840 Federal Home Loan Discount 08/31/2022 5,000,000.00 4,968,304.45 4,834,826.39 3.350 AA 3.446 140 06/2 313384HD4 55841 Federal Home Loan Discount 08/31/2022 5,000,000.00 4,908,498.00 4,864,025.00 3.330 AA 3.446 140 06/2	313384GX1	55830	Federal Home Loan Discount	08/17/2022	5,000,000.00	4,912,384.95	4,869,972.22	3.100	AA	3.216	134 (06/15/2023
313384BW8 55835 Federal Home Loan Discount 08/29/2022 5,000,000.00 4,991,903.65 4,926,766.67 3.120 AA 3.166 13 02/202 313384GW3 55839 Federal Home Loan Discount 08/30/2022 5,000,000.00 4,913,033.10 4,869,200.00 3.270 AA 3.372 133 06/202 313384KS7 55840 Federal Home Loan Discount 08/31/2022 5,000,000.00 4,869,304.45 4,834,826.39 3.350 AA 3.483 201 08/202 313384HD4 55841 Federal Home Loan Discount 08/31/2022 5,000,000.00 4,908,498.00 4,864,025.00 3.330 AA 3.446 140 06/202	313384EP0	55831	Federal Home Loan Discount	08/17/2022	5,000,000.00	4,949,589.35	4,895,108.33	3.070	AA	3.183	78 (04/20/2023
313384GW3 55839 Federal Home Loan Discount 08/30/2022 5,000,000.00 4,913,033.10 4,869,200.00 3.270 AA 3.372 133 06/7 313384KS7 55840 Federal Home Loan Discount 08/31/2022 5,000,000.00 4,869,304.45 4,834,826.39 3.350 AA 3.483 201 08/31/3022 313384HD4 55841 Federal Home Loan Discount 08/31/2022 5,000,000.00 4,908,498.00 4,864,025.00 3.330 AA 3.446 140 06/3	313384DJ5	55833	Federal Home Loan Discount	08/24/2022	5,000,000.00	4,968,950.15	4,909,000.00	3.120	AA	3.238	49 (03/22/2023
313384KS7 55840 Federal Home Loan Discount 08/31/2022 5,000,000.00 4,869,304.45 4,834,826.39 3.350 AA 3.483 201 08/3 313384HD4 55841 Federal Home Loan Discount 08/31/2022 5,000,000.00 4,908,498.00 4,864,025.00 3.330 AA 3.446 140 06/3	313384BW8	55835	Federal Home Loan Discount	08/29/2022	5,000,000.00	4,991,903.65	4,926,766.67	3.120	AA	3.166	13 (02/14/2023
313384HD4 55841 Federal Home Loan Discount 08/31/2022 5,000,000.00 4,908,498.00 4,864,025.00 3.330 AA 3.446 140 06/2	313384GW3	55839	Federal Home Loan Discount	08/30/2022	5,000,000.00	4,913,033.10	4,869,200.00	3.270	AA	3.372	133 (06/14/2023
	313384KS7	55840	Federal Home Loan Discount	08/31/2022	5,000,000.00	4,869,304.45	4,834,826.39	3.350	AA	3.483	201 (08/21/2023
313384GW3 55842 Federal Home Loan Discount 09/01/2022 5,000,000.00 4,913,033.10 4,865,341.67 3.390 AA 3.507 133 06/	313384HD4	55841	Federal Home Loan Discount	08/31/2022	5,000,000.00	4,908,498.00	4,864,025.00	3.330	AA	3.446	140 (06/21/2023
	313384GW3	55842	Federal Home Loan Discount	09/01/2022	5,000,000.00	4,913,033.10	4,865,341.67	3.390	AA	3.507	133 (06/14/2023

Portfolio POOL AP PM (PRF_PM2) 7.3.11

City Pool Portfolio Portfolio Management Portfolio Details - Investments January 31, 2023

CUSIP	Investment #	Issuer	Average Balance	Purchase Date	Par Value	Market Value	Book Value	Stated Rate	S&P	YTM D 360 M	-	Maturity Date
Federal Agency	/ Issues - Discount		Balario					rato			<i>,</i>	Date
313384HU6	55844	Federal Home Loan Discount		09/08/2022	5,000,000.00	4,898,009.85	4,855,144.00	3.465	AA	3.591	155	07/06/2023
313384CV9	55849	Federal Home Loan Discount		09/14/2022	5,000,000.00	4,977,169.00	4,911,266.67	3.630	AA	3.696	36	03/09/2023
313384DT3	55850	Federal Home Loan Discount		09/15/2022	5,000,000.00	4,963,268.10	4,898,763.89	3.700	AA	3.799	58	03/31/2023
313384JB6	55855	Federal Home Loan Discount		09/16/2022	5,000,000.00	4,893,453.25	4,840,625.00	3.825	AA	3.973	162	07/13/2023
313384HN2	55856	Federal Home Loan Discount		09/19/2022	5,000,000.00	4,902,673.35	4,845,772.22	3.910	AA	4.058	149	06/30/2023
313384LC1	55860	Federal Home Loan Discount		09/21/2022	5,000,000.00	4,862,986.35	4,808,888.89	4.000	AA	4.176	211	08/31/2023
313384DD8	55861	Federal Home Loan Discount		09/21/2022	5,000,000.00	4,972,109.65	4,906,583.33	3.800	AA	3.872	44	03/17/2023
313384ET2	55865	Federal Home Loan Discount		10/11/2022	5,000,000.00	4,947,017.95	4,888,958.33	4.100	AA	4.238	82	04/24/2023
313384ML0	55878	Federal Home Loan Discount		10/14/2022	5,000,000.00	4,843,410.05	4,785,258.33	4.380	AA	4.590	243	10/02/2023
313384ET2	55880	Federal Home Loan Discount		10/19/2022	5,000,000.00	4,947,017.95	4,888,579.17	4.290	AA	4.436	82	04/24/2023
313384JG5	55881	Federal Home Loan Discount		10/20/2022	5,000,000.00	4,890,201.15	4,830,625.00	4.500	AA	4.691	167	07/18/2023
313384JS9	55883	Federal Home Loan Discount		10/21/2022	5,000,000.00	4,883,703.45	4,824,611.11	4.510	AA	4.705	177	07/28/2023
313384EQ8	55884	Federal Home Loan Discount		10/26/2022	5,000,000.00	4,948,011.25	4,892,079.17	4.390	AA	4.487	79	04/21/2023
313384BX6	55885	Federal Home Loan Discount		10/31/2022	5,000,000.00	4,991,281.40	4,938,920.83	4.110	AA	4.161	14	02/15/2023
313384LD9	55891	Federal Home Loan Discount		10/06/2022	5,000,000.00	4,862,625.85	4,811,166.67	4.120	AA	4.303	212	09/01/2023
313384CL1	55892	Federal Home Loan Discount		11/01/2022	5,000,000.00	4,983,199.15	4,930,831.25	4.185	AA	4.244	27	02/28/2023
313384GP8	55893	Federal Home Loan Discount		11/01/2022	5,000,000.00	4,917,572.35	4,865,263.89	4.450	AA	4.601	126	06/07/2023
313384JH3	55899	Federal Home Loan Discount		11/04/2022	5,000,000.00	4,889,551.00	4,835,805.56	4.600	AA	4.782	168	07/19/2023
313384DG1	55900	Federal Home Loan Discount		11/07/2022	5,000,000.00	4,970,213.70	4,920,107.64	4.325	AA	4.395	47	03/20/2023
313384CG2	55903	Federal Home Loan Discount		11/14/2022	5,000,000.00	4,985,380.35	4,940,500.00	4.200	AA	4.251	23	02/24/2023
313384ED7	55906	Federal Home Loan Discount		11/15/2022	5,000,000.00	4,956,023.75	4,910,575.00	4.410	AA	4.553	68	04/10/2023
313384DQ9	55909	Federal Home Loan Discount		11/17/2022	5,000,000.00	4,965,161.40	4,921,036.11	4.340	AA	4.410	55	03/28/2023
313384ET2	55910	Federal Home Loan Discount		11/18/2022	5,000,000.00	4,947,017.95	4,902,747.22	4.460	AA	4.548	82	04/24/2023
313384FQ7	55912	Federal Home Loan Discount		11/23/2022	5,000,000.00	4,933,028.15	4,890,193.06	4.570	AA	4.673	103	05/15/2023
313384HJ1	55913	Federal Home Loan Discount		11/28/2022	5,000,000.00	4,905,261.25	4,865,687.50	4.605	AA	4.760	145	06/26/2023
313384JQ3	55914	Federal Home Loan Discount		11/28/2022	5,000,000.00	4,885,002.30	4,845,500.00	4.635	AA	4.810	175	07/26/2023
313384ET2	55916	Federal Home Loan Discount		11/28/2022	5,000,000.00	4,947,017.95	4,908,227.08	4.495	AA	4.579	82	04/24/2023
313384DJ5	55919	Federal Home Loan Discount		11/30/2022	5,000,000.00	4,968,950.15	4,930,933.33	4.440	AA	4.502	49	03/22/2023
313384EW5	55920	Federal Home Loan Discount		11/30/2022	5,000,000.00	4,945,090.25	4,906,986.11	4.525	AA	4.611	85	04/27/2023
313384HJ1	55921	Federal Home Loan Discount		12/01/2022	5,000,000.00	4,905,261.25	4,866,168.75	4.655	AA	4.831	145	06/26/2023
313384KW8	55922	Federal Home Loan Discount		12/01/2022	5,000,000.00	4,866,776.20	4,826,264.58	4.685	AA	4.889	205	08/25/2023
313384EM7	55923	Federal Home Loan Discount		12/05/2022	5,000,000.00	4,950,875.55	4,915,877.78	4.520	AA	4.597	76	04/18/2023
313384DT3	55924	Federal Home Loan Discount		12/05/2022	5,000,000.00	4,963,268.10	4,927,902.78	4.475	AA	4.540	58	03/31/2023
313384DT3	55925	Federal Home Loan Discount		12/05/2022	5,000,000.00	4,963,268.10	4,927,902.78	4.475	AA	4.540	58	03/31/2023
313384LD9	55926	Federal Home Loan Discount		12/06/2022	5,000,000.00	4,862,625.85	4,825,523.61	4.670	AA	4.873	212	09/01/2023

Portfolio POOL AP

City Pool Portfolio Portfolio Management Portfolio Details - Investments January 31, 2023

CUSIP	Investment #	Issuer	Average Balance	Purchase Date	Par Value	Market Value	Book Value	Stated Rate	S&P	YTM Da 360 Ma	-	Maturity <u>Date</u>
Federal Agency	Issues - Discount											
313384LT4	55927	Federal Home Loan Discount		12/06/2022	5,000,000.00	4,853,812.60	4,815,263.89	4.700	AA	4.911	226	09/15/2023
313384HV4	55933	Federal Home Loan Discount		12/08/2022	5,000,000.00	4,897,358.65	4,864,315.28	4.630	AA	4.807	156	07/07/2023
313384ET2	55935	Federal Home Loan Discount		12/12/2022	5,000,000.00	4,947,017.95	4,916,505.56	4.520	AA	4.597	82	04/24/2023
313384CK3	55936	Federal Home Loan Discount		12/12/2022	5,000,000.00	4,983,820.40	4,955,083.33	4.200	AA	4.238	26	02/27/2023
313384HC6	55938	Federal Home Loan Discount		12/13/2022	5,000,000.00	4,909,145.60	4,879,775.00	4.580	AA	4.744	139	06/20/2023
313384CD9	55939	Federal Home Loan Discount		12/13/2022	5,000,000.00	4,987,282.45	4,959,069.44	4.210	AA	4.245	20	02/21/2023
313384GY9	55940	Federal Home Loan Discount		12/13/2022	5,000,000.00	4,910,433.70	4,882,319.44	4.580	AA	4.742	135	06/16/2023
313384GB9	55941	Federal Home Loan Discount		12/15/2022	5,000,000.00	4,925,929.00	4,897,850.00	4.540	AA	4.635	114	05/26/2023
313384JF7	55945	Federal Home Loan Discount		12/16/2022	10,000,000.00	9,781,702.80	9,728,720.83	4.585	AA	4.759	166	07/17/2023
313384GA1	55946	Federal Home Loan Discount		12/16/2022	5,000,000.00	4,926,573.95	4,898,888.89	4.550	AA	4.644	113	05/25/2023
313384HN2	55949	Federal Home Loan Discount		12/16/2022	5,000,000.00	4,902,673.35	4,875,594.44	4.570	AA	4.736	149	06/30/2023
313384EV7	55950	Federal Home Loan Discount		12/16/2022	5,000,000.00	4,945,732.70	4,918,306.94	4.490	AA	4.565	84	04/26/2023
313384HD4	55951	Federal Home Loan Discount		12/19/2022	5,000,000.00	4,908,498.00	4,882,444.44	4.600	AA	4.763	140	06/21/2023
313384EL9	55952	Federal Home Loan Discount		12/19/2022	5,000,000.00	4,951,518.80	4,925,790.28	4.490	AA	4.558	75	04/17/2023
313384HE2	55955	Federal Home Loan Discount		12/19/2022	5,000,000.00	4,907,850.50	4,882,319.44	4.580	AA	4.742	141	06/22/2023
313384EL9	55956	Federal Home Loan Discount		12/19/2022	5,000,000.00	4,951,518.80	4,925,790.28	4.490	AA	4.558	75	04/17/2023
313384HC6	55957	Federal Home Loan Discount		12/19/2022	5,000,000.00	4,909,145.60	4,883,591.67	4.580	AA	4.741	139	06/20/2023
313384JJ9	55958	Federal Home Loan Discount		12/16/2022	10,000,000.00	9,777,801.90	9,724,900.00	4.585	AA	4.761	169	07/20/2023
313384EW5	55959	Federal Home Loan Discount		12/20/2022	5,000,000.00	4,945,090.25	4,919,911.11	4.505	AA	4.578	85	04/27/2023
313384EW5	55960	Federal Home Loan Discount		12/20/2022	5,000,000.00	4,945,090.25	4,919,911.11	4.505	AA	4.578	85	04/27/2023
313384DT3	55964	Federal Home Loan Discount		12/21/2022	5,000,000.00	4,963,268.10	4,938,194.44	4.450	AA	4.506	58	03/31/2023
313384CK3	55966	Federal Home Loan Discount		12/21/2022	5,000,000.00	4,983,820.40	4,959,577.78	4.280	AA	4.315	26	02/27/2023
313384CK3	55967	Federal Home Loan Discount		12/22/2022	5,000,000.00	4,983,820.40	4,959,986.11	4.300	AA	4.335	26	02/27/2023
313384FT1	55969	Federal Home Loan Discount		12/22/2022	5,000,000.00	4,931,091.00	4,907,716.67	4.520	AA	4.605	106	05/18/2023
313384EW5	55970	Federal Home Loan Discount		12/27/2022	10,000,000.00	9,890,180.50	9,847,573.61	4.535	AA	4.605	85	04/27/2023
313384HF9	55971	Federal Home Loan Discount		12/27/2022	5,000,000.00	4,907,203.05	4,886,030.56	4.610	AA	4.718	142	06/23/2023
313384GF0	55972	Federal Home Loan Discount		12/27/2022	5,000,000.00	4,923,350.05	4,902,038.89	4.580	AA	4.672	118	05/30/2023
313384MN6	55974	Federal Home Loan Discount		12/28/2022	5,000,000.00	4,842,157.30	4,819,944.44	4.630	AA	4.834	245	10/04/2023
313384HL6	55975	Federal Home Loan Discount		12/28/2022	5,000,000.00	4,903,967.10	4,881,447.22	4.690	AA	4.804	147	06/28/2023
313384JV2	55976	Federal Home Loan Discount		12/28/2022	5,000,000.00	4,881,755.80	4,861,444.44	4.640	AA	4.819	180	07/31/2023
313384EX3	55979	Federal Home Loan Discount		01/09/2023	5,000,000.00	4,944,447.85	4,930,966.67	4.560	AA	4.624	86	04/28/2023
313384EX3	55980	Federal Home Loan Discount		01/10/2023	5,000,000.00	4,944,447.85	4,931,450.00	4.570	AA	4.698	86	04/28/2023
313384GB9	55981	Federal Home Loan Discount		01/10/2023	5,000,000.00	4,925,929.00	4,912,733.33	4.620	AA	4.702	114	05/26/2023
313384JA8	55984	Federal Home Loan Discount		01/11/2023	5,000,000.00	4,894,103.95	4,880,309.72	4.735	AA	4.851	161	07/12/2023
313384EX3	55986	Federal Home Loan Discount		01/11/2023	5,000,000.00	4,944,447.85	4,932,084.72	4.570	AA	4.633	86	04/28/2023

Portfolio POOL AP

City Pool Portfolio Portfolio Management Portfolio Details - Investments January 31, 2023

\$13384EX3 \$5993	CUSIP	Investmen	nt# Issuer	Average Balance	Purchase Date	Par Value	Market Value	Book Value	Stated Rate	S&P	YTM [360 N	Days to laturity	Maturity <u>Date</u>
33384EX 55993 Federal Home Loan Discount 0118/2023 5,000,000,000 6,0011,000 3,006,000,000 3,001,000,000 4,000 3,000,000,000 3,001,000,000 3,001,000,000 3,000,000 3,000,000 3,0	Federal Agency Iss	sues - Disco	ount										
313384H3 55994 Federal Home Loan Discount 0118/2023 9,000,000,000 8,801,191.80 8,786,150.00 4,700 AA 4,814 164 164 164 164 165 16	313384JC4	55988	Federal Home Loan [Discount	01/13/2023	6,000,000.00	5,871,363.24	5,857,585.00	4.695	AA	4.809	163	07/14/2023
313384KK4 55995	313384EX3	55993	Federal Home Loan D	Discount	01/18/2023	5,000,000.00	4,944,447.85	4,936,111.11	4.600	AA	4.660	86	04/28/2023
133384L72	313384JH3	55994	Federal Home Loan D	Discount	01/18/2023	9,000,000.00	8,801,191.80	8,786,150.00	4.700	AA	4.814	168	07/19/2023
313384HC6 55998 Federal Home Loan Discount 01/19/2023 5,000,000.00 4,909,145.60 4,901,411.11 4,670 AA 4.764 136 133384FX3 55909 Federal Home Loan Discount 01/19/2023 4,000,000.00 3,955,5582.83 3,949,400.00 4,600 AA 4.659 86 313384HJ9 56001 Federal Home Loan Discount 01/26/2023 5,000,000.00 4,888,900.55 4,885,763.89 4.700 AA 4.851 345 4381.19 56003 Federal Home Loan Discount 01/26/2023 5,000,000.00 4,888,900.55 4,885,763.89 4.700 AA 4.851 345 4381.19 56003 Federal Home Loan Discount 01/26/2023 5,000,000.00 4,883,703.45 4,886,541.67 4.700 AA 4.851 1345 133384HR3 56010 Federal Home Loan Discount 01/26/2023 5,000,000.00 4,883,703.45 4,886,541.67 4.700 AA 4.852 1343 13384HR3 56010 Federal Home Loan Discount 01/26/2023 5,000,000.00 4,883,703.45 4,886,541.67 4.700 AA 4.852 1373 133384HR3 56010 Federal Home Loan Discount 01/26/2023 5,000,000.00 4,899,964.00 4,900,125.00 4.700 AA 4.852 1373 133384HR3 56010 Federal Home Loan Discount 01/31/2023 5,000,000.00 4,899,964.00 4,900,125.00 4.700 AA 4.706 155 155 155 155 155 155 155 155 155 15	313384KK4	55995	Federal Home Loan [Discount	01/19/2023	5,000,000.00	4,873,731.95	4,865,593.75	4.675	AA	4.833	194	08/14/2023
313384EX3 55999	313384JZ3	55996	Federal Home Loan [Discount	01/19/2023	5,000,000.00	4,880,064.00	4,871,676.39	4.690	AA	4.842	184	08/04/2023
313384RSO 56000 Federal Home Loan Discount 01/23/2023 5,000,000.00 4,781,223.05 4,772,850.00 4,620 AA 4,851 345 313384KJ9 56001 Federal Home Loan Discount 01/26/2023 5,000,000.00 4,889,903.95 4,885,653.89 4,700 AA 4,851 134 133384KJS 56002 Federal Home Loan Discount 01/26/2023 5,000,000.00 4,873,731.95 4,889,641.67 4,700 AA 4,884 193 133384KJS 56003 Federal Home Loan Discount 01/26/2023 5,000,000.00 4,883,703.45 4,880,541.67 4,700 AA 4,884 193 133384KJS 56010 Federal Home Loan Discount 01/31/2023 5,000,000.00 4,893,964.00 4,900,125.00 4,700 AA 4,842 173 133384KJS 56010 Federal Home Loan Discount 01/31/2023 5,000,000.00 4,893,964.00 4,900,125.00 4,700 AA 4,884 193 4,900,000 4,900,125.00	313384HC6	55998	Federal Home Loan [Discount	01/19/2023	5,000,000.00	4,909,145.60	4,901,411.11	4.670	AA	4.764	139	06/20/2023
313384JJ9 56001	313384EX3	55999	Federal Home Loan [Discount	01/19/2023	4,000,000.00	3,955,558.28	3,949,400.00	4.600	AA	4.659	86	04/28/2023
313384KK4 56002 Federal Home Loan Discount 01/26/2023 5,000,000.00 4,873,731.95 4,869,444.44 4,700 AA 4,864 194,000 4,800,000 4,800,000 4,800,000 4,800,000 4,800,000 4,800,000 4,800,000 4,800,000 4,800,000 4,800,000 4,800,000 4,800,000 4,800,000 4,900,000 4,900,000 4,900,000 4,900,000 4,900,000 4,900,000 4,900,000 4,000,000	313384RS0	56000	Federal Home Loan [Discount	01/23/2023	5,000,000.00	4,781,223.05	4,772,850.00	4.620	AA	4.851	345	01/12/2024
313384JS9 56003 Federal Home Loan Discount 01/26/2023 5,000,000.00 4,883,703.45 4,880,541.67 4,700 AA 4.842 177,313384HR3 56010 Federal Home Loan Discount 01/31/2023 5,000,000.00 4,899,964.00 4,900,125.00 4,700 AA 4.796 152,	313384JJ9	56001	Federal Home Loan [Discount	01/26/2023	5,000,000.00	4,888,900.95	4,885,763.89	4.700	AA	4.810	169	07/20/2023
Subtotal and Average 634,838,404.15 674,000,000.00 4,899,964.00 4,900,125.00 4.700 AA 4.796 152	313384KK4	56002	Federal Home Loan [Discount	01/26/2023	5,000,000.00	4,873,731.95	4,869,444.44	4.700	AA	4.854	194	08/14/2023
Subtotal and Average 634,838,404.15 674,000,000.00 662,999,607.27 657,879,297.70 2.4199 1.25	313384JS9	56003	Federal Home Loan [Discount	01/26/2023	5,000,000.00	4,883,703.45	4,880,541.67	4.700	AA	4.842	177	07/28/2023
Money Market SYS52411 52411 Fidelity Inst Government 140,000,000.00 140,000,000.00 140,000,000.00 4.240 AAA 4.182 75,552471 52471 Morgan Stanley Inst Government 170,000,000.00 170,000,000.00 170,000,000.00 4.140 AAA 4.083 75,500,000.00 310,000,000.00 310,000,000.00 310,000,000.00 4.128 74.128	313384HR3	56010	Federal Home Loan [Discount	01/31/2023	5,000,000.00	4,899,964.00	4,900,125.00	4.700	AA	4.796	152	07/03/2023
SYS52411 52411 Fidelity Inst Government 140,000,000.00 140,000,000.00 140,000,000.00 4.240 AAA 4.182 1.75,000,000.00 170,000,000.00 170,000,000.00 4.140 AAA 4.083 3.75,000,000.00 310,000,000.00 310,000,000.00 310,000,000.00 4.140 AAA 4.083 3.75,000,000.00 310,000,000.00 310,000,000.00 310,000,000.00 4.140 AAA 4.083 3.75,000,000.00 310,000,000.00 310,000,000.00 310,000,000.00 4.140 AAA 4.083 4.128 4.12			Subtotal and Average	634,838,404.15		674,000,000.00	662,999,607.27	657,879,297.70			4.199	125	
SYS52471 52471 Morgan Stanley Inst Government 170,000,000.00 170,000,000.00 170,000,000.00 4.140 AAA 4.083 170,000,000.00 170,000,000.00 170,000,000.00 4.128	Money Market												
Subtotal and Average 340,322,580.65 310,000,000.00 310,000,000.00 310,000,000.00 310,000,000.00	SYS52411	52411	Fidelity Inst Governme	ent		140,000,000.00	140,000,000.00	140,000,000.00	4.240	AAA	4.182	1	
Systa 43	SYS52471	52471	Morgan Stanley Inst C	Government	_	170,000,000.00	170,000,000.00	170,000,000.00	4.140	AAA	4.083	1	
SYS43 43 Local Agency Investment Fund 75,000,000.00 73,604,194.35 75,000,000.00 2.425 2.392 1 Corporate Bonds 89236TJH9 55364 Toyota Motor Credit 06/18/2021 4,000,000.00 3,776,244.16 3,997,815.44 0.500 A 0.533 503 Negotiable CD's 62478UGC4 55848 MUFG Union Bank NA 09/14/2022 5,000,000.00 4,992,580.00 5,000,000.00 3.620 A-1 3.620 A-1 4,050 44 78012U6W0 55788 Royal Bank CN 06/22/2022 5,000,000.00 4,992,585.00 5,000,000.00 3.710 A-1 3.710 13 78015J6E2 55812 Royal Bank CN 07/25/2022 5,000,000.00 4,995,855.00 5,000,000.00 3.510 A-1 3.510 2.7			Subtotal and Average	340,322,580.65		310,000,000.00	310,000,000.00	310,000,000.00			4.128	1	
Subtotal and Average 75,000,000.00 75,000,000.00 73,604,194.35 75,000,000.00 2.392 1.000	Local Agency Inve	stment Fun	ıds										
Corporate Bonds 89236TJH9	SYS43	43	Local Agency Investm	nent Fund		75,000,000.00	73,604,194.35	75,000,000.00	2.425		2.392	1	
89236TJH9 55364 Toyota Motor Credit 06/18/2021 4,000,000.00 3,776,244.16 3,997,815.44 0.500 A 0.533 503 Subtotal and Average 3,997,750.29 4,000,000.00 3,776,244.16 3,997,815.44 0.500 A 0.533 503 Negotiable CD's 62478UGC4 55848 MUFG Union Bank NA 09/14/2022 5,000,000.00 4,992,580.00 5,000,000.00 3.620 A-1 3.620 57 62478UGJ9 55864 MUFG Union Bank NA 09/28/2022 5,000,000.00 4,996,835.00 5,000,000.00 4.050 A-1 4.050 44 78012U6W0 55788 Royal Bank CN 06/22/2022 5,000,000.00 4,976,475.00 5,000,000.00 3.710 A-1 3.710 134 78015J6E2 55812 Royal Bank CN 07/25/2022 5,000,000.00 4,995,855.00 5,000,000.00 3.510 A-1 3.510 27 89236TJH9 55364 Toyota Motor Credit 4,000,000.00 3,776,244.16 3,997,815.44 0.500 A 0.533 503 89236TJH9 55364 Toyota Motor Credit 4,000,000.00 4,992,580.00 5,000,000.00 3.620 A-1 3.620 50 89236TJH9 55364 MUFG Union Bank NA 09/14/2022 5,000,000.00 4,996,835.00 5,000,000.00 3.620 A-1 3.620 50 89236TJH9 55364 MUFG Union Bank NA 09/14/2022 5,000,000.00 4,996,835.00 5,000,000.00 3.620 A-1 3.620 50 89236TJH9 55364 MUFG Union Bank NA 09/14/2022 5,000,000.00 4,996,835.00 5,000,000.00 3.620 A-1 3.620 50 89236TJH9 55364 MUFG Union Bank NA 09/14/2022 5,000,000.00 4,996,835.00 5,000,000.00 3.620 A-1 3.620 50 89236TJH9 55364 MUFG Union Bank NA 09/14/2022 5,000,000.00 4,996,835.00 5,000,000.00 3.620 A-1 3.620 50 89236TJH9 55364 MUFG Union Bank NA 09/14/2022 5,000,000.00 4,996,835.00 5,000,000.00 3.620 A-1 3.620 50 89236TJH9 55364 MUFG Union Bank NA 09/14/2022 5,000,000.00 4,996,835.00 5,000,000.00 3.620 A-1 3.620 50 89236TJH9 55364 MUFG Union Bank NA 09/14/2022 5,000,000.00 4,996,835.00 5,000,000.00 3.710 A-1 3.710 3.71			Subtotal and Average	75,000,000.00	_	75,000,000.00	73,604,194.35	75,000,000.00	_		2.392	1	
Subtotal and Average 3,997,750.29 4,000,000.00 3,776,244.16 3,997,815.44 0.533 503 Negotiable CD's 62478UGC4 55848 MUFG Union Bank NA 09/14/2022 5,000,000.00 4,992,580.00 5,000,000.00 3.620 A-1 3.620 57 62478UGJ9 55864 MUFG Union Bank NA 09/28/2022 5,000,000.00 4,996,835.00 5,000,000.00 4.050 A-1 4.050 40 78012U6W0 55788 Royal Bank CN 06/22/2022 5,000,000.00 4,976,475.00 5,000,000.00 3.710 A-1 3.710 134 78015J6E2 55812 Royal Bank CN 07/25/2022 5,000,000.00 4,995,855.00 5,000,000.00 3.510 A-1 3.510 27	Corporate Bonds												
Negotiable CD's 62478UGC4 55848 MUFG Union Bank NA 09/14/2022 5,000,000.00 4,992,580.00 5,000,000.00 3.620 A-1 3.620 57 62478UGJ9 55864 MUFG Union Bank NA 09/28/2022 5,000,000.00 4,996,835.00 5,000,000.00 4.050 A-1 4.050 40 78012U6W0 55788 Royal Bank CN 06/22/2022 5,000,000.00 4,976,475.00 5,000,000.00 3.710 A-1 3.710 134 78015J6E2 55812 Royal Bank CN 07/25/2022 5,000,000.00 4,995,855.00 5,000,000.00 3.510 A-1 3.510 27	89236TJH9	55364	Toyota Motor Credit		06/18/2021	4,000,000.00	3,776,244.16	3,997,815.44	0.500	Α	0.533	503	06/18/2024
62478UGC4 55848 MUFG Union Bank NA 09/14/2022 5,000,000.00 4,992,580.00 5,000,000.00 3.620 A-1 3.620 5.700,000.00 55864 MUFG Union Bank NA 09/28/2022 5,000,000.00 4,996,835.00 5,000,000.00 4.050 A-1 4.050 40.78012U6W0 55788 Royal Bank CN 06/22/2022 5,000,000.00 4,976,475.00 5,000,000.00 3.710 A-1 3.710 134.78015J6E2 55812 Royal Bank CN 07/25/2022 5,000,000.00 4,995,855.00 5,000,000.00 3.510 A-1 3.510 2.78015J6E2 55812 Royal Bank CN 07/25/2022 5,000,000.00 4,995,855.00 5,000,000.00 3.510 A-1 3.510 2.78015J6E2			Subtotal and Average	3,997,750.29	_	4,000,000.00	3,776,244.16	3,997,815.44	_		0.533	503	
62478UGJ9 55864 MUFG Union Bank NA 09/28/2022 5,000,000.00 4,996,835.00 5,000,000.00 4.050 A-1 4.050 40 78012U6W0 55788 Royal Bank CN 06/22/2022 5,000,000.00 4,976,475.00 5,000,000.00 3.710 A-1 3.710 134 78015J6E2 55812 Royal Bank CN 07/25/2022 5,000,000.00 4,995,855.00 5,000,000.00 3.510 A-1 3.510 27	Negotiable CD's												
78012U6W0 55788 Royal Bank CN 06/22/2022 5,000,000.00 4,976,475.00 5,000,000.00 3.710 A-1 3.710 134 78015J6E2 55812 Royal Bank CN 07/25/2022 5,000,000.00 4,995,855.00 5,000,000.00 3.510 A-1 3.510 27	62478UGC4	55848	MUFG Union Bank N.	A	09/14/2022	5,000,000.00	4,992,580.00	5,000,000.00	3.620	A-1	3.620	57	03/30/2023
78015J6E2 55812 Royal Bank CN 07/25/2022 5,000,000.00 4,995,855.00 5,000,000.00 3.510 A-1 3.510 27	62478UGJ9	55864	MUFG Union Bank N.	A	09/28/2022	5,000,000.00	4,996,835.00	5,000,000.00	4.050	A-1	4.050	40	03/13/2023
	78012U6W0	55788	Royal Bank CN		06/22/2022	5,000,000.00	4,976,475.00	5,000,000.00	3.710	A-1	3.710	134	06/15/2023
Subtotal and Average 31,774,193.55 20,000,000.00 19,961,745.00 20,000,000.00 3.722 65	78015J6E2	55812	Royal Bank CN		07/25/2022	5,000,000.00	4,995,855.00	5,000,000.00	3.510	A-1	3.510	27	02/28/2023
			Subtotal and Average	31,774,193.55		20,000,000.00	19,961,745.00	20,000,000.00			3.722	65	

Portfolio POOL AP

City Pool Portfolio Portfolio Management Portfolio Details - Investments January 31, 2023

September Sept	CUSIP	Investment #	laavar	Average Balance	Purchase Date	Par Value	Market Value	Book Value	Stated Rate	S&P	YTM E 360 M	•	Maturity Date
3133EMWT5 5527	Federal Agency	Issues-Coupon/Bu	ullet										
3133EMYX 55306 FEDERAL FARM CREDIT BANK 05/10/2021 3,900,000 3,900,994.36 3,494,304.80 0,125 AA 0,187 98 05/10/2021 333EMYX 55306 FEDERAL FARM CREDIT BANK 09/21/2021 3,000,000.00 2,961,447.41 2,999,791.67 0,090 AA 0,187 98 05/10/2021 333EMSG 55431 FEDERAL FARM CREDIT BANK 09/21/2021 3,000,000.00 2,961,447.70 3,299,791.67 0,090 AA 0,187 98 05/10/2021 333EMSG 55433 FEDERAL FARM CREDIT BANK 09/21/2021 3,000,000.00 2,961,447.03 2,999,470.07 0,430 AA 0,455 600 09/21/2021 3,000,000.00 2,684,492.55 2,979,404.55 0,000 AA 0,455 600 09/21/2021 3,000,000.00 4,844.524.10 4,999,983.59 0,290 AA 0,345 253 10/12/2021 3,000,000.00 2,965,746 2,999,710.42 0,290 AA 0,345 253 10/12/2021 3,000,000.00 2,965,746 2,999,710.42 0,000 AA 0,485 253 10/12/2021 3,000,000.00 2,965,746 2,999,710.42 0,000 AA 0,485 253 10/12/2021 3,000,000.00 2,965,746 2,999,710.42 0,000 AA 0,485 253 10/12/2021 3,000,000.00 2,965,746 2,999,305.76 0,000 AA 0,485 2,000 AA 0,485 4,000 AA	3133EMVP4	55254	FEDERAL FARM CREDIT BANK	<	04/13/2021	5,000,000.00	4,954,926.95	4,999,340.00	0.125	AA	0.189	71 (04/13/2023
3133EMYX 55.06 FEDERAL FARM CREDIT BANK 05/10/2021 3,000,000 0 2,967,780.53 2,999,472.00 0.125 AA 0.137 79, 0.071 3133EMSX 55.431 FEDERAL FARM CREDIT BANK 09/23/2021 3,000,000 0 2,981,041.74 2,999,701.67 0.090 AA 0.138 48 03/21/27 3133EMSX 55.433 FEDERAL FARM CREDIT BANK 09/23/2021 3,000,000 0 2,684,492.55 2,978,404.55 0.000 AA 0.458 600 09/23/22 3133EMSX 554.43 FEDERAL FARM CREDIT BANK 09/23/2021 3,000,000 0 2,684,492.55 2,978,404.55 0.000 AA 0.458 600 09/23/22 3133EMSX 554.73 FEDERAL FARM CREDIT BANK 10/13/2021 3,000,000 0 2,996,714.64 2,997,710.42 0.290 AA 0.345 253 10/12/23 3133EMSX 554.73 FEDERAL FARM CREDIT BANK 10/27/2021 3,000,000 0 2,996,714.64 2,997,710.42 0.290 AA 0.458 606/2022 3133EMSX 555.03 FEDERAL FARM CREDIT BANK 10/27/2021 3,000,000 0 2,996,714.64 2,997,710.42 0.290 AA 0.418 14.50 606/2023 3133EMSX 555.03 FEDERAL FARM CREDIT BANK 11/16/2021 3,000,000 0 2,896,897.65 2,998,181.65 0.200 AA 0.565 303 12/10/23 3133EMSX 555.14 FEDERAL FARM CREDIT BANK 12/03/2021 3,000,000 0 4,826,762.75 4,990,496.60 0.500 AA 0.565 303 12/10/23 3133EMSX 555.33 FEDERAL FARM CREDIT BANK 12/03/2021 3,000,000 0 4,814,743.97 2,999,416.38 0.900 AA 0.702 303 12/10/23 3133EMSX 555.63 FEDERAL FARM CREDIT BANK 12/09/2021 3,000,000 0 2,896,685.38 2,995,962.00 1.180 AA 0.702 303 12/10/23 3133EMSX 555.64 FEDERAL FARM CREDIT BANK 12/09/2021 3,000,000 0 2,896,685.38 2,995,962.00 1.180 AA 0.702 303 12/10/23 3133EMSX 555.64 FEDERAL FARM CREDIT BANK 0.1/28/2022 3,000,000 0 2,896,685.38 2,995,962.00 1.180 AA 0.702 303 12/10/23 3133EMSX 555.64 FEDERAL FARM CREDIT BANK 0.1/28/2022 3,000,000 0 2,896,685.38 2,995,962.00 1.180 AA 0.702 303 10/10/23 3133EMSX 555.64 FEDERAL FARM CREDIT BANK 0.1	3133EMWT5	55279	FEDERAL FARM CREDIT BANK	<	04/21/2021	5,000,000.00	4,622,845.30	4,999,388.89	0.600	AA	0.597	810	04/21/2025
3133EMSUZ 55431 FEDERAL FARM CREDIT BANK 09/21/2021 3,000,0000 2,981,044 74 2,999,791 67 0,090 AA 0,138 48 0327/2031 3,000,0000 2,981,947.03 2,998,470.67 0,400 AA 0,455 600 09/23/2031 3,000,00000 2,981,947.03 2,998,470.67 0,900 AA 0,455 600 09/23/2031 3,000,00000 2,984,922.55 2,978,940.45 0,800 AA 0,455 600 09/23/2031 3,000,00000 2,984,922.55 2,978,940.45 0,800 AA 0,455 600 09/23/2031 3,000,00000 2,964,922.55 2,978,940.45 0,800 AA 0,455 2,531 017/2031 3,000,000000 2,967,714.66 2,997,7104.59	3133EMYX4	55305	FEDERAL FARM CREDIT BANK	<	05/10/2021	3,950,000.00	3,900,994.36	3,949,304.80	0.125	AA	0.187	98 (05/10/2023
3133EMSKA 5543 FEDERAL FARM CREDIT BANK 09/28/2021 3,000,000.00 2,815,947.03 2,998,470.67 0,430 AA 0,455 600,09/23/2021 3,000,000.00 2,848,492.55 2,978,494.05 0,800 AA 0,485 2,979,710.42 0,290 AA 0,345 233 107/2021 3,000,000.00 2,906,714.46 2,997,710.42 0,290 AA 0,345 233 107/2021 3,000,000.00 2,906,714.46 2,997,710.42 0,290 AA 0,345 253 107/2021 3,000,000.00 2,906,714.46 2,997,710.42 0,290 AA 0,345 2,907,710.42 0,290 AA 0,345 0,2	3133EMYX4	55306	FEDERAL FARM CREDIT BANK	<	05/10/2021	3,000,000.00	2,962,780.53	2,999,472.00	0.125	AA	0.187	98 (05/10/2023
3133EMAXZ 55443 FEDERAL FARM CREDIT BANK 10/13/2021 5,000,000.00 2,684,492.55 2,978,940.45 0.800 AA 0.966 1,317 09/10/2031 3133EMAL4 55473 FEDERAL FARM CREDIT BANK 10/13/2021 3,000,000.00 2,945,782.29 2,997,710.42 0.290 AA 0.345 253 10/12/2031 3133EMAS9 55477 FEDERAL FARM CREDIT BANK 10/18/2021 3,000,000.00 2,945,782.29 2,997,305.76 0.200 AA 0.345 253 10/12/2031 3133EMAS9 55503 FEDERAL FARM CREDIT BANK 11/18/2021 3,000,000.00 2,945,782.29 2,997,305.76 0.200 AA 0.418 14/5 06/26/2031 3133ENGF1 55514 FEDERAL FARM CREDIT BANK 12/03/2021 3,000,000.00 2,896,051.65 2,998,182.45 0.500 AA 0.565 303 12/01/2031 3133ENGF1 55530 FEDERAL FARM CREDIT BANK 12/09/2021 3,000,000.00 4,826,762.75 4,990,486.0 0.500 AA 0.756 303 12/01/2031 3133ENGG7 55533 FEDERAL FARM CREDIT BANK 12/09/2021 3,000,000.00 2,814,743.97 2,999,341.28 0.200 AA 0.919 677 12/09/2031 3133ENGG7 55534 FEDERAL FARM CREDIT BANK 12/09/2021 3,000,000.00 2,814,743.97 2,999,410.33 0.200 AA 0.919 677 12/09/2031 3133ENGF1 55556 FEDERAL FARM CREDIT BANK 01/18/2022 3,000,000.00 2,814,743.97 2,999,410.33 0.900 AA 0.919 677 12/09/2031 3133ENLF5 55598 FEDERAL FARM CREDIT BANK 01/18/2022 3,000,000.00 2,899,48417 2,999,610.33 0.900 AA 0.919 677 12/09/2031 3133ENLF5 55596 FEDERAL FARM CREDIT BANK 01/18/2022 3,000,000.00 2,899,48417 2,999,610.33 0.900 AA 0.919 677 12/09/2031 3133ENLF5 55596 FEDERAL FARM CREDIT BANK 02/09/2022 3,000,000.00 2,899,48613 2,995,952.00 1.180 AA 1.296 313 0.200 AA 0.919 3133ENLF5 55596 FEDERAL FARM CREDIT BANK 02/09/2022 3,000,000.00 2,898,48613 2,995,952.00 1.180 AA 1.296 313 0.200 AA 0.919 3133ENLF5 55666 FEDERAL FARM CREDIT BANK 02/09/2022 3,000,000.00 2,993,481.04 2,999,555.20 2,400 AA 0.919 303 0.900 AA	3133EM5U2	55431	FEDERAL FARM CREDIT BANK	<	09/21/2021	3,000,000.00	2,981,044.74	2,999,791.67	0.090	AA	0.138	48 (03/21/2023
3133ENAL4 55467 FEDERAL FARM CREDIT BANK 10/13/2021 3,000,000.00 4,844,524.10 4,997,938.59 0,290 AA 0,345 253 10/12/2021 3133ENAS9 55477 FEDERAL FARM CREDIT BANK 10/13/2021 3,000,000.00 2,945,782.29 2,997,305.76 0,200 AA 0,345 253 10/12/2021 3133ENDR8 55503 FEDERAL FARM CREDIT BANK 11/18/2021 3,000,000.00 2,889,891.99 2,996,891.56 0,400 AA 0,528 281 11/19/2021 3133ENDR8 55503 FEDERAL FARM CREDIT BANK 12/09/2021 3,000,000.00 2,889,695.76 2,998,818.24 0,500 AA 0,528 281 11/19/2021 31/19/2021 3,000,000.00 4,826,762.75 4,990,498.60 0,500 AA 0,720 303 12/10/2021 31/19/2021 3,000,000.00 2,814,743.97 2,999,411.28 0,920 AA 0,919 677 12/09/2021 3,133ENGO7 55534 FEDERAL FARM CREDIT BANK 12/09/2021 3,000,000.00 2,814,743.97 2,999,411.28 0,920 AA 0,919 677 12/09/2021 3,133ENLF5 55586 FEDERAL FARM CREDIT BANK 12/09/2021 3,000,000.00 2,814,743.97 2,999,401.21 0,900 AA 0,910 677 12/09/2021 3,133ENLF5 55586 FEDERAL FARM CREDIT BANK 12/09/2021 3,000,000.00 2,889,484.17 2,999,60.21 0,900 AA 0,158 351 0,118/202 3,133ENLF5 55586 FEDERAL FARM CREDIT BANK 0,118/2022 3,000,000.00 2,889,484.17 2,999,60.21 0,900 AA 1,158 351 0,118/202 3,133ENLF5 55566 FEDERAL FARM CREDIT BANK 0,209/2022 3,000,000.00 2,889,486.38 2,995,952.00 1,180 AA 1,296 373 0,209/202 3,133ENLF5 55665 FEDERAL FARM CREDIT BANK 0,209/2022 3,000,000.00 2,889,486.53 2,995,952.00 1,180 AA 1,296 373 0,209/202 3,133ENLF5 55665 FEDERAL FARM CREDIT BANK 0,209/2022 3,000,000.00 2,898,685.38 2,995,952.00 1,180 AA 1,296 373 0,209/202 3,133ENLF5 5,5566 FEDERAL FARM CREDIT BANK 0,307/2022 3,000,000.00 2,898,685.38 2,995,952.00 1,180 AA 1,296 373 0,209/202 3,133ENLF5 5,5665 FEDERAL FARM CREDIT BANK 0,407/2022 3,000,000.00 2,993,481.04 2,994,635.70	3133EM5X6	55433	FEDERAL FARM CREDIT BANK	<	09/23/2021	3,000,000.00	2,815,947.03	2,998,470.67	0.430	AA	0.455	600	09/23/2024
3133ENAL4 55473 FEDERAL FARM CREDIT BANK 10/18/2021 3,000,000.00 2,906,714.46 2,997,710.42 0.290 AA 0.395 253 10/12/23 3133ENASPS 55477 FEDERAL FARM CREDIT BANK 11/18/2021 3,000,000.00 2,996,891.59 2,996,891.56 0.400 AA 0.528 281 11/109/23 3133ENOF1 55530 FEDERAL FARM CREDIT BANK 11/18/2021 3,000,000.00 2,996,057.65 2,998.182.45 0.500 AA 0.528 281 11/109/23 3133ENOF1 55530 FEDERAL FARM CREDIT BANK 12/09/2021 3,000,000.00 2,996,057.65 2,999.182.45 0.500 AA 0.528 281 11/109/23 3133ENOF7 55533 FEDERAL FARM CREDIT BANK 12/09/2021 3,000,000.00 2,814,743.97 2,999,412.80 0.920 AA 0.919 677 12/09/23 3133ENOF7 55534 FEDERAL FARM CREDIT BANK 12/09/2021 3,000,000.00 2,814,743.97 2,999,410.33 0.920 AA 0.919 677 12/09/23 3133ENOF5 55586 FEDERAL FARM CREDIT BANK 12/09/2021 3,000,000.00 2,889,484.17 2,999,000.21 0.900 AA 0.914 677 12/09/23 3133ENDF5 55586 FEDERAL FARM CREDIT BANK 01/18/2022 3,000,000.00 2,889,484.17 2,999,000.21 0.900 AA 0.920 351 01/18/23 3133ENNJ5 55606 FEDERAL FARM CREDIT BANK 01/18/2022 3,000,000.00 2,889,484.17 2,999,600.21 0.900 AA 0.920 351 01/18/23 3133ENNJ5 55607 FEDERAL FARM CREDIT BANK 02/09/2022 3,000,000.00 2,889,484.17 2,999,582.00 1.180 AA 1.296 373 02/09/23 3133ENNJ5 55606 FEDERAL FARM CREDIT BANK 02/09/2022 3,000,000.00 2,889,485.33 2,999,592.00 1.180 AA 1.296 373 02/09/23 3133ENNJ5 55607 FEDERAL FARM CREDIT BANK 03/17/2022 5,000,000.00 2,889,485.33 2,999,592.00 1.180 AA 1.296 373 02/09/23 3133ENNJ5 55606 FEDERAL FARM CREDIT BANK 03/12/2022 5,000,000.00 2,989,685.33 2,999,592.00 1.180 AA 1.296 373 02/09/23 3133ENNJ5 55606 FEDERAL FARM CREDIT BANK 03/12/2022 5,000,000.00 4,965,076.55 4,999,684.10 3,000 3,000 3,000 3,000 3,000 3,000 3,000 3,000 3,000 3,000	3133EM4X7	55443	FEDERAL FARM CREDIT BANK	<	09/28/2021	3,000,000.00	2,684,492.55	2,978,940.45	0.800	AA	0.986	1,317	09/10/2026
3133EMS9 5547 FEDERAL FARM CREDIT BANK 10/27/2021 3,000,000.00 2,945,782.29 2,997,305.76 0,200 AA 0,418 145 06/26/203 3133EMDR8 55503 FEDERAL FARM CREDIT BANK 11/18/2021 3,000,000.00 2,899,819.99 2,996,897.56 0,400 AA 0,528 281 11/109/203 3133ENGF1 55514 FEDERAL FARM CREDIT BANK 12/09/2021 5,000,000.00 2,899,695.65 2,998,182.45 0,500 AA 0,720 303 12/01/203 3133ENGF1 55530 FEDERAL FARM CREDIT BANK 12/09/2021 3,000,000.00 2,814,743.97 2,999,411.28 0,920 AA 0,919 677 12/09/203 3133ENGF7 55534 FEDERAL FARM CREDIT BANK 12/09/2021 3,000,000.00 2,814,743.97 2,999,411.28 0,920 AA 0,914 677 12/09/203 3133ENLF5 55586 FEDERAL FARM CREDIT BANK 01/18/2002 3,000,000.00 2,889,484.17 2,999,600.21 0,900 AA 0,920 351 01/18/203 3133ENLF5 55598 FEDERAL FARM CREDIT BANK 01/209/2022 3,000,000.00 2,889,484.17 2,999,595.00 0,900 AA 0,920 351 01/18/203 3133ENLF5 55596 FEDERAL FARM CREDIT BANK 01/209/2022 3,000,000.00 2,889,484.17 2,999,595.00 0,900 AA 0,920 351 01/18/203 3133ENLF5 55566 FEDERAL FARM CREDIT BANK 02/09/2022 3,000,000.00 2,889,685.38 2,995,952.00 1,180 AA 1,296 373 02/09/203 3133ENLF5 55666 FEDERAL FARM CREDIT BANK 03/22/2022 3,000,000.00 2,898,685.38 2,995,952.00 1,180 AA 1,296 373 02/09/203 3133ENLF5 55666 FEDERAL FARM CREDIT BANK 03/22/2022 3,000,000.00 2,929,481.04 2,999,255.90 2,940,40 AA 1,875 3133ENLF4 55663 FEDERAL FARM CREDIT BANK 03/22/2022 3,000,000.00 2,923,481.04 2,999,255.90 2,440 AA 1,875 3133ENLF4 55666 FEDERAL FARM CREDIT BANK 03/22/2022 3,000,000.00 2,923,481.04 2,999,255.90 2,440 AA 2,707 42,0418/23 3133ENLF4 55705 FEDERAL FARM CREDIT BANK 04/20/2022 3,000,000.00 2,923,481.04 2,999,255.90 2,440 AA 2,707 42,0418/23 3133ENLF4 55774 FEDERAL FARM CREDIT BANK 05/04/2022 3,000,000.00	3133ENAL4	55467	FEDERAL FARM CREDIT BANK	<	10/13/2021	5,000,000.00	4,844,524.10	4,997,938.59	0.290	AA	0.345	253	10/12/2023
3133ENDR8 55503 FEDERAL FARM CREDIT BANK 11/18/2021 3,000,000.00 2,898,981.99 2,996,891.56 0,400 AA 0.528 281 11/09/2021 3133ENDF1 55514 FEDERAL FARM CREDIT BANK 12/09/2021 3,000,000.00 4,286,0762.75 4,990,498.60 0,500 AA 0.505 303 12/01/20 3133ENDF1 55530 FEDERAL FARM CREDIT BANK 12/09/2021 3,000,000.00 4,286,762.75 4,990,498.60 0,500 AA 0.70 303 12/01/20 3133ENDF07 55533 FEDERAL FARM CREDIT BANK 12/09/2021 3,000,000.00 2,814,743.97 2,999,411.28 0,920 AA 0.919 677 12/09/20 3133ENDF5 55534 FEDERAL FARM CREDIT BANK 12/09/2021 3,000,000.00 2,814,743.97 2,999,411.28 0,920 AA 0.919 677 12/09/20 3133ENDF5 55566 FEDERAL FARM CREDIT BANK 01/18/2022 3,000,000.00 2,894,841.17 2,999,600.21 0,900 AA 0,920 351 01/18/2023 3133ENDF5 55566 FEDERAL FARM CREDIT BANK 01/28/2022 3,000,000.00 2,894,841.17 2,999,182.00 0,900 AA 1.168 351 01/18/20 3133ENDF5 55566 FEDERAL FARM CREDIT BANK 01/28/2022 3,000,000.00 2,898,865.38 2,995,952.00 1.180 AA 1.296 373 02/09/20 3133ENDF5 55607 FEDERAL FARM CREDIT BANK 02/09/2022 3,000,000.00 2,898,865.38 2,995,952.00 1.180 AA 1.296 373 02/09/20 3133ENDF5 55607 FEDERAL FARM CREDIT BANK 02/09/2022 3,000,000.00 2,898,865.38 2,995,952.00 1.180 AA 1.296 373 02/09/20 3133ENDF5 55607 FEDERAL FARM CREDIT BANK 03/17/2022 5,750,000.00 5,550,401.17 5,742,253.83 1.800 AA 1.815 502 06/17/20 3133ENDF5 55603 FEDERAL FARM CREDIT BANK 03/12/2022 5,750,000.00 4,844,524.10 4,943,637.05 0.290 AA 0.291 40/18/20 3133ENDF5 55603 FEDERAL FARM CREDIT BANK 03/12/2022 3,000,000.00 2,923,481.04 2,994,365.91 2,440 AA 2,564 442 04/18/20 3133ENDF5 5571 FEDERAL FARM CREDIT BANK 05/04/2022 3,000,000.00 2,923,481.04 2,994,365.91 2,440 AA 2,564 442 04/18/20 3133ENDF5 5571 FEDERAL FARM CREDIT BANK 05/04/2022 3,000,000.00 2,923,481.04 2,994,365.91 2,440 AA 2,564 442 04/18/20 3133ENDF5 5571 FEDERAL FARM CREDIT BANK 05/04/2022 3,000,000.00 2,923,481.04 2,994,365.91 2,440 AA 2,564 442 04/18/20 3133ENDF5 5571 FEDERAL FARM CREDIT BANK 05/04/2022 3,000,000.00 2,934,481.04 2,994,365.91 2,400 AA 2,000 AA 2,000 AA 2,000 AA 2,000 AA 2,000 AA	3133ENAL4	55473	FEDERAL FARM CREDIT BANK	<	10/18/2021	3,000,000.00	2,906,714.46	2,997,710.42	0.290	AA	0.395	253	10/12/2023
3133ENGF1 55514 FEDERAL FARM CREDIT BANK 12/03/2021 3,000,000.00 2,896,057.65 2,998,182.45 0.500 AA 0.565 303 12/01/203 3133ENGF1 55530 FEDERAL FARM CREDIT BANK 12/09/2021 3,000,000.00 2,814,743.97 2,999,610.33 0.920 AA 0.919 677 12/09/203 3133ENGF1 55534 FEDERAL FARM CREDIT BANK 12/09/2021 3,000,000.00 2,814,743.97 2,999,610.33 0.920 AA 0.919 677 12/09/203 3133ENLF5 55586 FEDERAL FARM CREDIT BANK 01/18/2022 3,000,000.00 2,889,484.17 2,999,600.21 0.900 AA 0.920 351 01/18/203 3133ENLF5 55598 FEDERAL FARM CREDIT BANK 01/18/2022 3,000,000.00 2,889,484.17 2,999,600.21 0.900 AA 0.920 351 01/18/203 3133ENLF5 55596 FEDERAL FARM CREDIT BANK 02/09/2022 3,000,000.00 2,898,685.38 2,995,952.00 1.180 AA 1.296 373 02/09/203 3133ENNJ5 55606 FEDERAL FARM CREDIT BANK 02/09/2022 3,000,000.00 2,898,685.38 2,995,952.00 1.180 AA 1.296 373 02/09/203 3133ENNJ5 55607 FEDERAL FARM CREDIT BANK 03/17/2022 5,750,000.00 5,550,401.17 5,742,553.83 1.800 AA 1.296 373 02/09/203 3133ENNJ5 55663 FEDERAL FARM CREDIT BANK 03/12/2022 5,000,000.00 4,844,524.10 4,943,637.05 0.290 AA 1.913 0.255 0.017/203 3133ENNJ5 55663 FEDERAL FARM CREDIT BANK 03/12/2022 5,000,000.00 2,923,481.04 2,994,355.91 2.440 AA 2.564 442 04/18/203 3133ENNJ5 55716 FEDERAL FARM CREDIT BANK 03/12/2022 3,000,000.00 2,923,481.04 2,994,355.91 2.440 AA 2.504 442 04/18/203 3133ENNJ5 55716 FEDERAL FARM CREDIT BANK 03/12/2022 3,000,000.00 2,923,481.04 2,994,355.91 2.440 AA 2.504 442 04/18/203 3133ENNJ5 55716 FEDERAL FARM CREDIT BANK 05/02/2022 3,000,000.00 2,923,481.04 2,994,355.91 2.440 AA 2.504 442 04/18/203 3133ENNJ5 55716 FEDERAL FARM CREDIT BANK 05/02/2022 3,000,000.00 2,923,481.04 2,994,355.91 2.400 AA 2.707 442 04/18/203 3133ENNJ5 55716 FEDERA	3133EM3S9	55477	FEDERAL FARM CREDIT BANK	<	10/27/2021	3,000,000.00	2,945,782.29	2,997,305.76	0.200	AA	0.418	145	06/26/2023
3133ENGF1 55530 FEDERAL FARM CREDIT BANK 12/09/2021 5,000,000.00 4,826,762.75 4,990,498.60 0.500 AA 0.720 303 12/01/203 3133ENGG7 55533 FEDERAL FARM CREDIT BANK 12/09/2021 3,000,000.00 2,814,743.97 2,999,410.33 0.920 AA 0.919 677 12/09/203 3133ENLF5 55586 FEDERAL FARM CREDIT BANK 12/09/2021 3,000,000.00 2,889,484.17 2,999,610.33 0.920 AA 0.919 677 12/09/203 3133ENLF5 55586 FEDERAL FARM CREDIT BANK 01/18/2022 3,000,000.00 2,889,484.17 2,999,60.21 0.900 AA 0.920 351 01/18/203 3133ENLF5 55598 FEDERAL FARM CREDIT BANK 01/28/2022 3,000,000.00 2,889,484.17 2,999,182.00 0.900 AA 1.158 351 01/18/203 3133ENNJ5 55606 FEDERAL FARM CREDIT BANK 02/09/2022 3,000,000.00 2,889,685.38 2,995,952.00 1.180 AA 1.296 373 02/09/203 3133ENSB7 55667 FEDERAL FARM CREDIT BANK 03/17/2022 5,750,000.00 5,550,401.17 5,742,253.83 1.800 AA 1.296 373 02/09/203 3133ENSB7 55656 FEDERAL FARM CREDIT BANK 03/12/2022 5,000,000.00 2,923,481.04 2,994,355.91 2.440 AA 2.564 442 04/18/203 3133ENUN8 55693 FEDERAL FARM CREDIT BANK 04/20/2022 3,000,000.00 2,923,481.04 2,994,355.91 2.440 AA 2.564 442 04/18/203 3133ENUN8 55705 FEDERAL FARM CREDIT BANK 04/20/2022 3,000,000.00 2,923,481.04 2,994,355.91 2.440 AA 2.564 442 04/18/203 3133ENUN8 55705 FEDERAL FARM CREDIT BANK 04/20/2022 3,000,000.00 2,923,481.04 2,994,355.91 2.440 AA 2.564 442 04/18/203 3133ENUN8 55705 FEDERAL FARM CREDIT BANK 04/20/2022 3,000,000.00 2,923,481.04 2,994,355.91 2.440 AA 2.564 442 04/18/203 3133ENUN8 55716 FEDERAL FARM CREDIT BANK 05/10/2022 3,000,000.00 2,993,481.05 2,994,355.91 2.440 AA 2.707 420 04/18/203 3133ENWP1 55737 FEDERAL FARM CREDIT BANK 05/10/2022 3,000,000.00 2,993,481.05 4,995,269.55 4,999,684.03 2.030 AA 2.030 AA 2.030 AA 2.030 AA 2	3133ENDR8	55503	FEDERAL FARM CREDIT BANK	<	11/18/2021	3,000,000.00	2,898,981.99	2,996,891.56	0.400	AA	0.528	281	11/09/2023
3133ENGG7 55533 FEDERAL FARM CREDIT BANK 12/09/2021 3,000,000.00 2,814,743,97 2,999,411.28 0,920 AA 0,919 677 12/09/20 3133ENGG7 55534 FEDERAL FARM CREDIT BANK 12/09/2021 3,000,000.00 2,814,743,97 2,999,610.33 0,920 AA 0,914 677 12/09/20 3133ENLF5 55586 FEDERAL FARM CREDIT BANK 01/18/2022 3,000,000.00 2,889,484.17 2,992,182.00 0,900 AA 0,920 AI 01/18/20 3133ENLF5 55598 FEDERAL FARM CREDIT BANK 01/28/2022 3,000,000.00 2,889,484.17 2,992,182.00 0,900 AA 1,158 351 01/18/20 3133ENNJ5 55606 FEDERAL FARM CREDIT BANK 02/09/2022 3,000,000.00 2,889,868.38 2,995,952.00 1,180 AA 1,296 373 02/09/20 3133ENNJ5 55607 FEDERAL FARM CREDIT BANK 02/09/2022 3,000,000.00 2,889,868.38 2,995,952.00 1,180 AA 1,296 373 02/09/20 3133ENNJ5 55606 FEDERAL FARM CREDIT BANK 02/09/2022 3,000,000.00 5,550,401.17 5,742,253.83 1,800 AA 1,296 373 02/09/20 3133ENNJ5 55606 FEDERAL FARM CREDIT BANK 03/17/2022 5,750,000.00 5,550,401.17 5,742,253.83 1,800 AA 1,296 373 02/09/20 3133ENNJ6 55603 FEDERAL FARM CREDIT BANK 03/22/2022 5,000,000.00 4,844,524.10 4,943,637.05 0,290 AA 1,913 253 10/12/20 3133ENUNB 55603 FEDERAL FARM CREDIT BANK 04/22/02022 3,000,000.00 2,923,481.04 2,994,355.91 2,440 AA 2,564 442 04/18/20 3133ENUNB 55705 FEDERAL FARM CREDIT BANK 04/25/0202 3,000,000.00 2,923,481.04 2,994,355.91 2,440 AA 2,564 442 04/18/20 3133ENUNB 55705 FEDERAL FARM CREDIT BANK 04/25/0202 3,000,000.00 2,923,481.04 2,994,585.91 2,440 AA 2,564 442 04/18/20 3133ENUMP1 55737 FEDERAL FARM CREDIT BANK 05/04/2022 3,000,000.00 2,923,481.04 2,994,585.91 2,440 AA 2,000 AA 2,00	3133ENGF1	55514	FEDERAL FARM CREDIT BANK	<	12/03/2021	3,000,000.00	2,896,057.65	2,998,182.45	0.500	AA	0.565	303	12/01/2023
3133ENGQ7 55534 FEDERAL FARM CREDIT BANK 12/09/2021 3,000,000.00 2,814,743.97 2,999,610.33 0.920 AA 0.914 677 12/09/2021 3133ENLF5 55586 FEDERAL FARM CREDIT BANK 01/18/2022 3,000,000.00 2,889,484.17 2,999,602.01 0.900 AA 0.920 351 01/18/202 3133ENLF5 55598 FEDERAL FARM CREDIT BANK 01/28/2022 3,000,000.00 2,889,685.38 2,995,952.00 0.180 AA 1.296 373 02/09/202 3133ENNJ5 55606 FEDERAL FARM CREDIT BANK 02/09/2022 3,000,000.00 2,898,685.38 2,995,952.00 1.180 AA 1.296 373 02/09/202 3133ENSB7 55666 FEDERAL FARM CREDIT BANK 03/17/2022 5,750,000.00 5,550,401.17 5,742,253.83 1.800 AA 1.875 500 60/17/2022 3133ENSB7 55663 FEDERAL FARM CREDIT BANK 03/22/2022 5,000,000.00 2,923,481.04 2,993,455.91 2.40 AA 2.564 442 04/18/20 </td <td>3133ENGF1</td> <td>55530</td> <td>FEDERAL FARM CREDIT BANK</td> <td><</td> <td>12/09/2021</td> <td>5,000,000.00</td> <td>4,826,762.75</td> <td>4,990,498.60</td> <td>0.500</td> <td>AA</td> <td>0.720</td> <td>303</td> <td>12/01/2023</td>	3133ENGF1	55530	FEDERAL FARM CREDIT BANK	<	12/09/2021	5,000,000.00	4,826,762.75	4,990,498.60	0.500	AA	0.720	303	12/01/2023
3133ENLF5 55586 FEDERAL FARM CREDIT BANK 01/18/2022 3,000,000.00 2,889,484.17 2,999,060.21 0.900 AA 0,920 351 01/18/2023 3,000,000.00 2,889,484.17 2,999,060.21 0.900 AA 1,182 351 01/18/2023 3,000,000.00 2,889,484.17 2,999,952.00 1,180 AA 1.296 373 02/09/2023 3,000,000.00 2,898,685.38 2,995,952.00 1,180 AA 1.875 502 06/17/2023 3,000,000.00 4,844,524.10 <t< td=""><td>3133ENGQ7</td><td>55533</td><td>FEDERAL FARM CREDIT BANK</td><td><</td><td>12/09/2021</td><td>3,000,000.00</td><td>2,814,743.97</td><td>2,999,341.28</td><td>0.920</td><td>AA</td><td>0.919</td><td>677</td><td>12/09/2024</td></t<>	3133ENGQ7	55533	FEDERAL FARM CREDIT BANK	<	12/09/2021	3,000,000.00	2,814,743.97	2,999,341.28	0.920	AA	0.919	677	12/09/2024
3133ENLF5 55598 FEDERAL FARM CREDIT BANK 01/28/2022 3,000,000.00 2,889,484.17 2,992,182.00 0,900 AA 1.158 351 01/18/203 3133ENNJ5 55606 FEDERAL FARM CREDIT BANK 02/09/2022 3,000,000.00 2,898,685.38 2,995,952.00 1.180 AA 1.296 373 02/09/203 3133ENNJ5 55607 FEDERAL FARM CREDIT BANK 02/09/2022 3,000,000.00 2,898,685.38 2,995,952.00 1.180 AA 1.296 373 02/09/203 3133ENNJ5 55666 FEDERAL FARM CREDIT BANK 03/17/2022 5,750,000.00 5,550,401.17 5,742,253.83 1.800 AA 1.875 502 06/17/203 3133ENNJ6 55663 FEDERAL FARM CREDIT BANK 03/22/2022 5,000,000.00 4,844,524.10 4,943,637.05 0.290 AA 1.913 253 10/12/203 3133ENUNB 55693 FEDERAL FARM CREDIT BANK 04/20/2022 3,000,000.00 2,923,481.04 2,994,355.91 2,440 AA 2,564 442 04/18/203 3133ENUNB 55705 FEDERAL FARM CREDIT BANK 04/20/2022 3,000,000.00 2,923,481.04 2,994,355.91 2,440 AA 2,707 442 04/18/203 3133ENUNB 55716 FEDERAL FARM CREDIT BANK 04/20/2022 3,000,000.00 2,923,481.04 2,999,585.09 2,440 AA 2,707 442 04/18/203 3133ENUNB 55716 FEDERAL FARM CREDIT BANK 05/04/2022 3,000,000.00 4,965,207.65 4,999,684.03 2,030 AA 2,027 90 50/02/203 3133ENWP1 55737 FEDERAL FARM CREDIT BANK 05/04/2022 3,000,000.00 4,965,207.65 4,999,684.03 2,030 AA 2,058 470 05/16/203 3133ENWP4 55770 FEDERAL FARM CREDIT BANK 06/09/2022 5,000,000.00 4,964,926.95 4,979,255.63 0.125 AA 2,058 470 05/16/203 3133ENWP4 55774 FEDERAL FARM CREDIT BANK 06/09/2022 5,000,000.00 4,964,926.95 4,979,255.63 0.125 AA 2,200 71 04/13/203 3133ENWP3 5582 FEDERAL FARM CREDIT BANK 06/09/2022 5,000,000.00 4,964,926.95 4,979,065.73 0.125 AA 2,200 71 04/13/203 3133ENWP3 55979 FEDERAL FARM CREDIT BANK 06/09/2022 5,000,000.00 4,964,926.95 4,979,066.54 3.125 AA 3,255 388 08/08/203 3133ENWP3 55893 FEDERAL FARM	3133ENGQ7	55534	FEDERAL FARM CREDIT BANK	<	12/09/2021	3,000,000.00	2,814,743.97	2,999,610.33	0.920	AA	0.914	677	12/09/2024
3133ENNJ5 55606 FEDERAL FARM CREDIT BANK 02/09/2022 3,000,000.00 2,898,685.38 2,995,952.00 1.180 AA 1.296 373 02/09/2022 3133ENNJ5 55607 FEDERAL FARM CREDIT BANK 02/09/2022 3,000,000.00 2,898,685.38 2,995,952.00 1.180 AA 1.296 373 02/09/202 3133ENNJ5 55607 FEDERAL FARM CREDIT BANK 03/17/2022 5,750,000.00 5,550,401.17 5,742,253.83 1.800 AA 1.296 373 02/09/202 3133ENNJ6 55663 FEDERAL FARM CREDIT BANK 03/12/2022 5,000,000.00 4,844,524.10 4,943,637.05 0.290 AA 1.913 253 10/12/202 3133ENUNB 55693 FEDERAL FARM CREDIT BANK 04/20/2022 3,000,000.00 2,923,481.04 2,989,255.29 2.440 AA 2.707 442 04/18/20 3133ENW56 55716 FEDERAL FARM CREDIT BANK 05/02/2022 5,000,000.00 2,960,385.69 2,983,161.95 0.375 AA 2.180 111 05/23/20 <td>3133ENLF5</td> <td>55586</td> <td>FEDERAL FARM CREDIT BANK</td> <td><</td> <td>01/18/2022</td> <td>3,000,000.00</td> <td>2,889,484.17</td> <td>2,999,060.21</td> <td>0.900</td> <td>AA</td> <td>0.920</td> <td>351</td> <td>01/18/2024</td>	3133ENLF5	55586	FEDERAL FARM CREDIT BANK	<	01/18/2022	3,000,000.00	2,889,484.17	2,999,060.21	0.900	AA	0.920	351	01/18/2024
3133ENNJ5 55607 FEDERAL FARM CREDIT BANK 02/09/2022 3,000,000.00 2,898,685.38 2,995,952.00 1.180 AA 1.296 373 02/09/202 3133ENSB7 55656 FEDERAL FARM CREDIT BANK 03/17/2022 5,750,000.00 5,550,401.17 5,742,253.83 1.800 AA 1.875 502 06/17/20 1.135 55663 FEDERAL FARM CREDIT BANK 03/22/2022 5,000,000.00 4,844,524.10 4,943,637.05 0.290 AA 1.913 253 10/12/20 1.135	3133ENLF5	55598	FEDERAL FARM CREDIT BANK	<	01/28/2022	3,000,000.00	2,889,484.17	2,992,182.00	0.900	AA	1.158	351	01/18/2024
3133ENSB7 55656 FEDERAL FARM CREDIT BANK 03/17/2022 5,750,000.00 5,550,401.17 5,742,253.83 1.800 AA 1.875 502 06/17/202 13/133ENAL4 55663 FEDERAL FARM CREDIT BANK 03/22/2022 5,000,000.00 4,844,524.10 4,943,637.05 0.290 AA 1.913 253 10/12/20 13/133ENUNB 55693 FEDERAL FARM CREDIT BANK 04/20/2022 3,000,000.00 2,923,481.04 2,994,355.91 2,440 AA 2.564 442 04/18/20 13/133ENUNB 55705 FEDERAL FARM CREDIT BANK 04/25/2022 3,000,000.00 2,923,481.04 2,999,655.29 2,440 AA 2.707 442 04/18/20 13/133ENUNB 55706 FEDERAL FARM CREDIT BANK 05/02/2022 5,000,000.00 4,965,207.65 4,999,684.03 2,030 AA 2.027 90 05/02/20 13/133ENUMB 55701 FEDERAL FARM CREDIT BANK 05/02/2022 5,000,000.00 2,960,385.69 2,983,161.95 0.375 AA 2.180 11 05/23/20 13/133ENUMP 55737 FEDERAL FARM CREDIT BANK 05/16/2022 4,000,000.00 2,960,385.69 2,983,161.95 0.375 AA 2.658 470 05/16/20 13/133ENWP4 55770 FEDERAL FARM CREDIT BANK 06/09/2022 5,000,000.00 4,954,926.95 4,979,252.63 0.125 AA 2.658 470 05/16/20 13/133ENWY4 55774 FEDERAL FARM CREDIT BANK 06/09/2022 5,000,000.00 4,954,926.95 4,979,252.63 0.125 AA 2.387 98 05/10/20 13/133ENWY2 55784 FEDERAL FARM CREDIT BANK 06/13/2022 4,659,000.00 4,601,198.16 4,630,088.57 0.125 AA 2.387 98 05/10/20 13/133ENWY2 55797 FEDERAL FARM CREDIT BANK 06/13/2022 5,000,000.00 2,947,267.77 2,990,103.40 3.250 AA 3.452 502 06/17/20 13/133ENWP3 5582 FEDERAL FARM CREDIT BANK 06/2022 5,000,000.00 4,954,926.95 4,973,066.54 4,973,066.54 4,973,066.54 4,999,166.98 4.125 AA 2.829 71 04/13/20 13/133ENWP3 5585 FEDERAL FARM CREDIT BANK 09/20/2022 5,000,000.00 4,954,926.95 4,999,166.98 4.125 AA 4.097 258 10/17/20 13/133ENN63 55858 FEDERAL FARM CREDIT BANK 09/20/2022 5,000,000.00 4,974,061.25 4,999,166.98 4.125 AA 4.097 258 10/17/20 13/130ALRG1 55221 FEDERAL FARM CREDIT BANK 09/20/2022 5,000,000.00 4,974,061.25 4,999,166.98 4.125 AA 4.111 258 10/17/20 13/130ALRG1 55221 FEDERAL FARM CREDIT BANK 09/20/2022 5,000,000.00 4,974,061.25 4,999,166.98 4.125 AA 4.111 258 10/17/20 13/130ALRG1 55221 FEDERAL FARM CREDIT BANK 09/20/2022 5,000,000.00 4,971,452.15 4,	3133ENNJ5	55606	FEDERAL FARM CREDIT BANK	<	02/09/2022	3,000,000.00	2,898,685.38	2,995,952.00	1.180	AA	1.296	373	02/09/2024
3133ENAL4 55663 FEDERAL FARM CREDIT BANK 03/22/2022 5,000,000.00 4,844,524.10 4,943,637.05 0.290 AA 1.913 253 10/12/20 13/13/13/14/15/15/15/15/15/15/15/15/15/15/15/15/15/	3133ENNJ5	55607	FEDERAL FARM CREDIT BANK	<	02/09/2022	3,000,000.00	2,898,685.38	2,995,952.00	1.180	AA	1.296	373	02/09/2024
3133ENUN8 55693 FEDERAL FARM CREDIT BANK 04/20/2022 3,000,000.00 2,923,481.04 2,994,355.91 2.440 AA 2.564 442 04/18/20 3133ENUN8 55705 FEDERAL FARM CREDIT BANK 04/25/2022 3,000,000.00 2,923,481.04 2,989,255.29 2.440 AA 2.707 442 04/18/20 3133ENUN8 55705 FEDERAL FARM CREDIT BANK 05/02/2022 5,000,000.00 4,965,207.65 4,999,684.03 2.030 AA 2.027 90 05/02/20 3133ENEW6 55721 FEDERAL FARM CREDIT BANK 05/04/2022 3,000,000.00 2,960,385.69 2,983,161.95 0.375 AA 2.180 111 05/23/20 3133ENWP1 55737 FEDERAL FARM CREDIT BANK 05/16/2022 4,000,000.00 3,900,465.20 3,996,512.50 2.625 AA 2.658 470 05/16/20 3133EMVP4 55770 FEDERAL FARM CREDIT BANK 06/09/2022 5,000,000.00 4,954,926.95 4,979,252.63 0.125 AA 2.200 71 04/13/20 3133EMYX4 55774 FEDERAL FARM CREDIT BANK 06/13/2022 4,659,000.00 4,601,198.16 4,630,088.57 0.125 AA 2.387 98 05/10/20 3133EMY24 55794 FEDERAL FARM CREDIT BANK 06/17/2022 3,000,000.00 2,947,267.77 2,990,103.40 3.250 AA 3.452 502 06/17/20 3133EMY24 55797 FEDERAL FARM CREDIT BANK 06/29/2022 5,000,000.00 4,954,926.95 4,973,065.73 0.125 AA 2.829 71 04/13/20 3133ENY39 55822 FEDERAL FARM CREDIT BANK 08/08/2022 5,000,000.00 4,954,926.95 4,973,065.73 0.125 AA 2.829 71 04/13/20 3133ENY39 55822 FEDERAL FARM CREDIT BANK 08/08/2022 5,000,000.00 4,954,926.95 4,973,065.73 0.125 AA 2.829 71 04/13/20 3133ENN63 55857 FEDERAL FARM CREDIT BANK 08/08/2022 5,000,000.00 4,954,926.95 4,979,06.98 4.125 AA 3.255 188 08/08/20 3133ENN63 55858 FEDERAL FARM CREDIT BANK 09/20/2022 5,000,000.00 4,974,061.25 4,999,106.98 4.125 AA 4.097 258 10/17/20 3133ENN63 55858 FEDERAL FARM CREDIT BANK 09/20/2022 5,000,000.00 4,974,061.25 4,999,106.98 4.125 AA 4.011 258 10/17/20 3133ENN63 55858 FEDERAL FARM CREDIT BANK 09/20/2022 5,000,000.00 4,974,061.25 4,999,106.98 4.125 AA 4.011 258 10/17/20 3133ENN63 55858 FEDERAL FARM CREDIT BANK 09/20/2022 5,000,000.00 4,974,061.25 4,999,106.98 4.125 AA 4.017 258 10/17/20 3133ENN63 55858 FEDERAL FARM CREDIT BANK 09/20/2022 5,000,000.00 4,974,061.25 4,999,165.14 4.125 AA 4.111 258 10/17/20 3130ALRG1 55521 FEDERAL HOME L	3133ENSB7	55656	FEDERAL FARM CREDIT BANK	<	03/17/2022	5,750,000.00	5,550,401.17	5,742,253.83	1.800	AA	1.875	502	06/17/2024
3133ENUN8 55705 FEDERAL FARM CREDIT BANK 04/25/2022 3,000,000.00 2,923,481.04 2,989,255.29 2.440 AA 2.707 442 04/18/20 3133ENUS6 55716 FEDERAL FARM CREDIT BANK 05/02/2022 5,000,000.00 4,965,207.65 4,999,684.03 2.030 AA 2.027 90 05/02/20 3133ENUS6 55721 FEDERAL FARM CREDIT BANK 05/04/2022 3,000,000.00 2,960,385.69 2,983,161.95 0.375 AA 2.180 111 05/23/20 3133ENUP1 55737 FEDERAL FARM CREDIT BANK 05/16/2022 4,000,000.00 3,900,465.20 3,996,512.50 2.625 AA 2.658 470 05/16/20 3133EMVP4 55770 FEDERAL FARM CREDIT BANK 06/09/2022 5,000,000.00 4,954,926.95 4,979,252.63 0.125 AA 2.200 71 04/13/20 3133EMYX4 55774 FEDERAL FARM CREDIT BANK 06/17/2022 4,659,000.00 4,601,198.16 4,630,088.57 0.125 AA 2.387 98 05/10/20 3133EMYX2 55784 FEDERAL FARM CREDIT BANK 06/17/2022 3,000,000.00 2,947,267.77 2,990,103.40 3.250 AA 3.452 502 06/17/20 3133EMVP4 55797 FEDERAL FARM CREDIT BANK 06/29/2022 5,000,000.00 4,954,926.95 4,973,065.73 0.125 AA 3.452 502 06/17/20 3133EMYP3 5582 FEDERAL FARM CREDIT BANK 08/08/2022 5,000,000.00 4,954,926.95 4,973,065.73 0.125 AA 3.255 188 08/08/20 3133ENN63 55857 FEDERAL FARM CREDIT BANK 09/20/2022 5,000,000.00 4,974,061.25 4,999,106.98 4.125 AA 4.097 258 10/17/20 3133ENN63 55858 FEDERAL FARM CREDIT BANK 09/20/2022 5,000,000.00 4,974,061.25 4,999,106.98 4.125 AA 4.111 258 10/17/20 3133ENN63 55858 FEDERAL FARM CREDIT BANK 09/20/2022 5,000,000.00 4,974,061.25 4,999,106.98 4.125 AA 4.111 258 10/17/20 3133ENN63 55858 FEDERAL FARM CREDIT BANK 09/20/2022 5,000,000.00 4,974,061.25 4,999,106.98 4.125 AA 4.111 258 10/17/20 3133ENN63 55858 FEDERAL FARM CREDIT BANK 09/20/2022 5,000,000.00 4,974,061.25 4,999,106.98 4.125 AA 4.111 258 10/17/20 3133ENN63 55858 FEDERAL FARM CREDIT BANK 09/20/2022 5,000,000.00 4,974,061.25 4,999,106.98 4.125 AA 4.111 258 10/17/20 3133ENN63 55858 FEDERAL FARM CREDIT BANK 09/20/2022 5,000,000.00 4,974,061.25 4,999,106.98 4.125 AA 4.111 258 10/17/20 3133ENN63 55858 FEDERAL FARM CREDIT BANK 09/20/2022 5,000,000.00 4,971,452.15 4,999,648.12 0.125 AA 0.178 44 03/17/20 3133ENN63 55858 FEDERAL FARM	3133ENAL4	55663	FEDERAL FARM CREDIT BANK	<	03/22/2022	5,000,000.00	4,844,524.10	4,943,637.05	0.290	AA	1.913	253	10/12/2023
3133ENVS6 55716 FEDERAL FARM CREDIT BANK 05/02/2022 5,000,000.00 4,965,207.65 4,999,684.03 2.030 AA 2.027 90 05/02/20 3133ENWB6 55721 FEDERAL FARM CREDIT BANK 05/04/2022 3,000,000.00 2,960,385.69 2,983,161.95 0.375 AA 2.180 111 05/23/20 3133ENWP1 55737 FEDERAL FARM CREDIT BANK 05/16/2022 4,000,000.00 3,900,465.20 3,996,512.50 2.625 AA 2.658 470 05/16/20 3133EMVP4 55770 FEDERAL FARM CREDIT BANK 06/09/2022 5,000,000.00 4,954,926.95 4,979,252.63 0.125 AA 2.200 71 04/13/20 3133EMYX4 55774 FEDERAL FARM CREDIT BANK 06/13/2022 4,659,000.00 4,601,198.16 4,630,088.57 0.125 AA 2.387 98 05/10/20 3133EMYX2 55784 FEDERAL FARM CREDIT BANK 06/17/2022 3,000,000.00 2,947,267.77 2,990,103.40 3.250 AA 3.452 502 06/17/20 3133EMVP4 55797 FEDERAL FARM CREDIT BANK 06/29/2022 5,000,000.00 4,954,926.95 4,973,065.73 0.125 AA 2.829 71 04/13/20 3133EMYP4 55797 FEDERAL FARM CREDIT BANK 06/29/2022 5,000,000.00 4,954,926.95 4,973,065.73 0.125 AA 2.829 71 04/13/20 3133EMN63 55857 FEDERAL FARM CREDIT BANK 09/20/2022 5,000,000.00 4,954,926.95 4,973,065.73 0.125 AA 3.255 188 08/08/20 3133ENN63 55858 FEDERAL FARM CREDIT BANK 09/20/2022 5,000,000.00 4,974,061.25 4,999,106.98 4.125 AA 4.097 258 10/17/20 3133ENN63 55858 FEDERAL FARM CREDIT BANK 09/20/2022 3,000,000.00 4,974,061.25 4,999,165.14 4.125 AA 4.111 258 10/17/20 3130ALRG1 55221 FEDERAL HOME LOAN BANK 03/18/2021 5,000,000.00 4,971,452.15 4,999,648.12 0.125 AA 0.178 44 03/17/20 3130ALRG1 55221 FEDERAL HOME LOAN BANK 03/18/2021 5,000,000.00 4,971,452.15 4,999,648.12 0.125 AA 0.178 44 03/17/20 3130ALRG1	3133ENUN8	55693	FEDERAL FARM CREDIT BANK	<	04/20/2022	3,000,000.00	2,923,481.04	2,994,355.91	2.440	AA	2.564	442	04/18/2024
3133ENEW6 55721 FEDERAL FARM CREDIT BANK 05/04/2022 3,000,000.00 2,960,385.69 2,983,161.95 0.375 AA 2.180 111 05/23/20 3133ENWP1 55737 FEDERAL FARM CREDIT BANK 05/16/2022 4,000,000.00 3,900,465.20 3,996,512.50 2.625 AA 2.658 470 05/16/20 3133ENWP4 55770 FEDERAL FARM CREDIT BANK 06/09/2022 5,000,000.00 4,954,926.95 4,979,252.63 0.125 AA 2.200 71 04/13/20 3133ENYX4 55774 FEDERAL FARM CREDIT BANK 06/13/2022 4,659,000.00 4,601,198.16 4,630,088.57 0.125 AA 2.387 98 05/10/20 3133ENYX2 55784 FEDERAL FARM CREDIT BANK 06/17/2022 3,000,000.00 2,947,267.77 2,990,103.40 3.250 AA 3.452 502 06/17/20 3133ENYP4 55797 FEDERAL FARM CREDIT BANK 06/29/2022 5,000,000.00 4,954,926.95 4,973,065.73 0.125 AA 2.829 71 04/13/20 3133ENF39 55822 FEDERAL FARM CREDIT BANK 08/08/2022 5,000,000.00 4,954,926.95 4,973,065.73 0.125 AA 3.255 188 08/08/20 3133ENN63 55857 FEDERAL FARM CREDIT BANK 09/20/2022 5,000,000.00 4,974,061.25 4,999,106.98 4.125 AA 4.097 258 10/17/20 3133ENN63 55858 FEDERAL FARM CREDIT BANK 09/20/2022 3,000,000.00 4,974,061.25 4,999,165.14 4.125 AA 4.111 258 10/17/20 3130ALRG1 55221 FEDERAL HOME LOAN BANK 03/18/2021 5,000,000.00 4,971,452.15 4,999,648.12 0.125 AA 0.178 44 03/17/20	3133ENUN8	55705	FEDERAL FARM CREDIT BANK	<	04/25/2022	3,000,000.00	2,923,481.04	2,989,255.29	2.440	AA	2.707	442	04/18/2024
3133ENWP1 55737 FEDERAL FARM CREDIT BANK 05/16/2022 4,000,000.00 3,900,465.20 3,996,512.50 2.625 AA 2.658 470 05/16/20 3133EMVP4 55770 FEDERAL FARM CREDIT BANK 06/09/2022 5,000,000.00 4,954,926.95 4,979,252.63 0.125 AA 2.200 71 04/13/20 3133EMYX4 55774 FEDERAL FARM CREDIT BANK 06/13/2022 4,659,000.00 4,601,198.16 4,630,088.57 0.125 AA 2.387 98 05/10/20 3133EMYX2 55784 FEDERAL FARM CREDIT BANK 06/17/2022 3,000,000.00 2,947,267.77 2,990,103.40 3.250 AA 3.452 502 06/17/20 3133EMVP4 55797 FEDERAL FARM CREDIT BANK 06/29/2022 5,000,000.00 4,954,926.95 4,973,065.73 0.125 AA 2.829 71 04/13/20 3133ENF39 55822 FEDERAL FARM CREDIT BANK 08/08/2022 5,000,000.00 4,952,194.85 4,995,566.54 3.125 AA 3.255 188 08/08/20 3133ENN63 55857 FEDERAL FARM CREDIT BANK 09/20/2022 5,000,000.00 4,974,061.25 4,999,106.98 4.125 AA 4.097 258 10/17/20 3130ALRG1 55221 FEDERAL HOME LOAN BANK 03/18/2021 5,000,000.00 4,971,452.15 4,999,648.12 0.125 AA 0.178 44 03/17/20 3130ALRG1 55221 FEDERAL HOME LOAN BANK 03/18/2021 5,000,000.00 4,971,452.15 4,999,648.12 0.125 AA 0.178 44 03/17/20 3130ALRG1	3133ENVS6	55716	FEDERAL FARM CREDIT BANK	<	05/02/2022	5,000,000.00	4,965,207.65	4,999,684.03	2.030	AA	2.027	90 (05/02/2023
3133EMVP4 55770 FEDERAL FARM CREDIT BANK 06/09/2022 5,000,000.00 4,954,926.95 4,979,252.63 0.125 AA 2.200 71 04/13/20 13/33EMYX4 55774 FEDERAL FARM CREDIT BANK 06/13/2022 4,659,000.00 4,601,198.16 4,630,088.57 0.125 AA 2.387 98 05/10/20 13/33EMYX2 55784 FEDERAL FARM CREDIT BANK 06/17/2022 3,000,000.00 2,947,267.77 2,990,103.40 3.250 AA 3.452 502 06/17/20 13/33EMVP4 55797 FEDERAL FARM CREDIT BANK 06/29/2022 5,000,000.00 4,954,926.95 4,973,065.73 0.125 AA 2.829 71 04/13/20 13/33EMYS9 55822 FEDERAL FARM CREDIT BANK 08/08/2022 5,000,000.00 4,952,194.85 4,995,566.54 3.125 AA 3.255 188 08/08/20 13/33ENN63 55857 FEDERAL FARM CREDIT BANK 09/20/2022 5,000,000.00 4,974,061.25 4,999,106.98 4.125 AA 4.097 258 10/17/20 13/33ENN63 55858 FEDERAL FARM CREDIT BANK 09/20/2022 3,000,000.00 2,984,436.75 2,999,165.14 4.125 AA 4.111 258 10/17/20 13/30ALRG1 55221 FEDERAL HOME LOAN BANK 03/18/2021 5,000,000.00 4,971,452.15 4,999,648.12 0.125 AA 0.178 44 03/17/20	3133ENEW6	55721	FEDERAL FARM CREDIT BANK	<	05/04/2022	3,000,000.00	2,960,385.69	2,983,161.95	0.375	AA	2.180	111 (05/23/2023
3133EMYX4 55774 FEDERAL FARM CREDIT BANK 06/13/2022 4,659,000.00 4,601,198.16 4,630,088.57 0.125 AA 2.387 98 05/10/20 3133ENYX2 55784 FEDERAL FARM CREDIT BANK 06/17/2022 3,000,000.00 2,947,267.77 2,990,103.40 3.250 AA 3.452 502 06/17/20 3133EMVP4 55797 FEDERAL FARM CREDIT BANK 06/29/2022 5,000,000.00 4,954,926.95 4,973,065.73 0.125 AA 2.829 71 04/13/20 3133ENY39 55822 FEDERAL FARM CREDIT BANK 08/08/2022 5,000,000.00 4,952,194.85 4,995,566.54 3.125 AA 3.255 188 08/08/20 3133ENN63 55857 FEDERAL FARM CREDIT BANK 09/20/2022 5,000,000.00 4,974,061.25 4,999,106.98 4.125 AA 4.097 258 10/17/20 3133ENN63 55858 FEDERAL FARM CREDIT BANK 09/20/2022 3,000,000.00 4,974,061.25 4,999,165.14 4.125 AA 4.111 258 10/17/20 3130ALRG1 55221 FEDERAL HOME LOAN BANK 03/18/2021 5,000,000.00 4,971,452.15 4,999,648.12 0.125 AA 0.178 44 03/17/20	3133ENWP1	55737	FEDERAL FARM CREDIT BANK	<	05/16/2022	4,000,000.00	3,900,465.20	3,996,512.50	2.625	AA	2.658	470	05/16/2024
3133ENYX2 55784 FEDERAL FARM CREDIT BANK 06/17/2022 3,000,000.00 2,947,267.77 2,990,103.40 3.250 AA 3.452 502 06/17/20 3133EMVP4 55797 FEDERAL FARM CREDIT BANK 06/29/2022 5,000,000.00 4,954,926.95 4,973,065.73 0.125 AA 2.829 71 04/13/20 3133ENF39 55822 FEDERAL FARM CREDIT BANK 08/08/2022 5,000,000.00 4,952,194.85 4,995,566.54 3.125 AA 3.255 188 08/08/20 3133ENN63 55857 FEDERAL FARM CREDIT BANK 09/20/2022 5,000,000.00 4,974,061.25 4,999,106.98 4.125 AA 4.097 258 10/17/20 3133ENN63 55858 FEDERAL FARM CREDIT BANK 09/20/2022 3,000,000.00 2,984,436.75 2,999,165.14 4.125 AA 4.111 258 10/17/20 3130ALRG1 55221 FEDERAL HOME LOAN BANK 03/18/2021 5,000,000.00 4,971,452.15 4,999,648.12 0.125 AA 0.178 44 03/17/20	3133EMVP4	55770	FEDERAL FARM CREDIT BANK	<	06/09/2022	5,000,000.00	4,954,926.95	4,979,252.63	0.125	AA	2.200	71 (04/13/2023
3133EMVP4 55797 FEDERAL FARM CREDIT BANK 06/29/2022 5,000,000.00 4,954,926.95 4,973,065.73 0.125 AA 2.829 71 04/13/20 3133ENF39 55822 FEDERAL FARM CREDIT BANK 08/08/2022 5,000,000.00 4,952,194.85 4,995,566.54 3.125 AA 3.255 188 08/08/20 3133ENN63 55857 FEDERAL FARM CREDIT BANK 09/20/2022 5,000,000.00 4,974,061.25 4,999,106.98 4.125 AA 4.097 258 10/17/20 3133ENN63 55858 FEDERAL FARM CREDIT BANK 09/20/2022 3,000,000.00 2,984,436.75 2,999,165.14 4.125 AA 4.111 258 10/17/20 3130ALRG1 55221 FEDERAL HOME LOAN BANK 03/18/2021 5,000,000.00 4,971,452.15 4,999,648.12 0.125 AA 0.178 44 03/17/20	3133EMYX4	55774	FEDERAL FARM CREDIT BANK	<	06/13/2022	4,659,000.00	4,601,198.16	4,630,088.57	0.125	AA	2.387	98 (05/10/2023
3133ENF39 55822 FEDERAL FARM CREDIT BANK 08/08/2022 5,000,000.00 4,952,194.85 4,995,566.54 3.125 AA 3.255 188 08/08/20 3133ENN63 55857 FEDERAL FARM CREDIT BANK 09/20/2022 5,000,000.00 4,974,061.25 4,999,106.98 4.125 AA 4.097 258 10/17/20 3133ENN63 55858 FEDERAL FARM CREDIT BANK 09/20/2022 3,000,000.00 2,984,436.75 2,999,165.14 4.125 AA 4.111 258 10/17/20 3130ALRG1 55221 FEDERAL HOME LOAN BANK 03/18/2021 5,000,000.00 4,971,452.15 4,999,648.12 0.125 AA 0.178 44 03/17/20	3133ENYX2	55784	FEDERAL FARM CREDIT BANK	<	06/17/2022	3,000,000.00	2,947,267.77	2,990,103.40	3.250	AA	3.452	502	06/17/2024
3133ENN63 55857 FEDERAL FARM CREDIT BANK 09/20/2022 5,000,000.00 4,974,061.25 4,999,106.98 4.125 AA 4.097 258 10/17/20 3133ENN63 55858 FEDERAL FARM CREDIT BANK 09/20/2022 3,000,000.00 2,984,436.75 2,999,165.14 4.125 AA 4.111 258 10/17/20 3130ALRG1 55221 FEDERAL HOME LOAN BANK 03/18/2021 5,000,000.00 4,971,452.15 4,999,648.12 0.125 AA 0.178 44 03/17/20	3133EMVP4	55797	FEDERAL FARM CREDIT BANK	<	06/29/2022	5,000,000.00	4,954,926.95	4,973,065.73	0.125	AA	2.829	71 (04/13/2023
3133ENN63 55857 FEDERAL FARM CREDIT BANK 09/20/2022 5,000,000.00 4,974,061.25 4,999,106.98 4.125 AA 4.097 258 10/17/20 3133ENN63 55858 FEDERAL FARM CREDIT BANK 09/20/2022 3,000,000.00 2,984,436.75 2,999,165.14 4.125 AA 4.111 258 10/17/20 3130ALRG1 55221 FEDERAL HOME LOAN BANK 03/18/2021 5,000,000.00 4,971,452.15 4,999,648.12 0.125 AA 0.178 44 03/17/20	3133ENF39	55822	FEDERAL FARM CREDIT BANK	<	08/08/2022	5,000,000.00	4,952,194.85	4,995,566.54	3.125	AA	3.255	188	08/08/2023
3133ENN63 55858 FEDERAL FARM CREDIT BANK 09/20/2022 3,000,000.00 2,984,436.75 2,999,165.14 4.125 AA 4.111 258 10/17/20 3130ALRG1 55221 FEDERAL HOME LOAN BANK 03/18/2021 5,000,000.00 4,971,452.15 4,999,648.12 0.125 AA 0.178 44 03/17/20													
3130ALRG1 55221 FEDERAL HOME LOAN BANK 03/18/2021 5,000,000.00 4,971,452.15 4,999,648.12 0.125 AA 0.178 44 03/17/20	3133ENN63	55858	FEDERAL FARM CREDIT BANK	<	09/20/2022	3,000,000.00	2,984,436.75	2,999,165.14	4.125	AA	4.111	258	10/17/2023
			FEDERAL HOME LOAN BANK							AA			

Portfolio POOL AP PM (PRF_PM2) 7.3.11

City Pool Portfolio Portfolio Management Portfolio Details - Investments January 31, 2023

CUSIP	Investment #	laarran	verage alance	Purchase Date	Par Value	Market Value	Book Value	Stated Rate	S&P	YTM Days t 360 Maturit	
Federal Agency	/ Issues-Coupon/Bu	ullet									
3130AMRY0	55349	FEDERAL HOME LOAN BANK		06/04/2021	4,000,000.00	3,939,865.28	3,999,379.83	0.125	AA	0.169 12	1 06/02/2023
3130ANYM6	55422	FEDERAL HOME LOAN BANK		09/10/2021	3,000,000.00	2,919,839.55	2,998,140.51	0.125	AA	0.230 20	8 08/28/2023
3130APR72	55485	FEDERAL HOME LOAN BANK		11/01/2021	3,000,000.00	2,895,012.57	2,999,308.91	0.500	AA	0.520 31	0 12/08/2023
3130APU29	55494	FEDERAL HOME LOAN BANK		11/12/2021	5,000,000.00	4,839,808.10	4,999,108.23	0.500	AA	0.516 28	1 11/09/2023
3130AQF57	55565	FEDERAL HOME LOAN BANK		01/04/2022	3,000,000.00	2,889,932.76	2,995,511.44	0.625	AA	0.784 32	4 12/22/2023
3130AQF40	55568	FEDERAL HOME LOAN BANK		01/05/2022	3,000,000.00	2,821,787.19	2,998,385.70	1.000	AA	1.015 68	8 12/20/2024
3130AQF57	55580	FEDERAL HOME LOAN BANK		01/12/2022	5,000,000.00	4,816,554.60	4,986,426.29	0.625	AA	0.920 32	4 12/22/2023
3130AQF57	55590	FEDERAL HOME LOAN BANK		01/19/2022	3,000,000.00	2,889,932.76	2,989,458.42	0.625	AA	1.010 32	4 12/22/2023
3130ARHG9	55668	FEDERAL HOME LOAN BANK		03/25/2022	5,000,000.00	4,852,977.20	4,996,816.88	2.125	AA	2.156 39	2 02/28/2024
3130ARHG9	55669	FEDERAL HOME LOAN BANK		03/25/2022	4,000,000.00	3,882,381.76	3,997,453.51	2.125	AA	2.156 39	2 02/28/2024
3130ARHG9	55670	FEDERAL HOME LOAN BANK		03/29/2022	5,000,000.00	4,852,977.20	4,990,867.02	2.125	AA	2.268 39	2 02/28/2024
3130ASDS5	55772	FEDERAL HOME LOAN BANK		06/10/2022	3,000,000.00	2,924,512.08	2,995,218.54	2.750	AA	2.828 51	3 06/28/2024
3130ASDS5	55773	FEDERAL HOME LOAN BANK		06/10/2022	4,000,000.00	3,899,349.44	3,993,624.72	2.750	AA	2.828 51	3 06/28/2024
3130ASDS5	55776	FEDERAL HOME LOAN BANK		06/13/2022	3,000,000.00	2,924,512.08	2,978,923.29	2.750	AA	3.225 51	3 06/28/2024
3130ASDS5	55777	FEDERAL HOME LOAN BANK		06/13/2022	3,000,000.00	2,924,512.08	2,989,901.39	2.750	AA	2.957 51	3 06/28/2024
3130ASHK8	55826	FEDERAL HOME LOAN BANK		08/18/2022	5,000,000.00	4,886,844.70	4,980,122.18	3.125	AA	3.379 49	9 06/14/2024
3130AT5B9	55843	FEDERAL HOME LOAN BANK		09/06/2022	5,000,000.00	4,960,293.55	4,992,591.73	3.375	AA	3.586 21	2 09/01/2023
3130ATCR6	55845	FEDERAL HOME LOAN BANK		09/13/2022	5,000,000.00	4,962,518.15	4,997,262.00	3.625	AA	3.665 22	4 09/13/2023
3130ATDJ3	55852	FEDERAL HOME LOAN BANK		09/15/2022	4,750,000.00	4,716,862.67	4,745,427.23	3.875	AA	3.979 22	6 09/15/2023
3130ATDK0	55859	FEDERAL HOME LOAN BANK		09/21/2022	5,000,000.00	4,959,145.35	4,985,422.77	3.875	AA	4.175 31	0 12/08/2023
3130ATGM3	55862	FEDERAL HOME LOAN BANK		09/26/2022	5,000,000.00	4,977,992.05	5,000,000.00	4.300	AA	4.241 23	7 09/26/2023
3130A0XE5	55863	FEDERAL HOME LOAN BANK		09/28/2022	5,000,000.00	4,918,002.25	4,933,731.54	3.250	AA	4.442 40	1 03/08/2024
3130AU4Z4	55930	FEDERAL HOME LOAN BANK		12/07/2022	10,000,000.00	9,997,088.60	10,000,000.00	4.800	AA	4.740 15	2 07/03/2023
3130AU5E0	55931	FEDERAL HOME LOAN BANK		12/07/2022	5,000,000.00	5,000,457.85	4,998,682.50	4.875	AA	4.840 30	9 12/07/2023
3130ATUQ8	55932	FEDERAL HOME LOAN BANK		12/08/2022	5,000,000.00	4,996,514.00	4,998,015.00	4.750	AA	4.723 40	1 03/08/2024
3130ATUQ8	55934	FEDERAL HOME LOAN BANK		12/12/2022	5,000,000.00	4,996,514.00	4,997,997.20	4.750	AA	4.723 40	1 03/08/2024
3130ATUQ8	55937	FEDERAL HOME LOAN BANK		12/13/2022	5,000,000.00	4,996,514.00	4,992,773.71	4.750	AA	4.821 40	1 03/08/2024
3130AUC36	55954	FEDERAL HOME LOAN BANK		12/19/2022	5,000,000.00	4,993,489.65	5,000,000.00	4.810	AA	4.753 23	1 09/20/2023
3130ATUQ8	55973	FEDERAL HOME LOAN BANK		12/28/2022	5,000,000.00	4,996,514.00	4,991,849.77	4.750	AA	4.837 40	1 03/08/2024
3137EAFA2	55083	FEDERAL HOME LOAN MTG CO	RP	12/04/2020	3,000,000.00	2,888,023.53	2,999,166.75	0.250	AA	0.279 30	6 12/04/2023
3137EAEQ8	55767	FEDERAL HOME LOAN MTG CO	RP	06/07/2022	5,000,000.00	4,952,162.85	4,980,430.93	0.375	AA	2.155 7	8 04/20/2023
3137EAES4	55779	FEDERAL HOME LOAN MTG CO	RP	06/15/2022	5,000,000.00	4,908,895.95	4,943,628.94	0.250	AA	3.073 14	5 06/26/2023
3137EAEQ8	55801	FEDERAL HOME LOAN MTG CO		07/06/2022	6,536,000.00	6,473,467.28	6,501,274.05	0.375	AA		8 04/20/2023
3137EAES4	55807	FEDERAL HOME LOAN MTG CO		07/08/2022	5,000,000.00	4,908,895.95	4,946,375.00	0.250	AA		5 06/26/2023
3137EAEN5	55816	FEDERAL HOME LOAN MTG CO		08/02/2022	5,000,000.00	4,960,649.40	4,995,265.27	2.750	AA		8 06/19/2023
313/EAEN5	55816	FEDERAL HOME LOAN MTG CO	IKP	08/02/2022	5,000,000.00	4,960,649.40	4,995,265.27	2.750	AA	2.959 13	8 06/

Portfolio POOL AP PM (PRF_PM2) 7.3.11

City Pool Portfolio Portfolio Management Portfolio Details - Investments January 31, 2023

CUSIP	Investmen	t# Issuer	Average Balance	Purchase Date	Par Value	Market Value	Book Value	Stated Rate	S&P		Days to Maturity	Maturity Date
Federal Agency	/ Issues-Coupo	n/Bullet	24.4									
3137EAEQ8	55818	FEDERAL HOME LO	AN MTG CORP	08/04/2022	5,000,000.00	4,952,162.85	4,971,115.63	0.375	AA	3.014	78	04/20/2023
3137EAEV7	55948	FEDERAL HOME LO	AN MTG CORP	12/16/2022	4,892,000.00	4,767,499.53	4,770,326.45	0.250	AA	4.720	204	08/24/2023
3135G04Z3	55475	FEDERAL NATIONAL	MORTGAGE	10/20/2021	3,000,000.00	2,754,895.38	2,974,284.02	0.500	AA	0.855	867	06/17/2025
3135G06G3	55527	FEDERAL NATIONAL	MORTGAGE	12/08/2021	3,000,000.00	2,726,796.21	2,942,169.79	0.500	AA	1.199	1,010	11/07/2025
		Subtotal and Average	310,578,758.85	_	311,537,000.00	304,707,078.46	310,645,853.28	_		2.359	308	
Commercial Pa	per - Discount											
62479MPM9	55962	MUFG BANK LTD/N\	,	12/20/2022	5,000,000.00	4,987,140.00	4,961,062.50	4.450	A-1	4.547	20	02/21/2023
62479MQL0	55965	MUFG BANK LTD/NY	•	12/21/2022	5,000,000.00	4,969,830.00	4,942,644.44	4.640	A-1	4.759	47	03/20/2023
62479MQL0	55997	MUFG BANK LTD/NY	,	01/19/2023	5,000,000.00	4,969,830.00	4,962,083.33	4.550	A-1	4.648	47	03/20/2023
		Subtotal and Average	11,984,580.59	_	15,000,000.00	14,926,800.00	14,865,790.27	_		4.651	38	
		Total and Average	1,945,626,044.93		1,966,220,333.33	1,920,559,107.82	1,948,830,225.52			3.172	277	

City Pool Portfolio Portfolio Management Portfolio Details - Cash January 31, 2023

CUSIP	Investment #	Issuer	Average Balance	Purchase Date	Par Value	Market Value	Book Value	Stated Rate	S&P	YTM Da 360 Mat	•
	Avera	Average Balance		Accrued Interest	at Purchase	124,545.87	124,545.87				0
				Subtotal		124,545.87	124,545.87				
	Total Cash and In	nvestments	1,945,626,044.93		1,966,220,333.33	1,920,683,653.69	1,948,954,771.39			3.172	277

Portfolio POOL AP



City Pool Portfolio Aging Report By Maturity Date As of February 1, 2023

						Maturity Par Value	Percent of Portfolio	Current Book Value	Current Market Value
Aging Interval: 0 days	(02/01/2023	- 02/01/2023)		4 Maturities	0 Payments	388,000,000.00	19.73%	388,000,000.00	386,604,194.35
Aging Interval: 1 - 30	days (02/02/2023	- 03/03/2023)		21 Maturities	0 Payments	101,860,000.00	5.18%	100,922,009.30	101,665,739.99
Aging Interval: 31 - 90	days (03/04/2023	- 05/02/2023)		58 Maturities	0 Payments	293,536,000.00	14.93%	289,724,661.11	291,219,080.90
Aging Interval: 91 - 180	days (05/03/2023	- 07/31/2023)		73 Maturities	0 Payments	366,609,000.00	18.65%	359,824,353.91	360,452,550.55
Aging Interval: 181 - 36	0 days (08/01/2023	- 01/27/2024)		78 Maturities	0 Payments	349,467,000.00	17.77%	343,951,402.67	341,908,208.14
Aging Interval: 361 - 108	80 days (01/28/2024	- 01/16/2026)		89 Maturities	0 Payments	309,273,333.33	3 15.73%	308,963,970.13	296,172,163.25
Aging Interval: 1081 day	s and after (01/17/2026	-)		51 Maturities	0 Payments	157,475,000.00	8.01%	157,443,828.40	142,537,170.64
			Total for	374 Investments	0 Payments		100.00	1,948,830,225.52	1,920,559,107.82

Appendix B - City of Oakland Redevelopment Successor Agency Portfolio Detail for Period Ended March 31, 2023





Successor Agency Pool Portfolio Management Portfolio Summary March 31, 2023

Appendix B

	Par	Market	Book	% of		Days to	YTM	YTM
Investments	Value	Value	Value	Portfolio	Term	Maturity	360 Equiv.	365 Equiv.
Federal Agency Issues - Discount	10,000,000.00	9,986,869.35	9,966,262.50	83.29	26	12	4.598	4.662
Money Market	2,000,000.00	2,000,000.00	2,000,000.00	16.71	1	1	4.616	4.680
	12,000,000.00	11,986,869.35	11,966,262.50	100.00%	22	11	4.601	4.665
Investments								

Total Earnings	March 31 Month Ending	Fiscal Year To Date
Current Year	62,155.28	479,354.85
Average Daily Balance	16,015,366.67	21,737,460.31
Effective Rate of Return	4.57%	2.94%

Treasury Bureau, Finance Department

PM (PRF_PM1) 7.3.11 Report Ver. 7.3.11

Successor Agency Pool Portfolio Management Portfolio Details - Investments March 31, 2023

CUSIP	Investmen	t# Issuer	Average Balance	Purchase Date	Par Value	Market Value	Book Value	Stated Rate	S&P	YTM D 365 M	
Federal Agency	y Issues - Disco	ount									
313384ET2	51303	Federal Home Loan B	ank Discoun	03/28/2023	5,000,000.00	4,986,869.35	4,982,675.00	4.620	AA	4.700	23 04/24/2023
313588DW2	51301	Fannie Mae Discount		03/08/2023	5,000,000.00	5,000,000.00	4,983,587.50	4.545	AA	4.623	2 04/03/2023
		Subtotal and Average	5,628,269.89		10,000,000.00	9,986,869.35	9,966,262.50	_		4.662	12
Money Market											
SYS50914	50914	Fidelity Inst Governme	ent		2,000,000.00	2,000,000.00	2,000,000.00	4.680	AAA	4.680	1
SYS50800	50800	Invesco			0.00	0.00	0.00	0.380	AAA	0.380	1
		Subtotal and Average	10,387,096.77		2,000,000.00	2,000,000.00	2,000,000.00	_		4.680	1
		Total and Average	16,015,366.67		12,000,000.00	11,986,869.35	11,966,262.50			4.665	11

Portfolio SRAP AP PM (PRF_PM2) 7.3.11





Successor Agency Pool Aging Report By Maturity Date As of April 1, 2023

							Maturity Par Value	Percent of Portfolio	Current Book Value	Current Market Value
Aging Interval:	0 days	(04/01/2023	- 04/01/2023)		2 Maturities	0 Payments	2,000,000.00	16.67%	2,000,000.00	2,000,000.00
Aging Interval:	1 - 30 days	(04/02/2023	- 05/01/2023)		2 Maturities	0 Payments	10,000,000.00	83.33%	9,966,262.50	9,986,869.35
Aging Interval:	31 days and after	(05/02/2023	-)		0 Maturities	0 Payments	0.00	0.00%	0.00	0.00
-				Total for	4 Investments	0 Payments		100.00	11,966,262.50	11,986,869.35





Successor Agency Pool Portfolio Management Portfolio Summary February 28, 2023

	Par	Market	Book	% of		Days to	YTM	YTM
Investments	Value	Value	Value	Portfolio	Term	Maturity	360 Equiv.	365 Equiv.
Federal Agency Issues - Discount	10,000,000.00	9,995,715.90	9,990,158.34	83.32	8	3	4.399	4.460
Money Market	2,000,000.00	2,000,000.00	2,000,000.00	16.68	1	1	4.438	4.500
	12,000,000.00	11,995,715.90	11,990,158.34	100.00%	7	3	4.406	4.467

Total Earnings	February 28 Month Ending	Fiscal Year To Date
Current Year	77,864.65	417,199.57
Average Daily Balance	22,861,795.54	22,467,439.33
Effective Rate of Return	4.44%	2.79%
Effective Rate of Return	4.44%	2.79%

Treasury Bureau, Finance Department

Run Date: 04/07/2023 - 11:17

Successor Agency Pool Portfolio Management Portfolio Details - Investments February 28, 2023

CUSIP	Investmen	t# Issuer	Average Balance	Purchase Date	Par Value	Market Value	Book Value	Stated Rate	S&P	YTM D 365 Ma	
Federal Agency	/ Issues - Disco	ount									
313384CU1	51299	Federal Home Loan B	ank Discoun	02/22/2023	5,000,000.00	4,995,715.90	4,991,366.67	4.440	AA	4.509	7 03/08/2023
313588CM5	51300	Fannie Mae Discount		02/27/2023	5,000,000.00	5,000,000.00	4,998,791.67	4.350	AA	4.411	0 03/01/2023
		Subtotal and Average	7,826,081.25		10,000,000.00	9,995,715.90	9,990,158.34			4.460	3
Money Market											
SYS50914	50914	Fidelity Inst Governme	ent		2,000,000.00	2,000,000.00	2,000,000.00	4.500	AAA	4.500	1
SYS50800	50800	Invesco			0.00	0.00	0.00	0.380	AAA	0.380	1
		Subtotal and Average	15,035,714.29	_	2,000,000.00	2,000,000.00	2,000,000.00	_		4.500	1
		Total and Average	22,861,795.54		12,000,000.00	11,995,715.90	11,990,158.34			4.467	3

Portfolio SRAP AP PM (PRF_PM2) 7.3.11





Successor Agency Pool Aging Report By Maturity Date As of March 1, 2023

								Maturity Par Value	Percent of Portfolio	Current Book Value	Current Market Value
Aging Interval:	0 days	(03/01/2023	-	03/01/2023)		3 Maturities	0 Payments	7,000,000.00	58.33%	6,998,791.67	7,000,000.00
Aging Interval:	1 - 30 days	(03/02/2023	-	03/31/2023)		1 Maturities	0 Payments	5,000,000.00	41.67%	4,991,366.67	4,995,715.90
Aging Interval:	31 days and after	(04/01/2023	-)		0 Maturities	0 Payments	0.00	0.00%	0.00	0.00
					Total for	4 Investments	0 Payments		100.00	11,990,158.34	11,995,715.90





Successor Agency Pool Portfolio Management Portfolio Summary January 31, 2023

	Par	Market	Book	% of		Days to	YTM	YTM
Investments	Value	Value	Value	Portfolio	Term	Maturity	360 Equiv.	365 Equiv.
Federal Agency Issues - Discount	20,000,000.00	19,978,089.50	19,953,868.06	83.30	19	9	4.229	4.287
Money Market	4,000,000.00	4,000,000.00	4,000,000.00	16.70	1	1	4.182	4.240
	24,000,000.00	23,978,089.50	23,953,868.06	100.00%	16	7	4.221	4.279
Investments								

Total Earnings	January 31 Month Ending	Fiscal Year To Date
Current Year	77,911.94	339,334.92
Average Daily Balance	21,932,330.20	22,416,081.32
Effective Rate of Return	4.18%	2.57%

Treasury Bureau, Finance Department

Run Date: 04/07/2023 - 11:17

Successor Agency Pool Portfolio Management Portfolio Details - Investments January 31, 2023

			Average	Purchase				Stated		YTM D	ays to Maturity
CUSIP	Investment	# Issuer	Balance	Date	Par Value	Market Value	Book Value	Rate	S&P	365 M	aturity Date
Federal Agency	/ Issues - Disco	unt									
313384CK3	51293	Federal Home Loan E	ank Discoun	01/12/2023	5,000,000.00	4,983,820.40	4,972,687.50	4.275	AA	4.358	26 02/27/2023
313384BS7	51294	Federal Home Loan E	ank Discoun	01/23/2023	5,000,000.00	4,994,269.10	4,989,250.00	4.300	AA	4.369	9 02/10/2023
313588BH7	51295	Federal Home Loan E	ank Discoun	01/25/2023	5,000,000.00	5,000,000.00	4,995,965.28	4.150	AA	4.211	0 02/01/2023
313588BH7	51296	Federal Home Loan E	ank Discoun	01/25/2023	5,000,000.00	5,000,000.00	4,995,965.28	4.150	AA	4.211	0 02/01/2023
		Subtotal and Average	11,577,491.49		20,000,000.00	19,978,089.50	19,953,868.06			4.287	9
Money Market											
SYS50914	50914	Fidelity Inst Governme	ent		4,000,000.00	4,000,000.00	4,000,000.00	4.240	AAA	4.240	1
SYS50800	50800	Invesco		_	0.00	0.00	0.00	0.380	AAA	0.380	1
		Subtotal and Average	10,354,838.71		4,000,000.00	4,000,000.00	4,000,000.00			4.240	1
		Total and Average	21,932,330.20		24,000,000.00	23,978,089.50	23,953,868.06			4.279	7

Portfolio SRAP AP PM (PRF_PM2) 7.3.11





Successor Agency Pool Aging Report By Maturity Date As of February 1, 2023

							Maturity Par Value	Percent of Portfolio	Current Book Value	Current Market Value
Aging Interval:	0 days	(02/01/2023	- 02/01/2023)		4 Maturities	0 Payments	14,000,000.00	58.33%	13,991,930.56	14,000,000.00
Aging Interval:	1 - 30 days	(02/02/2023	- 03/03/2023)		2 Maturities	0 Payments	10,000,000.00	41.67%	9,961,937.50	9,978,089.50
Aging Interval:	31 days and after	(03/04/2023	-)		0 Maturities	0 Payments	0.00	0.00%	0.00	0.00
				Total for	6 Investments	0 Payments		100.00	23,953,868.06	23,978,089.50