
Stormwater Trash Load Reduction Compliance Update

Kristin Hathaway, Acting Assistant Director Public Works Department Bureau of Environment














City of Oakland Public Works Committee February 22, 2022

Stormwater Trash Load Reduction Compliance

- City subject to requirements under Federal Clean Water Act
- Municipal Regional Stormwater Permit 2.0
- Mandates control and reduction of pollutants in stormwater runoff
- Failure to comply can result in enforcement actions and/or third-party lawsuits

California Regional Water Quality Control Board San Francisco Bay Region Municipal Regional Stormwater NPDES Permit

> Order No. R2-2015-0049 NPDES Permit No. CAS612008 November 19, 2015



Stormwater Trash Load Reduction Compliance

- Reduce trash load by 100% from 2009 baseline levels
- Baseline accounts for trash generation levels across City by land-use type

Very-high trash level example



- Existing trash reduction credits:
 - Full Trash Capture Systems (11.6%)
 - Creek & Shoreline Cleanups (10%)
 - Source Control Actions (10%)
 - Direct Trash Discharge Control Program (15%)
 - Other Control Measures (56.8%)
- Total credits = 103.4%





Stormwater Trash Load Reduction Compliance

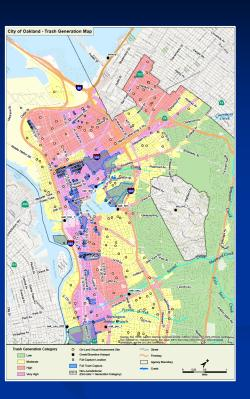
- Full trash capture devices (210 total)
 - hydrodynamic separators (11)
 - connector pipe screens (182)
 - gross solids removal device (2)
 - green stormwater infrastructure (3)
 - trash booms (6)
 - tree wells (6)
- Estimates for ~1,200 to be installed in the next five years through CIP
- Capital costs up to \$7M
- Annual maintenance up to \$1.2M











Creek and Shoreline Cleanups

- Provides 10% trash compliance credit
- Earth Day, Creek to Bay Day, MLK Day of Service, Adopt a Spot = 512k gallons in fiscal year 2020/2021
- +338% increase in volunteer hours since 2010






- Source Control Actions
 - Provides 10% trash compliance credit
 - Single-use Plastic Bag Ban
 - Polystyrene Foam Disposable Food Service Ware Ban





- Direct Trash Discharge Control Plan
 - Provides 15% trash compliance credit
 - Illegal dumping and homeless encampment cleanups within 500 ft. of a waterway
 - Leverages existing programs





Other Control Measures

- Measured through assessments (10% of street miles in each Trash Management Area)
- Includes: Street sweeping; Adopt a Spot; Adopta-Drain; Excess Litter Fee; Business Improvement Districts; facility inspections; environmental enforcement officers; and education and outreach (e.g., Oaktown PROUD)
- Demonstrated improvements reducing trash from very-high to moderate levels







MRP 3.0

- Removes 35% credit: creek and shoreline cleanups (10%); existing source controls (10%); and Direct Trash Discharge Control Program (15%)
- 31.6% trash reduction credit needed by Fiscal Year 25/26



Future Actions

- Install full trash capture devices
 - Integrate in future PWA and DOT projects
 - Measure Q funding
- Enhance on-land actions
- Compliance challenges moving forward
 - maintenance of trash capture devices
 - uncertainty in on-land actions

