

2018 JAN II PM 5: 25

AGENDA REPORT

TO:	Sabrina B. Landreth City Administrator	FROM:	Anne E. Kirkpatrick Chief of Police
SUBJECT:	30 Day Monthly Police Staffing Report	DATE:	December 21, 2017
City Administr	ator Approval	Date:	1/11/18

RECOMMENDATION

Staff Recommends That The Public Safety Committee Receive The Oakland Police Department's (OPD) Monthly Informational Report On Recruiting And Sworn Staffing Levels As Of November 30, 2017.

EXECUTIVE SUMMARY

This informational report provides data on the demographics and staffing levels of OPD sworn and professional staff as well as recruiting and hiring data, as of November 30, 2017.

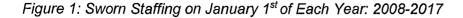
BACKGROUND AND LEGISLATIVE HISTORY

In 2009, the City Council requested a monthly staffing report from OPD to address current staffing levels for both sworn and professional staff. This report addresses recruitment activities and assignments for both sworn and professional staff positions.

ANALYSIS AND POLICY ALTERNATIVES

Table 1: Staffing Levels as of January 1st; 2008-2017

Year	Sworn Staffing	Year	Sworn Staffing
2008	736	2013	613
2009	830	2014	626
2010	780	2015	695
2011	656 \cdots	2016	721
2012	642	2017	744



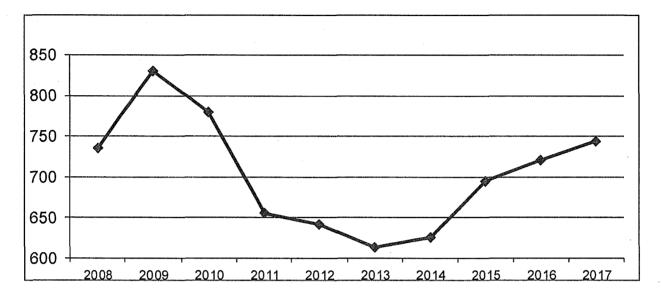


Figure 1 above reflects OPD's sworn staffing as of January 1, 2017 in comparison to the same day in past years. OPD's actual sworn staffing was 742 sworn officers, as of November 30, 2017; the authorized staffing level per the Approved Fiscal Year (FY) 2017-18 Budget is 794 sworn positions. The 794¹ authorized positions include the following grant-funded positions:

- 14² officer positions from the 2014 DOJ/COPS Hiring Grant;
- 12³ officer positions from the 2015 DOJ/COPS Hiring Grant;
- 15 officer positions from the 2016 DOJ/COPS Hiring Grant;
- Two officer positions from the California Office of Traffic Safety Select Traffic Enforcement Program (STEP) Grant; and

OPD's authorized staffing also includes funding for approximately 63.5 officers associated with Oakland's voter approved public safety measure (Measure Z, 2014). Tables 8 through 10 below provide additional information on funding and officer attrition.

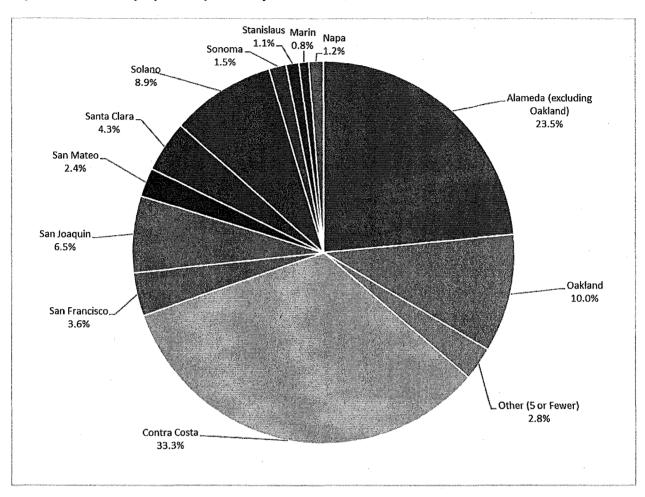
Demographics – Sworn Staffing

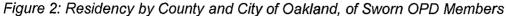
Figure 2 below shows that as of November 30, 2017, 74 sworn members, or 10 percent of sworn staffing, were Oakland residents. Additionally, Table 2 below demonstrates that five Police Officer Trainees (POT) or 24 percent of the 178th Police Academy were Oakland residents. OPD has prioritized attracting a racially diverse and multilingual workforce of qualified officers that includes Oakland residents. Tables 3 and 4 below provide current and past demographic information of all OPD sworn staff and Table 5 provides the same information of all academies.

¹ The 2013 COPS Grant funded 10 officer positions; this grant expired on October 31, 2017

² The 2014 COPS Grant funds 15 officer positions.

³ The 2015 COPS Grant funds 15 officer positions.





Gender		Ethnici	ty	Residency		Language		Education	
Female	7	Asian	1	Oakland	5	Chinese	0	High School	1
Male	14	Black	5	Other	16	Spanish	9	Some College	11
		Hispanic	10			Vietnamese	0	Associate's	2
		White	4			English Only	11	Bachelor's	6
		Other	1			Other	1	Master's/Above	1
Total	21	Total	21	Total	21	Total	21	Total	21

Table 3: Ethnicity and Gender – All OPD Sworn Staff as of November 30, 2017

	ſ	Race	Female	Male
--	---	------	--------	------

Sabrina B. Landreth, City Administrator Subject: 30 Day Monthly Police Staffing Report Date: December 21, 2017

Total	96	100%	646	100%
Unknown	0	0%	11	1.70%
White	37	38.54%	254	39.32%
Undeclared-Other	2	2.08%	11	1.70%
Native American	1	1.04%	2	0.31%
Hispanic	27	28.13%	156	24.15%
Filipino	1	1.04%	15	2.32%
Black	21	21.88%	108	16.72%
Asian	7	7.29%	89	13.78%

Table 4: Ethnicity by Year – All OPD Sworn Staff as of November 30, 2017

Race	US 2010 Census- Oakland Pop.	OPD 2014	OPD 2015	OPD 2016	OPD 2017
White	34.5%	42.0%	40.1%	39.7%	39.3%
Black	28.0%	18.8%	19%	18.0%	17.4%
Asian	16.8%	12.7%	14.4%	15.1%	15.2%
Hispanic	25.4%	21.2%	23.4%	23.7%	24.7%
Other ⁴	-	5.3%	3.1%	3.5%	3.3%
Female	14.3% ⁵ , ⁶	12.0%	11.9%	13.0%	13.0%
Male	85.7% ⁷	88.0%	88.1%	87.0%	87.0%

Table 5: Demographic Information on Academies Since 2012

Class	Starting Date	Starting Number	Gender	der Oakland Language		Ending Date	Ending Number
166 th	Sep 12, 2012	57	15 Females 42 Males	7	8 Cantonese/Mandarin 4 Spanish	3/20/13	39
167 th	Mar 25, 2013	51	7 Females 44 Males	7 Females 6 5 Cantonese/Mandarin 0		9/20/13	36
168 th	Sep 30, 2013	57	8 Females 49 Males	8 Females 6 0 Cantonese/Mandarin		4/4/14	47
3 rd Lateral	Dec 9, 2013	4	4 Males	0	0 Cantonese/Mandarin 1 Spanish	2/7/14	4
169 th	Dec 30, 2013	55	8 Females 47 Males	Females 2 0 Cantonese/Mandarin		7/3/14	34
ACSO *	Mar 17, 2014	24	3 Females 21 Males	1	3 Cantonese/Mandarin 3 Spanish	9/23/14	13
170th	Apr 28,	57	9 Females	10	3 Cantonese/Mandarin	2/3/15	35

⁴ Other includes Unknown, Native American, and Undeclared

⁵ 2007 data: gender ratio of police officers in the U.S. Source: U.S. Department of Justice. Office of Justice Programs Bureau of Justice Statistics, Local Police Department, 2007

⁶ Percent of U.S. law enforcements officers who were female at time of 2007 data ⁷ Percent of U.S. law enforcements officers who were male at time of 2007 data

Sabrina B. Landreth, City Administrator Subject: 30 Day Monthly Police Staffing Report Date: December 21, 2017

Class	Starting Date	Starting Number	Gender	Resident		Ending Date	Ending Number
	2014		48 Males		10 Spanish		
4 th Lateral	Sep 22, 2014	7	1 Female 6 Males	0	0 Cantonese/Mandarin 2 Spanish	11/27/14	5
171 st	Sep 29, 2014	60	10 Females 50 Males	_ 15	5 Cantonese/Mandarin 9 Spanish	4/3/15	35
5 th Lateral	Feb 23, 2015	9	9 Males	1	1 Cantonese/Mandarin 0 Spanish	5/1/15	7
172 nd	Apr 27, 2015	58	19 Females 39 Males	15	1 Cantonese/Mandarin 14 Spanish	10/30/15	35
6 th Lateral	May 18, 2015	6	6 Males	1	0 Cantonese/Mandarin 0 Spanish	7/24/15	6
SFPD* * #247	Jun 8, 2015	5	5 Males	0	0 Cantonese/Mandarin 0 Spanish	1/15/16	3
173 rd	Júl 6, 2015	53	9 Females 44 Males	11	4 Cantonese/Mandarin 10 Spanish	1/8/16	33
SFPD #248	Aug 3, 2015	5	5 Males	1	0 Cantonese/Mandarin 0 Spanish	3/11/16	3
SFPD #249	Oct 26, 2015	5	1 Female 4 Males	1	0 Cantonese/Mandarin 0 Spanish	6/3/16	5
174 th	Nov 16, 2015	60	15 Females 45 Males	9	4 Cantonese/Mandarin 11 Spanish	5/20/16	44
SFPD #251	Feb 1, 2016	5	1 Female 3 Males	2	1 Cantonese/Mandarin 0 Spanish	9/23/16	4
SFPD #252	Mar 14, 2016	5	2 Female 3 Males	0	0 Cantonese/Mandarin 2 Spanish	11/04/16	5
SFPD #253	Apr 11, 2016	6	1 Females 3 Males	0	0 Cantonese/Mandarin 0 Spanish	12/2/16	4
175 th	Jul 11, 2016	50	7 Females 43 Males	9 3 Cantonese/Mandarin 10 Spanish		1/27/17	24
176 th	Oct 31, 2016	28	5 Females 23 Males	6 1 Cantonese/Mandarin 7 Spanish		5/19/17	17
177 th	May 22, 2017	33	5 Females 28 Males	2 0 Cantonese/Mandarin 7 Spanish		12/8/17	Pending
178 th	Sep 11, 2017	21	7 Females 14 Males	5	0 Cantonese/Mandarin 9 Spanish	3/30/18	Pending

* ACSO=Alameda County Sheriff's Office; ** SFPD=San Francisco Police Department

Actual and Projected Sworn Staffing

The Oakland City Council passed Resolution No. 84767 C.M.S. on December 10, 2013, which requires that the OPD staffing report contain an analysis of any deviations between the expected and actual staffing levels, the expected hiring methods, and alternative hiring options for achieving budgeted staffing as quickly as possible. Table 6 below provides actual and projected sworn staffing for the current FY 2017-2018 Hiring Plan, as approved in the FY 2017-

2019 Policy Budget. This data is accurate as of November 30, 2017. Table 7 provides a listing of authorized vs, filled positions in OPD and Table 8 provides the funding sources for OPD positions.

Table 6: Actual Sworn Staffing (as of November 30), 2017) and Sworn Staffing Projections
---------------------------------------------------	-----------------------------------------

Year	20	17					20	18				
Month	Nov	Dec	Jan	Feb	Mar	Apr	May	Jun	Jul	Aug	Sep	Oct
Filled	744	742	751	745	739	751	745	739	733	752	746	740
Attrition	(2)	(6)	(6)	(6)	(6)	(6)	(6)	(6)	(6)	(6)	(6)	(6)
Hires	0	15	0	0	18	0	0	0	25	0	0	0
Ending Filled	742	751	745	739	751	745	739	733	752	746	740	734
Authorized	794*	794*	794*	794*	794*	794*	794*	794*	794*	794*	794*	794*
Over (Under) Authorized	(52)	(43)	(49)	(55)	(43)	(49)	(55)	(61)	(42)	(48)	(54)	(60)
Hiring Plan	772	766	800	794	788	782	776	770	760	754	748	742
Over (Under)	(30)	(15)	(55)	(55)	(37)	(37)	(37)	(37)	(8)	(8)	(8)	(8)
New POT Hiring Pipeline	177 th Academy (ends Dec 2017 = 15 POTs)		178 th Academy (ends Mar 2018 = 18 POTs)							•	4 ¹	

* Funding for two of these sworn officers is linked to a current grant from the California Office of Traffic Safety (OTS); this grant expires in September 2018.

Table 7: OPD Positions - Authorized and Filled Positions (as of November 30, 2017)

Туре	Budget Authorized Positions	Authorized	Filled	+/-
	Chief of Police	1	1	0
	Assistant Chief	1	1	0
	Deputy Chief	4	3	-1
0	Captain	10	10	-0
Sworn	Lieutenant	27	24	-3
	Sergeants	129	125	-4
	Police Officers	622	578	-44
	Total Sworn	794	742	-52
Professional Staff	Full-time and Part-time	382	318.5	-63.5
	Total Personnel	1176	1060.5	-115.5

			·
Sworn Positions	FTE	Professional Staff Positions	FTE
General Fund: General Purpose	680.5	General Fund: General Purpose	331.5
Alameda Co. Vehicle Abatement	1	Alameda Co. Vehicle Abatement	2
Measure Z	63.5	Measure Z	2
False Alarm Reduction Program	1	Traffic Safety Fund	23
*COPS 2013	5	False Alarm Reduction Program	5.5
*COPS 2014	14	US Department of Justice	2
*COPS 2015	12	Workers' Comp. Insurance	2
*COPS 2016	15	Radio/Telecommunications	1
CA OTS STEP	2	State of California Other	1
		Miscellaneous Grants (Cadet)	12
Grand Total	794	Grand Total	382

Table 8: Funding Sources for Sworn and Professional Staff Positions Budgeted (FY 2017–2018)

*US Department of Justice, Office of Community-Oriented Policing Services (COPS) Personnel are split funded with the General Purpose Fund

As noted in Table 9 below, OPD experienced an average attrition rate of 4.3 officers per month (52 officers over the 12-month period), which is below the current projected attrition rate of 6 officers per month (72 per year). Tables 10 and 11 provide additional information on the reasoning for sworn separations.

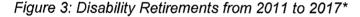
Table 9: Sworn Attrition Data: Dec 1, 2016 through Nov 30, 2017

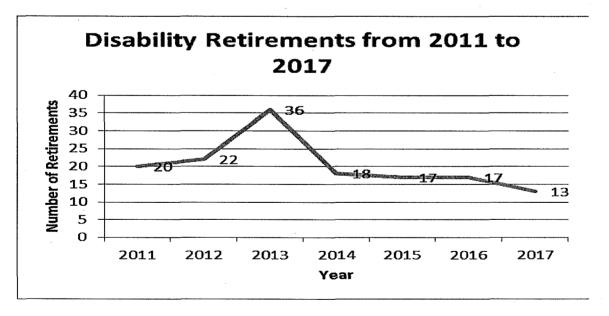
	2016	3 2017								· · · · · · · · · · · · · · · · · · ·			
	Dec	Jan	Feb	Mar	Apr	May	Jun	Jul	Aug	Sep	Oct	Nov	Total
Disability Retirement	1	2	1	3	1	-	-	1	2	2	1	2	16
Resignation (not during Field Training)	1	-	· _	2	_ `	-	1	_	2	1	_	-	7
Resignation during Field Training	-	-	-	-	1	-	3	-		_	_		. 4
Resignation (to other agency)	-	1	-	_	-	-	-	_	1	1	1	-	4
Service Retirement	4	1	1	1	2	2	1	1	2	-	1	-	16
Termination	-	-	-	1	-	-	-	-	-	-	1		2
Release from Probation during Field Training	-	1	-	_	-	- ·	. 1	1	-	-	-	-	3
Grand Total	6	5	2	7	4	2	6	3	7	4	4	2	52

Reason for Separation	Average Age at Separation	Number of Separations
Disability Retirement	47.9	16
Resignation (not during Field Training)	32.0	7
Resignation (during Field Training)	32.6	4
Resignation - Other Agency	33.2	4
Service Retirement	52.7	16
Termination	40.8	2
Release from Probation during Field Training	29.3	3

Table 10: Sworn Attrition Analysis December 1, 2016 through November 30, 2017

Officers who experience on-assignment injuries may be placed on disability leave, or on modified work assignments. Some of these officers eventually retire; Officers may retire from disability leave because their injuries do not allow them to return to their prior non-injury type of assignment. Officers on injury leave may also choose a service retirement rather than returning to regular assignments, because they do not wish to return to a modified assignment, or for any number of personal reasons. Figure 3 below shows data on disability retirements between 2011 and 2017. The data shows that disability retirements peaked from a prior average of approximately 21 per year, and then decreased to approximately 17 per year starting in 2014. The peak in 2013 was a result of the resolution of on-assignment injury claims that had been outstanding.





* 2017 data is from January 1, 2017 through November 30, 2017

Table 11 below shows the attrition of Oakland residents during the testing and hiring process for sworn officers. Table 12 provides additional data on the completion of field training.

Academy	Applica- tions Received	Invited to Physical Ability Test (PAT)	Attended PAT	Invited to Written		Invited to Oral Interview	Oral	Characte	Invited to Academy	
166 th	282	85	77	254	155	72	63	48	'7	3
167 th	186	59	44	165	112	42	39	19	6	3
168 th *	415	371	168	151	133	79	66	40	6	6
169 th	271	262	145	138	123	76	59	35	3	2
ACSO									1	1
170 th	316	267	194	147	113	86	55	43	10	10
171 st	501	337	110	94	77	44	33	25	15	9
172 nd	526	495	281	253	218	145	118	80	15	7
173 rd , SF247	169	156	73	64	53	37	28	22	11	7
174 th , SF248, SF249, SF251, SF252	225	209	91	81	67	36	32	24	13	13
175 th , SF253	459	343	192	161	138	. 77	62	40	9	4
176 th	138	113	46	45	29	26	22	15	6	3
177 th	345	315	191	135	87	78	61	41	2	TBD
178 th	1181	664	314	⁺ 214	168	236	189	115	21	TBD

* Three POTs graduated from the SF 248 academy on March 11, 2016. 44 POTs graduated from the 174th Academy on May 20, 2016. Five POTs graduated from the SF 249 on June 3, 2016. Four POTs graduated from the SF 251 on September 26, 2016. Five POTs graduated from the SF 252 on November 4, 2016. Four POTs graduated from the SF 253 on December 2, 2016.

Table 12: Field Training Completion Data

Academy of Origin	Entered Field Training Program	Completed Field Training Program	Still in Field Training Program
6th POST Lateral Course	6	2	0
OPD 172nd Basic Academy	35	28	0
OPD 173rd Basic Academy	33	31	0
OPD 174th Basic Academy	44	36	1
SFPD 247th Academy	3	2	0
SFPD 248th Academy	3	2	0
SFPD 249th Academy	5	3	0
SFPD 251st Academy	. 4	4	0
SFPD 252nd Academy	5	5	0
SFPD 253rd Academy	. 4	3	0
OPD 175th Basic Academy	24	19	0
OPD 176th Basic Academy	17	17	0

Tables 13, 14a and 14b below provide information on recruitments, both outreach and hiring stage data.

Page 11

Date	Event	Location	Attendees	Inquiries: # And Type
4 Nov 2017	Practice PAT	Merritt College Campus 12500 Campus Dr. Oakland, CA 94619	15	15 POT
7 Nov 2017	Annual Safety Fair	Acorn Woodland Elementary School 1025 81 st Ave. Oakland, CA 94603	400	50 Explorers
9 Nov 2017	Criminal Justice Career Fair	Cal State Eastbay Campus 25800 Carlos Bee Blvd. Hayward, CA 94542	225	35 POT 6 Cadets
10 Nov 2017	Career Fair	Travis AFB 400 Winward Dr. Travis AFB, CA	215	21 POT
14 Nov 2017	Job Fest	Laney College Campus 900 Fallon Oakland, CA 94607	150	30POT 5 Cadets
16 Nov 2017	Job Fest	Laney College Campus 900 Fallon Oakland, CA 94607	150	27 POT 6 Cadet
17 Nov 2017	Barbershop Forum 1 Year Dinner Celebration	Warehouse at 1960 Mandela Parkway Oakland, CA 94607	100	4 POT 2 Cadets 1 Explorers
22 Nov 2017	Turkey Giveaway Thanksgiving Holiday	Defremery Park 1651 Adeline St. Oakland, CA 94607	500	9 POT 3 Cadets 3 Explorers
25 Nov 2017	PT Workshop	OPD 455 7 th St. Oakland, CA 94607	52	52 POT

Police Hiring Steps: 177 th Academy	Testing/ Time Frame	Total	Percent of Total	Percent Not Advanced	Number of Oakland Residents	General Total	Percent of Oakland Residents Not Advanced
Applications Received	4/4/2016- 10/21/2016	2110	100%	0%	345	16%	0%
Invited to PAT*		2014	95%	5%	315	15%	9%
Attended PAT	6/11/2016- 11/12/2016	668	32%	68%	191	9%	45%
Invited to Written Exam		628	30%	70%	135	6%	61%
Attended Written Exam	7/12/2016- 12/13/2016	407	19%	81%	87	4%	75%
Invited to Oral Interview		395	19%	81%	78	4%	77%
Attended Oral Interview	8/16/2016- 1/17/2017	296	14%	86%	61	3%	82%
Referred to OPD on Eligibility List	9/6/2016- 2/7/2017	183	9%	91%	41	2%	88%
Invited to Academy	5/22/2017	33	2%	98%	2	0.09%	99%
Graduated Academy	12/8/2017	TBD	TBD	TBD	TBD	TBD	TBD

Table 14a: OPD Recruitment Data - Current Academies

*PAT = Physical Agility Test

Table 14b: OPD Recruitment Data – Current Academies										
Police Hiring Steps: 177 th Academy	Testing/ Time Frame	Total	Percent of Total	Percent Not Advanced	Number of Oakland Residents	General Total	Percent of Oakland Residents Not Advanced			
Applications Received	11/7/2016- 2/10/2017	1181	100%	0%	172	15%	0%			
Invited to PAT*		664	56%	-44%	162	14%	-6%			
Attended PAT	1/14/2017- 3/11/2017	314	27%	-73%	53	4%	-69%			
Invited to Written Exam		214	18%	-82%	42	4%	-76%			
Attended Written Exam	2/2/2017- 3/11/2017	168	14%	-86%	28	2%	-84%			
Invited to Oral Interview		236	20%	-80%	28	2%	-84%			
Attended Oral Interview	3/20/2017- 4/5/2017	189	16%	-84%	23	2%	-87%			
Referred to OPD on Eligibility List	4/11/2017- 4/25/2017	115	10%	-90%	20	2%	-88%			
Invited to Academy	9/11/2017	21	2%	-98%	5	0.42%	-97%			
Graduated Academy	3/30/2018	TBD	TBD	TBD	TBD	TBD	TBD			

Tables 15 below provides regarding OPD's authorized sworn permanent staffing.

	Chief	Asst. Chief	Deputy Chief	Captain	Lieutenant	Sergeant	Officer
Office of the Chief	1					1	
Public Information Office							2
Internal Affairs Division				1	2	14	5
Office of the Inspector							
General					1		1
Intelligence Unit						1	7
Training Division				1	1	3	18
Ceasefire				1	2	6	32
Recruiting and						1	8
Background Unit						I	0
Bureau of Field Ops:							
Administration			2			1	
Patrol Area 1				1	3	18	92
Patrol Area 2				1	3	14	62
Patrol Area 3				1	3	12	70
Patrol Area 4				1	3	15	85
Patrol Area 5				1	3	17	89
Support Operations				-			
Division				1	1	1	14
Traffic Section					1	4	26
ABAT/Homeless/CIT						2	13
Bureau of Services:							
Administration			1				
Information Technology							3
Bureau of Investigations			1	1			
Criminal Investigations							
Division (CID): Special							
Victims Section					1	6	38
CID: Homicide Section					1	6	10
CID: General							
Misdemeanor Crimes/							
Task Forces & Felony							
Assault Section					1	4	27
CID: Robbery, Burglary,						•	
Section					1	2	16
Evidence Technician Unit						1	4
Total Sworn	1	1	4	10	27	129	622

Table 15: Authorized Sworn Permanent Assignments within OPD

Classification	Vacancies	FTE Authorized	Date Assigned to DHRM for Hiring	Status	
Account Clerk III	1	1	10/2/17	HRM – Waiting for draft job announcement from HRM	
Accountant II	1	2	3/16/16	HRM ⁹ - Pending job posting. On hold to review Immediate Dispute Resolution (IDR) with union.	
Business Analyst II	1	1	12/21/16	OPD – Candidate to background 17 Nov 17. Position on ADA/FEHA hold as of 23 Oct 17.	
Crime Analyst	1	4	3/14/17	OPD – Candidate to background on 12 Sep 17.	
Crime Analyst (ELDE)	1	2	4/11/16	OPD – Background completed. HRM to provide position control number.	
Criminalist I (Grant Funded)	1	1	8/23/17	HRM – Pending approval of recruitment requisition.	
Criminalist III	1	5	7/7/17	HRM – Waiting for analyst to be assigned.	
Crossing Guard (PPT)	1	2	Various	HRM – Waiting for analyst to be assigned.	
Crossing Guard (PT)	. 5	17	Various	HRM – Waiting for analyst to be assigned.	
Forensic Technician	1	1	6/2/17	OPD – Candidate to start on 04 Dec 17.	
Intake Technician (1 Spanish speaking)	1	4	1/21/16	HRM – Waiting for analyst to be assigned.	
Latent Fingerprint Examiner II	1	5	12/30/16	OPD – Memo to City Administrator to begin candidate at pay step 5.	

Table 16: Professional Staff Vacancies in OPD⁸

⁸ As of November 30, 2016, there are 59.5 vacancies – this number excludes positions where staff have been hired but have not started work

⁹ HRM = Oakland Human Resources Management Agency

	Classification	Vacancies	FTE Authorized	Date Assigned to DHRM for Hiring	Status
	Neighborhood Services Coordinator Cantonese/ Mandarin speaking	1	10	2/23/17	OPD – Background completed. Candidate to start on 18 Dec 17.
	Office Assistant I – Personnel	1	1	12/21/16	HRM – Classification does not fit job duties. Need to secure funds to reclassify this position to courier position. HRM has sent request to the classification unit.
ł	Police Cadet – private funding/grant funding	7	12	Various	OPD/HRM – Five (5) Candidates in background. Five (5) have scheduled processing appointments. Two (2) to start on 04 Dec 17. Two (2) to start on 18 Dec 17. Next testing is scheduled for 09 Dec 17 and 48 candidates are invited.
	Police Cadet – General Funding	3	9	Various	OPD/HRM – Five (5) Candidates in background. Five (5) have scheduled processing appointments. Two (2) to start on 04 Dec 17. Two (2) to start on 18 Dec 17. Next testing is scheduled for 09 Dec 17 and 48 candidates are invited.
	Police Communications Dispatcher	13	63	Various	OPD/HRM – Four (4) in background. The job announcement is now open continuously. Pending hiring interviews. One (1) to start on 02 Dec 17 and two (2) to start on 05 Dec 17.
	Police Communications Dispatcher, Senior	4	4	Not Assigned	HRM – Position on hold pending resolution of the SPCD equity survey with Local 1021. The City proposed changes to the compensation plan that could impact the senior level.

	Ра	ge	1	7
--	----	----	---	---

Classification	Vacancies	FTE Authorized	Date Assigned to DHRM for Hiring	Status	
Police Communications Operator	2	11	Not Assigned	HRM – Waiting for analyst to be assigned.	
Police Communications Supervisor	1	8	Not Assigned	HRM – Pending approval of recruitment requisition.	
Police Program and Audit Supervisor (PAS Unit)	1	2	1/20/17	OPD/HRM – Waiting for HRM to provide direction on processing an add/delete from Police Program and Audit Supervisor to a Police Personnel Operations Supervisor. Waiting for job analysis from hiring manager.	
Police Property Specialist	1	5	9/17/15	HRM – To the union for discussion on the specification revision. Waiting for response from HRM.	
Police Records Specialist (One position selective cert. Chinese)	6	53	Various	OPD/HRM – Four (4) candidates referred to background on 25 Aug 17. One (1) position on FEHA/ADA hold. One (1) memo to CAO for hiring approval.	
Police Records Specialist (ELDE)	1	1 -	Various	OPD – Eligible list to hiring manger on 07 Sep 17. Pending interview date from hiring manager. Hiring manager consulting with Fiscal regarding extending the funding. Position on ADA/FEHA hold as of 23 Oct 17.	
Police Records Supervisor	1	5	3/3/17	OPD – Requisition is in approval process.	
Police Services Technician II	4	59	Not Assigned	HRM – Waiting for analyst to be assigned. One (1) position on ADA/FEHA hold as of 23 Oct 17. One (1) position for re- employment. Waiting for candidate to sign conditional job offer.	
Student Trainee	.50	.50	N/A	OPD – Direct Appointment.	

Tables 17 and 18 provide additional detail on beats by area and patrol data.

Table 17: Beats by Area

Area	Beat
Area 1	Beats 1-7
Area 2	Beats 8-14
Area 3	Beats 15-22
Area 4	Beats 23-28
Area 5	Beats 29-35

Table 18: Patrol Data

	Area 1	Area 2	Area 3	Area 4	Area 5
Number of officers assigned to patrol: 264	1st Watch 15 2nd Watch 16 Late Tac 8 3rd Watch 16 Total 55	1st Watch 17 2nd Watch 16 3rd Watch 16 Total 49	1st Watch 16 2nd Watch 16 3rd Watch 17 Total 49	1st Watch 14 2nd Watch 17 Late Tac 6 3rd Watch 15 Total 52	1st Watch 16 2nd Watch 22 Late Tac 5 3rd Watch 16 Total 59
Number of officers assigned to evening shifts	40	32	33	38	43
Number of officers assigned to CRO* / CRT**	CRO 7 CRT 6	CRO 7 CRT 8	CRO 8 CRT 8	CRO 6 CRT 8	CRO 7 CRT 8
# of open beats not filled by overtime in November	1st Watch: 1 2nd Watch: 1 3rd Watch: 3	1st Watch: 2 2nd Watch: 6 3rd Watch: 1	1st Watch: 0 2nd Watch: 2 3rd Watch: 4	1st Watch: 1 2nd Watch: 2 3rd Watch: 1	1st Watch: 3 2nd Watch: 1 3rd Watch: 0

*CRO=Community Resource Officer; **CRT = Crime Reduction Team

While open beats have previously been filled primarily by officers on overtime, OPD has implemented measures to reduce such overtime. These measures include use of on-duty personnel from other Patrol Areas to fill open beats. OPD is changing the on-duty days and hours of Early Tactical (Tac) and Late Tac to provide additional overtime reduction.

This report is for informational purposes only and does not have a direct fiscal impact or cost. However, decisions to fund additional sworn or non-sworn positions beyond levels approved in the Policy Budget will require additional funding through a budget process.

PUBLIC OUTREACH / INTEREST

OPD continues to actively recruit candidates for the positions of police officer trainee and when required, lateral / post-academy graduate police officer. Recruitment efforts focus on selective language candidates, diversity and Oakland residents throughout the testing and selection process. Staff continues to seek input from community members. Staff is also researching targeted marketing strategies that will assist in ensuring the public is aware of opportunities within the organization. Staff continues to work with community organizations to conduct hiring workshops and seek input on how to remain visible and available within the community.

COORDINATION

This report was reviewed by the Budget Bureau.

SUSTAINABLE OPPORTUNITIES

Economic: There are no economic opportunities associated with this report.

Environmental: There are no environmental opportunities associated with this report.

Social Equity: This report provides valuable information to the residents and visitors of Oakland regarding OPD personnel. The Oakland Police Department strives to increase the diversity of its workforce.

ACTION REQUESTED OF THE PUBLIC SAFETY COMMITTEE

Staff Recommends That The Public Safety Committee Accept The Oakland Police Department's (OPD) Monthly Informational Report On Recruiting And Sworn Staffing Levels As Of November 30, 2017.

For questions regarding this report, please contact Kiona Suttle, Personnel Manager, OPD Personnel Section, at (510) 238-6971.

Respectfully submitted,

Σ 1r

Anne E. Kirkpatrick Chief of Police Oakland Police Department

Reviewed by: Kiona Suttle, Manager OPD Personnel Section

Bruce Stoffmacher, Legislation Manager OPD Office of the Chief – Research and Planning

Prepared by: Antoné Hicks, Police Personnel Ops. Specialist OPD Personnel Section