

OFFICE OF THE CITY CLERA OF OAKLAND

2011 DEC -8 PM 7: 00

AGENDA REPORT

TO: Office of the City Administrator
ATTN: Deanna Santana, City Administrator
FROM: Department of Human Services

DATE: December 13, 2011

RE: A Report and Request for the City Council to Approve Recommendations for

Funding Measure Y Violence Prevention Program Strategies and the Request

for Proposal Process for the Funding Cycle For Fiscal Years 2012-15

SUMMARY

This report provides City Council with recommendations on funding Measure Y violence prevention program strategies and the competitive request for proposal process for the three year funding cycle for Fiscal Years 2012-15.

The Department of Human Services (DHS) is currently implementing approximately \$5.2 million in Measure Y Violence Prevention Programs in Fiscal Year 2011-2012. FY 2011-2012 is the third and final year of a three-year funding cycle for most Measure Y funded programs. This report presents recommendations, developed by DHS, in collaboration with the Mayor's Office and other public partners, for prioritizing funding strategies, and the process for allocating funds for the next three year funding cycle. A competitive Request for Proposal (RFP) process is recommended for most strategies.

FISCAL IMPACT

The recommended new allocations shall be funded by restricted funds collected for violence prevention programs as authorized by the voter initiative Measure Y, enacted as the Violence Prevention and Public Safety Act (VPPSA) of 2004 and revised through Measure BB in 2010.

The Budget Office currently projects Measure Y revenue for Fiscal Year 2012-2013 to be an estimated \$22,541,761. Of this total, \$4,000,000 is allocated to the Fire Department; \$48,830 is allocated to the Finance and Management Agency; \$491,693 is allocated for Evaluation and Oversight managed by the City Administrator's Office; and \$11,636,551 is allocated to OPD. The remaining, \$6,364,727, is allocated to DHS. After Council approved 10% administrative costs are allocated (\$636,473), approximately S5.73 million is available for Violence Prevention Programs.

If revenue projections change, either positively or negatively, staffirecommends all allocations be adjusted by the same percentage amount.

Public Safety Committee
December 13, 2011

BACKGROUND

Legislation - Passed by Oakland voters on November 2, 2004, Measure Y provides approximately \$20 million every year for ten years to fund violence prevention programs, additional police officers, and fire services. Measure Y funds are generated through a parcel tax along with a parking surcharge on commercial lots. The annual allocations of the revenues are as follows:

- \$4 million per year for Oakland Fire Department (OFD) services;
- 60% of the remainder for the Oakland Police Department (OPD) services;
- 40% of the remainder for violence prevention programs administrated by the Department of Human Services (DHS); and
- Up to 3% of the OPD and DHS allocations set aside for an independent evaluation.

The goal of Measure Y is to increase public safety and to dramatically reduce violence among young people. Measure Y creates a well integrated violence prevention system, with strong links among the social services, school district, police, workforce development, and criminal justice agencies. Prevention programs are designed to work together with community policing to provide a continuum of support for high risk youth and young adults most at risk for committing acts and/or becoming victims of violence.

Specifically, the legislative language states:

"Violence Prevention Services with an emphasis on Youth and Children: Expand preventive social services provided by the City of Oakland, or by adding capacity to community-based nonprofit programs with demonstrated past success for the following activities:

- 1. Youth outreach counselors: hire and train personnel who will reach out, counsel and mentor at-risk adolescents and young adults by providing services and presenting employment opportunities.
- 2. After and in school programs for youth and children: expand existing City programs and City supported programs that provide recreational, academic tutoring and mentoring opportunities for at-risk adolescents and children during after school hours; expand truancy enforcement programs to keep kids in school.
- 3. Domestic violence and child abuse counselors: make available counselors who will team with police and the criminal justice system to assist victims of domestic violence or child prostitution and to find services that help to avoid repeat abuse situations; expand early childhood intervention programs for children exposed to violence in the home at an early age.
- 4. Offender/parolee employment training: provide parolee pre-release employment skills training and provide employers with wage incentives to hire and train young offenders or parolees."

Item:
Public Safety Committee
December 13, 2011

City of Oakland Measure BB, a revision of Oakland's 2004 Measure Y, was on the November 2, 2010 ballot and was passed by voters in the City of Oakland. Measure BB revised Measure Y by suspending the requirement that the City maintain at least 739 police officers in order to collect funds from Measure Y.

Measure Y Funding Cycles - A small number of agencies were funded in the first year of Measure Y, FY 2005-06, primarily public agencies with existing City partnerships. The vast majority of violence prevention grants were awarded through two competitive Request for Proposal processes, with three year grants from FY 2006-2009 and FY 2009-12. The FY 2012-15 finding cycle will be the last for Measure Y, which sunsets in December of 2015. If Measure Y is not reauthorized, staff will then make a recommendation to Council for the last six months of funding (July –December 2015).

KEY ISSUES AND IMPACTS

Guiding Principles for Measure Y Resource Allocation In addition to the legislative language of Measure Y, the following principles guided the staff's planning process for Measure Y resource allocation recommendations:

- o Focusing on the highest risk individuals most likely to be victims or perpetrators of violence (at-risk adolescents and young adults, offender/parolees and victims of domestic violence and their young children). Recognizing that many of these youth and young adults have histories of abuse and other trauma-inducing experiences, Measure Y programs must be trauma-informed so that services can address the core issue.
- O Supporting intensive interventions for these highest risk individuals. Understanding that highest risk individuals often have high needs (including basic needs such as housing, food, education), intensive and comprehensive interventions are often called for. Services must be individualized, by matching needs with appropriate interventions.
- o Prioritizing resources for neighborhoods where violence is most prevalent. The RFP recommendations give priority to the police beats with the highest stressors, which historically and currently have had the highest incidence of shootings and homicides. These beats correspond with the Mayor's identified 100 blocks. See Appendix A: Stressors Report.
- Emphasizing coordination among public and community service systems. Recognizing that Measure Y funded agencies must work in coordination with multiple systems that impact the lives of the youth and families they serve, the RFP requires coordination and communication with public systems and Measure Y partners through informal and formal means.
- o Aligning with other funding sources is important in order to maximize impact and reduce the burden on nonprofits receiving money from different funding sources. DHS staff is working with other public partners such as OUSD and Alameda County Probation, to align funding priorities as well as performance measures.

Item:
Public Safety Committee
December 13, 2011

- O Utilizing a data driven analysis and outcome based evaluation. DHS staff regularly analyses crime data, as well as grantee performance data, to help guide program development, to ensure a focus on highest risk individuals and to monitor program outcomes.
- o Integrating family and community into service plans. Family and community members play a vital role in the growth and development of youth and young adults. The RFP requires family and community involvement where appropriate.
- O Using evidence-based programs and/or best practices In order to promote successful outcomes, the RFP will prioritize programs that replicate evidence-based programs and/or utilize best practices in the field of violence prevention.
- O The recommendations in this report focus on the primary goal of Measure Y which is to reduce violence, especially shootings and homicides. In order to maximize leveraging, these recommendations have been made in close consultation with other partners who fund violence prevention work such as Alameda County Probation and Oakland Unified School District. The recommendations also take into account and coordinate with the critical investments made across the prevention-- intervention spectrum through Oakland Fund for Children and Youth, The Califomia Endowment's Healthy Communities Initiative, Atlantic Philanthropies and other critical funding streams.

Planning Process

DHS staff implemented the following steps in order to develop recommendations for the RFP:

- O A comprehensive needs assessment compiling data pertinent to violence prevention was conducted to assess community needs and service gaps (See Appendix B: Needs Assessment Executive Summary and www.measurey.org for the full report).
- O A thorough internal strategy review process performance data and available external evaluation results were analyzed by strategy. (See www.measurey.org for available evaluation data).
- o Crime data provided by OPD was analyzed to review trends in violence.
- O Client focus groups with Measure Y participants and/or Measure Y eligible individuals (youth and young adult) were conducted by independent consultants in order to obtain client perspectives on program strategies and to identify potential gaps in services.
- O A reentry employment provider focus group, which included Measure Y and non-Measure Y funded agencies and employers, was held in order to obtain feedback on employment strategies and to identify potential gaps in services.
- O Key stakeholder input was collected from public institutions such as Alameda County Probation, Oakland Unified School District, Alameda County District Attorney, and Alameda County Health Care Services Agency.

Item:				
Public Safety	y Co	mr	nitt	ee
Decem	ber	13,	201	l 1

- O Additionally, information was collected from key informants and national experts on violence prevention and reentry (including Shay Bilchik, founder of the Center for Juvenile Justice Reform at Georgetown University, Larry Robbin, national workforce development expert, and Candace Kane, Chief Operating Officer of Chicago Project for Violence Prevention).
- o Information from all of the above sources is integrated in the Program Description section of this report, which describes the recommended Request for Proposal funding process and program strategies.

PROGRAM DESCRIPTION

Federal and state grants have helped DHS staff to further develop Measure Y investments. Staff recommendations for the next funding cycle are not significantly different from the current strategies, except where new and emerging best practices have been incorporated (for example in reentry employment) or where maintaining federal grant investments are recommended.

Request for Proposal Process

Staff recommends releasing the majority of funds (86%) for the Fiscal Years 2012-15 funding cycle through a competitive Request for Proposal (RFP) process. The remaining approximately 14% is being recommended for direct allocation for programs and positions that are implemented by public institutional partners. DHS will solicit proposals from nonprofit community-based and public agencies. As required by legislation, the RFP process is designed to ensure that the Measure Y Violence Prevention program strategies are implemented by organizations that have the highest level of capacity and have a history of managing high quality programs in Oakland. As in the past, applicants will be required to demonstrate the ability to leverage an additional 20% in matching funds.

Staff is proposing an on-line application and review process, using the existing Cityspan database. Using an on-line application process will streamline the review process, as well as the subsequent contract development process for successful applicants.

A non-binding letter of intent to apply will be required by applicants in advance of a full proposal. This will allow staff to provide feedback to potential applicants and to determine the resources needed for the review process. At least one bidders' conference will be held within two weeks of the release of the RFP. Staff will also provide on-going technical assistance both online and in person throughout the application process.

As in prior years, review panels will consist of subject-matter experts from outside of Oakland and, where appropriate, public sector partners involved in the strategy under review. Panelists will be trained on a rating scale that closely follows the RFP guidelines and, allows for clear scores to be given to each proposal. Staff will also compile panelists' narrative comments that will form the basis of feedback for all applicants. For agencies that are current Measure Y grantees, current performance will be shared with the review panel and taken into consideration

Item: Public Safety Committee
December 13, 2011

during the review process. DHS Director and staff will be responsible for making the final recommendations to City Council taking both scores and geographic distribution considerations into account.

Proposed RFP Timeline

January 9, 2012
January 19, 2012
January 27, 2012
January 23/February 14, 2012
January 20–Febmary 27, 2012
February 28, 2012
March 1 – March 23, 2012
March 27, 2012
April 2, 2012
May 8 and 15, 2012
June 1 – July 1, 2012
July 1, 2012

MEASURE Y RECOMMENDED FUNDING CATEGORIES

Staff is recommending funding be allocated to four general strategies (See Appendix C: Summary of Measure Y 2012-15 RFP Funding Categories)

- I. Focused Youth Services
- II. Young Adult Reentry Services
- III. Family Violence Services
- IV. Street Outreach and Crisis/Incident Response Services

I. FOCUSED YOUTH SERVICES

These strategies provide services to specific populations of youth, who are most likely to be victims and/or perpetrators of violence. These populations include youth on probation, youth at schools located in the priority stressor areas, youth identified as gang-involved and commercially sexually exploited children.

Item: _	
Public Safety	Committee
Decemb	per 13, 2011

This strategy and the scope of work for all of the grantees proposed below fall under Section 3.2(a) of Measure Y legislation, Youth Outreach Counselors to "hire and train personnel who will reach out, counsel and mentor at-risk adolescents ... by providing services and presenting employment."

FOCUSED YOUTH SERVICES-Program Strategies	Recommended Funding
JJC Wraparound Case Management	\$ 900,000
Youth Employment Services	\$ 450,000
Restorative Justice Services	\$ 150,000
Gang Strategy	\$ 125,000
OUR Kids Middle School Model	\$ 200,000
Subtotal	\$1,825,000

Below is a description of the recommended program strategies within the "Focused Youth Services" category. All current Measure Y strategies, with the exception of the prevention-oriented Second Step Violence Curriculum, are being recommended for the next funding cycle. All OUSD school sites have already been trained on Second Step implementation, and the school district is currently considering changing the curriculum used.

JJC Wraparound Case Management

- Purpose: The theory of change for this strategy is that placing high risk, detained youth back in school, or another appropriate educational setting, as soon as they leave the Alameda County Juvenile Justice Center (JJC), supporting their academic success and linking them with caring adults can help decrease their criminal justice involvement and successfully reintegrate them into their communities.
- Key public partners: Oakland Unified School District (OUSD), Alameda County Probation Department, and Alameda County Health Care Services Agency (ACHCSA).
- Key components:
 - O Enrollment of youth ages 12 to 18 returning to Oakland from the JJC and Camp Sweeney into an appropriate school placement. Staff recommends the continued funding of the OUSD JJC Program Manager (direct to OUSD, non-RFP) to ensure that youth are reenrolled in a timely and appropriate manner. Recent independent evaluation results have shown that placing this position at the JJC has resulted in youth being enrolled in OUSD within one day on average. In the past few years, this position has reduced the average number of days for youth to be reenrolled from eight to one day.
 - o Assignment of highest risk youth (based on Probation assessment data) returning to priority neighborhoods to a Measure Y case manager.

Item:			
Public Safety Co	omr	nitte	e
December	13,	201	1

- o 'Intensive case management support for the youth and their families, focusing on school re-engagement, academic support, and adherence to probation terms and conditions. Case ratios of 1:20, for 1 year. Service levels to be determined by risk assessment data.
- Specialized case management for Commercially Sexually Exploited Children (CSEC) and Gang-Involved youth.
- O Close coordination between OUSD, community based case managers, Probation Officers, and ACHCSA staff at the Transition Center,
- o Referrals from this strategy will be prioritized in the Youth Employment strategy.

• Proposed Changes from current funding:

- As the preliminary evaluation findings confirm, the need to use a validated risk assessment to determine appropriate intervention levels is critical and will be incorporated in this cycle of funding. Probation has committed to sharing risk assessment data.
- o Include youth returning from Camp Sweeney, to allow for more pre-release planning and to ensure focus on youth most likely to benefit from an intensive intervention.
- o Integration of case management for CSEC and gang involved youth into this model. Formerly, these case management dollars were allocated separately. Integrating them into the JJC strategy will allow better coordination with the other systems including OUSD and Probation.

Leveraging

- O DHS, along with Alameda County Probation and Alameda County Health Care Services Agency, has leveraged a total of \$1,125,000 in additional funding over two years from the Office of Juvenile Justice and Delinquency Prevention (OJJDP) in a Second Chance planning grant to support this project.
- o Services will also be coordinated with the OJJDP grants managed by Probation which will allow for more youth to be served.

Recommended Funding Amounts/Number Served.

\$80,000	Direct to OUSD	JJC Program Manager to enroll all youth
, , , , , , , , , , , , , , , , , , ,		returning to OUSD
\$820,000	RFP for 2-5 agencies	Case Management for 220 youth
\$900,000	TOTAL	

Item: _		
Public Safety	Comn	nittee
Decemb	er 13,	2011

Youth Employment Services

- Purpose: For high risk youth served by Measure Y, education is the most important goal, yet financial constraints are real and pressing. Investing in employment opportunities for high risk youth keeps them engaged and builds strong basic work habits. After-school and summer employment helps youth acquire skills and contributes financially as well.
- Key Public Partners: Alameda County Probation, OUSD, Alameda County Social Services

Key Components:

- O Year-round subsidized employment, community service, job training/job skills structured and supervised programs for youth ages 14 to 18.
- O Youth will be paid to work after school hours on community related projects, under close supervision, to learn basic work responsibilities.
- o An incentivized education component (i.e. GED, Cyber High, etc) is required during the school year and to be offered during the summer.
- o This funding will be leveraged by California's Title IV-E Child Welfare Waiver funding of Probation employment programs, and performance measures will be shared.
- o Priority given to participants served by the JJC Wraparound strategy (if Title IV-E funding is not available) and Street Outreach clients.
- Proposed Changes from current funding:
 - o Incentivizing education components, as high risk youth are often significantly behind in school credits needed to graduate high school.
 - o Combining summer and after-school employment into one strategy.

Leveraging

o In 20011, Alameda County Social Services and Probation Departments have been able to provide both year round and summer Title 4E Waiver funding for most youth on probation. DHS is coordinating with this funding stream such that if available during the terms of the Measure Y grant and available to serve JJC Wraparound clients, then Measure Y funding will be made available to other high risk youth and young adults served by Street Outreach but who are not eligible for Title 4E Waiver services.

Recommended Funding Amounts/Number Served

\$450,000	RFP for 1-4 agencies	Youth employment services for 130 youth
\$450,000	TOTAL	

Public Safety Committee
December 13, 2011

Restorative Justice (RJ) Services

- Purpose: Measure Y funded Restorative Justice services implemented at school sites will focus on reducing suspensions and expulsions. Infusing RJ principles in all Measure Y Programs.
- Key Public Partners: OUSD, Measure Y grantees and public partners
- Key Components:
 - Provide intensive restorative justice training and support to at least one OUSD middle or high school in the priority stressor beats, preferably in the Mayor's identified 100 blocks.
 - Focus the restorative justice program at schools to reduce suspensions and expulsions.
 - o Train schools personnel, street outreach staff, and other Measure Y service providers on restorative justice techniques. Train a minimum of 100 people.
- Proposed Changes from current funding:
 - o Adding a training component for Measure Y grantees, which will build capacity among Measure Y programs and create a shared understanding of restorative justice practices that can be implemented in all Measure Y strategies.
 - Focus on stressor beats.
- Leveraging
 - OUSD adopted Restorative Justice (RJ) as an overarching strategy and principle. The District is making its own investments in RJ in various schools and Measure Y is working closely with OUSD to coordinate the City's investments as well.

Recommended Funding Amounts/Number Served

\$150,000	RFP for 1-2 agencies	Implement restorative justice program at 1 middle or high school. Training of 100 community agency, OUSD, and Probation staff
\$150,0 00	TOTAL	

Gang Strategy

• Purpose: provide parenting education workshops and training for schools and other community centers on working with gang involved youth. Many parents as well as school personnel are unaware of the indicators of gang activity, and have requested assistance in developing techniques and strategies to work with gang-involved youth, and support them in making positive decisions for themselves.

Item:
Public Safety Committee
December 13, 2011

- Key Public Partners: OUSD, Charter Schools, Churches, Community Centers
- Key Components
 - o Parenting education workshops for parents of children ages 10-16 in priority areas. At least 4 classes, with at least 6 sessions each, will be held each year.
 - o Training of personnel at schools in priority areas on working with gang involved youth.
- Proposed Changes from current funding:
 - Case management for gang-involved youth will be provided through the JJC Wraparound Strategy.
 - o Adding a school training component and expanding ability to partner with other faith-based and community centers.
- Leveraging
 - O DHS applied for and received a two year \$369,309 California Gang Reduction, Intervention and Prevention (CALGRIP) grant along with OUSD Alternative Education to implement Aggression Replacement Therapy (ART), an evidence-based program, with gang involved youth.

Recommended Funding Amounts/Number Served

\$125,000	RFP for 1-2 agencies	Conduct workshops for 80 parents and
		training for personnel at 4 schools
\$125,000	TOTAL	

OUR Kids Middle School Model

- Purpose: With the goal of reducing school-related violence and increasing pro-social behaviors of youth, the OUR KIDS program provides 520 high-risk students with psycho-social assessments, counseling, case management, referral and follow-up, and family support services. Measure Y funds also allow the partnership to serve non-MediCal youth who otherwise would not have services. This would not be issued through the RFP. Measure Y's small contribution helps to leverage millions in other funding.
- Key Public Partners: Alameda County Health Care Services Agency, Safe Passages
- Key Components:
 - School-based assessment, case management and referrals to needed services including mental health services
 - o 2 clinical case managers at middle schools in or near priority areas

Item:
Public Safety Committee
December 13, 2011

- Proposed Changes from current funding:
 - o Focus on schools in priority areas
- Leveraging
 - o Used as match for Atlantic Philanthropies \$15M grant for full service schools.
 - Leverages EPSDT and MediCal funding.

Recommended Funding Amounts/Number Served

\$200,000	Direct to Alameda County Health Care	2 case managers at middle schools in priority
	Services Agency	areas
\$200,000	TOTAL	

IL YOUNG ADULT REENTRY SERVICES

These strategies provide services to youth and young adults on probation or parole that are returning or have returned to Oakland.

Both of the programs described under this strategy fall within two legislative categories. First, Project Choice falls under both Section 3.2(a), Youth Outreach Counselors including "...counsel and mentor at-risk adolescents and young adults by providing service and presenting employment opportunities..." and Section 3.2(d) of Measure Y, Offender /Parolee Employment Training since employment is a critical component of the strategy ("...provide pre-release employment skills training..."). Reentry Employment also falls under Section 3.2(d) of Measure Y, Offender/Parolee Employment Training.

YOUNG ADULT REENTRY SERVICES Program Strategies	Recommended Funding
Project Choice	\$ 300,000
Reentry Employment	\$ 1,200,000
Subtotal	\$1,500,000

Staff is recommending the Reentry Employment Specialist not be funded through Measure Y, as the RFP will require reentry programs to establish connections with local businesses, which was a major function of this position.

Item:
Public Safety Committee
December 13, 2011

Project Choice

- Purpose: Project Choice provides intensive support to young adults on probation and/or youth and young adults on parole returning to Oakland from incarceration in order to prepare them for employment and to prevent recidivism. Pre- and postrelease intensive coaching/case management is provided along with wrap around support services.
- Key Partners: Alameda County Probation, Alameda County Sheriff's Office, California Department of Corrections and Rehabilitation
- Key Components:
 - Pre- and post-release case management for 80 youth and young adults, with a priority on individuals returning to the priority stressor beats, especially the Mayor's 100 blocks.
 - o Caseloads of 1:20
 - O Available to provide services to Oakland residents under the age of 30 within 120 days of release in CDCR adult or juvenile facilities or Santa Rita Jail.
- Proposed Changes from current funding:
 - The new RFP will also allow applicants to focus on high risk young men leaving Santa Rita Jail on probation or parole.

Recommended Funding Amounts/Number Served

	\$300,000	RFP for 1-2 agencies Pre- and post-release case management for	
'			80 young adults
	\$300,000	TOTAL	

Reentry Employment

- *Purpose:* This strategy prepares youth and young adults (under the age of 35 years) on parole or probation returning to Oakland from incarceration, with case management, employment skills and job readiness training and employment placement.
- Key Partners: Alameda County Probation, CDCR, State Prisons, Alameda County Sheriffs' Office.
- Key Components:
 - o Eligible employment services to be funded:
 - ✓ Wages for transitional jobs and/or on-the-job training
 - ✓ Mentorship and case management
 - ✓ Incentives for employment retention

Item:
Public Safety Committee
December 13, 2011

- ✓ Support groups for newly employed
- ✓ Soft and hard skills training
- ✓ Direct job placement and retention
- ✓ Job training and related education
- O A portion of available funding will be set aside for applicants who submit an application in partnership with private sector employers who have available jobs and have formally agreed to hire through this program.
- O A portion of the funding will be available for work crews to support neighborhood clean-up in the priority areas identified by the Mayor's violence prevention plan.
- o Applicants will be encouraged to integrate family support and education into any program proposed.
- o Priority for referrals from Street outreach and Call-in participants living in priority stressors beats.
- ODHS recommends continued funding for the Outreach Developer/Call In Case Manager, through the end of the next funding cycle which is June 2015. This position is currently funded with a federal violence prevention grant through September 2013. This position has been providing intensive case management support for "call in" clients, cross agency coordination around case managed clients, and case management coaching for agencies working with highest risk youth and adults. Measure Y in partnership with Parole and Probation will work to focus supports and services (employment, restorative justice, etc) on the highest risk individuals in the priority areas, either through a Call In process or another coordinating strategy. It is essential to have City capacity to serve the individuals identified and/or to ensure they are adequately served by the various granting programs. This position provides the infrastructure necessary to coordinate that level of service. The position will work closely with street outreach.
- Proposed Changes from current funding:
 - o Prioritizing the incorporation of education and family support within reentry employment services.
 - o Ensuring some applicants has existing and committed relationships with employers who are able and ready to hire.
 - o Priority given to individuals living within the high priority stressor beats, especially the Mayor's 100 blocks.

Item:
Public Safety Committee
December 13, 2011

The federal Community-Based Violence Prevention Demonstration grant for \$2.2 million over three years (Oct 2010-Sept 2013) from the Department of Justice, Office of Juvenile Justice and Delinquency Prevention (OJJDP) includes support for an Outreach Developer/Call-in Case Manager. The grant period is effective through September 2013. DHS staff is recommending that Measure Y funds be used to match this amount for the remaining time period (between October 2013 and December 2015) so that outreach efforts can remain at full force.

• Recommended Funding Amounts/Number Served

1	\$120,000	Direct to DHS	Outreach Developer/Call-in Case Manager
.	\$1,080,000	RFP for 3-6 agencies	A range of reentry employment services
	\$1,200,000	TOTAL	

III. FAMILY VIOLENCE SERVICES

These strategies provide services and advocacy to address family violence, defined broadly as violence between family members, child abuse, and sexual abuse.

This strategy falls under Section 3.2(c) of Measure Y, Domestic Violence and Child Abuse Counselors including "make available counselors who will team with police...to assist victims of domestic violence and child prostitution."

FAMILY VIOLENCE INTERVENTION	Recommended Funding
Program Strategies	
Family Violence Intervention Unit	\$ 500,000
Commercially Sexually Exploited Children	\$ 175,000
Subtotal	\$ 675,000

As mentioned earlier, Measure Y programs are becoming even more focused on serving those who are most at risk of being involved in violence. To that end, staff is recommending that funding for 0 to 5 mental health services, which has focused on providing classroom support to OUSD child development center and Head Start locations, be funded through other means such as Alameda County's First Five and OFCY. Mental health services for those children ages 0 to 5 who have been affected by family violence will be incorporated into the Family Violence Intervention Unit strategy.

Family Violence Intervention Unit

• Purpose: To provide general, legal, social and emotional services for victims of domestic violence, including supporting the Oakland Police Department by taking referrals from OPD and contacting domestic violence victims.

Item:
Public Safety Committee
December 13, 2011

- Key Partners: Alameda County District Attorney's Office, OPD
- Key Components:
 - o Prioritize cases within priority areas for intensive follow-up
 - o Accompany OPD to the scene of a domestic violence incident
 - o Advocacy services for at least 1,000 domestic violence survivors
 - o Child caseworker/mental health component required
- Proposed Changes from current funding:
 - o Incorporate mental health for children ages 0 to 5 into Family Violence Intervention Unit
 - o Focus intensive follow-up cases on priority areas, rather than spreading resources thin throughout the City.

• Recommended Funding Amounts/Number Served

\$500,000	RFP for 1-2 agencies	Domestic Violence support for 1,000 clients
\$500,000	TOTAL	

Commercially Sexually Exploited Children (CSEC)

- Purpose: To work in coordination with OPD to provide street outreach to commercially sexually exploited children, and provide a safe place for initiating services, making a connection with appropriate, caring adults and to begin the healing process.
- Key Partners: OPD, Alameda County District Attorney, Alameda County Probation, Alameda County Health Care Services Agency, Interagency Children Policy Council (ICPC).
- Key Components:
 - o Street outreach to at least 400 CSECs
 - o Coordination with OPD on sweeps
 - o Maintain a drop-in facility to provide a safe place for initiating more comprehensive support services
- Proposed Changes from current funding:
 - o Case management for CSEC will be provided through all locations in the JJC Wraparound Strategy

Recommended Funding Amounts/Number Served

\$175,000	RFP for 1-2 agencies	Street outreach to 100 CSEC
\$175,000	TOTAL	

Item:
Public Safety Committee
December 13, 2011

IV. STREET OUTREACH AND INCIDENT/CRISIS RESPONSE

These strategies are designed to interrupt violence before it happens, mediate impact of violence when it does happen, and change the culture of violence.

All of the programs under this strategy fall under legislative Section 3.2(a) of Measure Y, Youth Outreach Counselors, specifically to ... "to hire and train personnel who will reach out, counsel and mentor at-risk adolescents and young adults by providing services and presenting employment opportunities." All of these programs are also multi-disciplinary and as such encompass work in the other three legislative categories (Section 3.2 (b –d) through in-school programs, working with youth exposed to violence, and providing employment support to reentry youth and young adults.

STREET OUTREACH AND INCIDENT RESPONSE Program Strategies	Recommended Funding
Street Outreach	\$1,050,000
Highland Intervention	\$ 125,000
Crisis Response	\$ 300,000
Late Night in the Parks	. \$ 250,000
Subtotal	\$1,725,000

The funding for two programs that are currently under this category, City County Neighborhood Initiative (CCNI) and Public Safety District support, are being recommended to be used to support the Late Night in the Parks Program. Both of these programs had community engagement as a key component, and the Late Night in the Parks Program will focus the funding on two parks within the priority areas.

Street Outreach

- Purpose: In coordination with the Oakland Police, Neighborhood Service
 Coordinators, and Department of Human Services, street-based outreach workers
 provide incident- and "hot spot"- specific outreach in high-crime areas at hours of
 peak need nights and weekends. Outreach workers máintain a consistent presence
 in these neighborhoods and, along with case managers, create relationships with high
 risk youth and young adults and connect them to appropriate services and resources.
 Teams also work on longer range truce-negotiation and conflict mediation.
- Key Partners: OPD, Neighborhood Services Division, Alameda County Probation, CDCR.

Item:
Public Safety Committee
December 13, 2011

• Key Components:

DHS: Measure Y 2012-15 RFP

- O DHS recommends the continued funding of the Violence Prevention Network Coordinator (VPNC) position that provides on-going training, support and coordination for agencies funded under the street outreach strategy. In addition, this position plays a vital role in ensuring all Measure Y program services develop a relationship with Oakland Police Department, thereby ensuring the enforcement and intervention investments under Measure Y are working together to create a safe Oakland.
- O Street Outreach to high risk youth and youth adults in identified hot spots within priority areas on Thursday-Sunday nights.
- o There will be 3 teams for West, Central and East Oakland. Each team will include I approximately 6 outreach workers with the ability to do conflict mediation and intensive case management.
- o General street outreach to 12,000 youth and young adults carrying a message of non-violence.
- o Intensive outreach to 420 youth and young adults who fit criteria for being most at risk.
- o Case management will be provided for 180 youth and young adults, and will include referrals to employment and education.
- o Coordination of incident response with the Crisis Response and Highland Intervention strategies will be required.
- o Immediate response to high priority shootings in hot spot areas.

Leveraging

ODHS received a Community-Based Violence Prevention Demonstration grant for \$2.2 million over three years (Oct 2010-Sept 2013) from the Department of Justice, Office of Juvenile Justice and Delinquency Prevention (OJJDP). Those applying for Measure Y street outreach funding from this Request For Proposal process will also be allocated funds from this OJJDP grant for the period of 7/1/12 to 9/30/12.

• Proposed Changes from current funding:

- o Street outreach efforts have been doubled to current levels of 18 FTE through the OJJDP grant. The grant period is effective through September 2013. DHS staff is recommending that Measure Y funds be used to match this amount for the remaining time period (between October 2013 and December 2015) so that outreach efforts can remain at full force through the next funding cycle.
- o There will be a more intensive support focus on case management.

Item:	
Public Safety	Committee
Decemb	er 13, 2011

Recommended Funding Amounts/Number Served

\$135,000	Direct to DHS	DHS Violence Prevention Network
		Coordinator
\$915,000	RFP for 2-4 agencies	To conduct street outreach in West, Central and East Oakland
\$1,050,000	TOTAL	

Highland Hospital Intervention at Alameda County Medical Center

- *Purpose*. Outreach, counseling and case management is provided to youth and young adult victims of shootings, with the intent of preventing retaliation and promoting positive alternatives. Services begin while the youth or young adult is in Highland Hospital, and continue out in the community.
- Key Partners: OPD, Alameda County Medical Center (Highland Hospital)
- Key Components:
 - O Case management for 80 youth and young adult victims (ages 14 to 30) at Highland Hospital
 - o Caseload of 1:15 for 6 months
 - o Priority given to youth who reside in the stressor beats, especially the Mayor's 100 blocks
 - o Required coordination with street outreach and crisis response strategies
- Proposed Changes from current funding:
 - o Increase the age range served from 14 to 24 to 14 to 30. The majority of shootings and homicides are committed by young adults under the age of 30 in Oakland.

Recommended Funding Amounts/Number Served

•			
	\$125,000	RFP for 1-2 agencies	Case management for 60 youth and young
			adults
i	\$125,000	TOTAL	

Crisis Response

- *Purpose:* Outreach, counseling, support, financial assistance and mental health services are provided to family members of victims of homicides through immediate crisis response and follow-up services.
- Key Partners: OPD, Alameda County District Attorney's Office, Victims of Crime, OUSD, Street Outreach

Item:
Public Safety Committee
December 13, 2011

- Key Components:
 - o Crisis response for family/friends of homicide victims under 30 years of age.
 - Ability to respond after notification of homicide either at the scene or within 24 hours.
 - Coordination with Highland Intervention and Street Outreach required.
 - o Close working relationship with District Attorney's Victims of Crime services and OUSD when a school is involved.
 - Ability to provide mental health counseling on a longer term basis as needed and requested by homicide families.
- Proposed Changes from current funding:
 - o No changes proposed.

Recommended Funding Amounts/Number Served

\$300,000	RFP for 1-2 agencies	Crisis response for friends and family members of 60 homicide victims
\$300,000	TOTAL	

Late Night Live in the Parks

- Purpose: The Mayor's Office is proposing a local adaptation of Los Angeles' Summer Night Lights and Gang Reduction and Youth Development (GRYD) Programs, to be implemented either by DHS or the City Administrator's Office (and not issued through the RFP). In this strategy, highest risk communities were provided with extensive programming in local parks during the evening hours during months when crime when highest. Through the Department of Justice Community Violence Prevention Demonstration grant to DHS, a small pilot was conducted in Willie Wilkins Park on 98th Avenue during the summer of 2011. Every Friday at least 100 community members gathered in the park to play on the newly upgraded playground equipment and eat dinner together. This pilot was successful in engaging community members through activities for youth, music, and food. Additionally, police incidents in the Willie Wilkins Park area decreased by 51% during the 6 weeks that the event was held compared to the previous 2 years.
- Key Partners: OPD, OPR, DHS, Mayor's Office, City Administrator's Office, Oakland Street Outreach
- Key Components:
 - o Community engagement
 - Late night programming for community residents within priority areas including events, food, music, children's' activities.
 - o Employment for local residents at park events.

Item:
Public Safety Committee
December 13, 2011

- Proposed Changes from current funding:
 - o This is a new strategy being proposed by the Mayor's Office

Recommended Funding Amounts/Number Served

\$250,000	Direct to the City	Support for two positions to implement the
	Administrator's	Late Night Live program and community
	Office or DHS	engagement in two priority areas
\$250,000	TOTAL	

Summary

In summary, for the three year funding cycle beginning in Fiscal Year 2012, staff is recommending that 86% of the funding be allocated through a competitive request for proposal process. The following are recommended for direct allocation:

- OUR Kids Middle School Model
- Late Night Live in the Parks Program
- Violence Prevention Network Coordinator (Department of Human Services)
- Outreach Developer/Call In Case Manager (Department of Human Services)
- Juvenile Justice Center (JJC) Program Manager (Oakland Unified School District)

In addition, staff is recommending the following currently funded programs not be funded in the next funding cycle:

- Second Step Violence Prevention Curriculum: All OUSD school sites have already been trained on Second Step implementation, and the school district is currently considering changing the curriculum used.
- Mental Health 0 to 5: Services for children ages 0 to 5 will be provided under the Family Violence Intervention Unit strategy
- Reentry Employment Specialist: The RFP will require reentry programs to establish connections with local businesses, which was a major function of this position.
- City County Neighborhood Initiative (CCNI): The Mayor's Late Night Live in the Parks program will incorporate the community organizing component of CCNI.
- Mayor's Public Safety District Support: The Mayor is recommending the Late Night Live in the Parks program be funded in lieu of this.

SUSTAINABLE OPPORTUNITIES

Economic: Providing programs for Oakland families affected by violence will increase their economic stability by linking them to organizations that can provide support services to increase school success of young people and employment services for youth and young adults. Breaking the cycle of violence has the potential to save untold dollars in medical care, police services, incarceration costs, etc.

Environmental: There are no environmental opportunities at this time.

Item:
·Public Safety Committee
December 13, 2011

Social Equity: Measure Y programs assist youth and families in Oakland in achieving a greater degree of social equity by improving school performance, improving employment opportunities and providing support services.

DISABILITY AND SENIOR CITIZEN ACCESS

All programs funded by Measure Y are accessible to persons with disabilities.

RECOMMENDATION(S) AND RATIONALE

Staff recommends that City Council approves the Measure Y violence prevention program strategies and the request for proposal process for funding cycle for Fiscal Years 2012-15 described in this report.

ACTION REQUESTED OF THE CITY COUNCIL

Staff recommends that City Council approves the Measure Y violence prevention program strategies and the request for proposal process for the funding cycle for Fiscal Years 2012-15 described in this report.

Respectfully submitted,

ANDREA YOUNGDAHL, Director

Department of Human Services

Reviewed by: Sara Bedford, Manager

Prepared by: Priya Jagannathan, Planner

APPENDICES:

Appendix A - Stressors Report

Appendix B - Needs Assessment Executive Summary

Appendix C - Summary of Recommended Funding Categories

APPROVED AND FORWARDED TO THE

PUBLIC SAFETX COMMITTEE:

Office of the City Administrator

Item: Public Safety Committee
December 13, 2011

	Food Stamp Reciplents Per 1,000 People		E 2733	243	192	227		208	241	204) 	369	194	2000 S	231	830	200	8330	223	194	129	215	144	182	120	241	98	174	80	217	228	199
udents' rioral stors	=	Violent Suspension Rate	4.8%	5.6%	809	8.1%	5.1%	5,8%	3.5%	4.7%	6233	4.0%	26.5%	4.3%	5.4%	5.1%	2.1%	%Z6	3.1%	1.7%	868	4.2%	%//59	4.2%	30003	3.6%	4.0%	3.6%	2.6%	3.9%	2.0%	2.5%
OUSD Students Behavioral Indicators	2010-11	Chronic Absence Rate	16.6%	13.0%	16.6%	08.7%	14.6%	183%	11.7%	100.253	16.3%	988/01	16.9%	15.7%	19.5%	1815	8.4%	10,7%	10.4%	9.3%	[18088]	14.3%	16.9%	14.3%	25 7%	12.2%	13.9%	15.3%	11.4%	14.5%	11.6%	12.9%
8		Probation Rate (Age 18+)	142	1231	66	(EE)	116	130	114	102	47	160	300	102	ध्दर	193र	23	350	99	49	82	96	75	113	83	121	44	51	47	56	99	64
Incarceration & Probation Rate Per 1,000 People	2010	Probation Rate (Age 0-17)	90	13	30	15	10	20	8	35	4	4	22	10	खर	99	_ 2	33	7	4_	136	7	14	7	86	2	1	4	9	10	14	9
Inca Pro Per		Incarceration Rate (Age 0-17)	63	17	783	36	14	Œ	13	19	9	8	33	11	9 (2 2	720	8	23	7	11	25	12	19	. 11	126	8	3	9	۷ - "	15	16	8
-		Burglaries	156	159	203	147	129	300	119	147	oue	165	136	138	116	78	142	48	101	138	033	87	125	139	53	165	07.4E	144	087	102	101	124
_		Other Violent Crime	10.20	140	66	-69	115	<i>1</i> 688	શભ્ય	128	0.0	104	81	102	92	88	ซ้อย	59	126	200	45	84	99	71	12	8	EU	06	104	88	62	89
Crime Incidence	July 2010 - June 2011	Shootings & Homicides	8	88	8	(8)	(ZZ)	83	88	31	20	6 3	30	<u>ල</u> ා	38)	25	32	23	31	21	15	27	21	22	7	23	6	18	10	12	16	70
Crime	10 2010	Domestic Violence	(Ep. 18)	199	(65)	//S	89	20	[55]	87	(Q)		16	29	11	18	20	19	36	17	15	34	01.	86.1	£	6	18	28	34	14	۷ .	28
		Arrests (Age 18-30)	223	158	000	828	166	192	धडाउ	પ્રહાઉ	430	125	124	3300	84	95	૩૯લ	28	960	1960 1960	41	81	38	89	22	84	100	102	55	69	92	57
		Arrests (Age 0-17)	62	30	22	58	23	8	17	23	16	17	П	36	8	8	30	8	$a_{\mathcal{S}}$	9	2	12	6	4	-	11	5	13	12	8		8
	2010-11 OUSD	Enrolled Students	1355	1579	866	825	1521	909	1638	850	386	96/	480	1338	447	586	928	413	1042	1066	239	828	373	565	70	639	404	1240	988	888	302	930
'n		Age 18+	5923	7317	8969	2768	6195	5400	7298	5335	8247	5100	4710	5450	3523	3197	7840	2926	6543	6180	5663	5214	4913	4519	848	3323	9395	7879	7697	5210	1395	5371
Populations) y	Age 18-30	1796	1987	1545	1273	1934	1489	2142	1469	1955	1137	1266	1686	1077	864	1948	760	1885	1846	1384	1485	1227	1036	206	937	2342	1988	1249	1461	484	1328
ь.	2010 Census	Age 0-17	2955	3068	2156	2048	2913	1348	3176	1979	829	1702	1185	2540	1149	1202	1736	844	2481	2322	1140	2065	1113	1637	225	1425	1061	2560	1959	1814	497	1817
		Total	8878	10385	9124	7316	9108	6748	10474	7314	9076	6802	5895	7990	4672	4399	9256	3770	9024	8442	£089	7279	6026	6156	1073	4748	10456	10439	9656	7024	1892	7188
OT dos u	# of Indicators scoring in top 10			7	8	7	2	6	4	2	و	9	4	33	2	5	۳	9		m	2	0	2	_	4	2	2	0	-	0	0	0
	. Z-Scares*			1.32	1.24	1.15	1.08	1.03	0.87	0.85	0.79	0.79	0.75	99.0	9.65	0.63	0.59	0.57	0.42	0.32	0.32	0.24	0.24	0.21	0.16	0.14	0.08	80.0	90.0	0.04	-0.04	-0.08
Rank by Z-Score (1 = most stressed)				2	3	4	2	9	7	∞	6	2	11	12	13	14	15	16	17	18	19	20	21	22	23	24	22	56	27	28	29	93
	34X	30X	29X	35X	26Y	X90	277	27X	4 ×	30₹	07X	33X	02Y	02X	19X	05X	20X	23X	10X	32X	10Y	32Y	057	317	X80	217	25X	21X	26X	24Y		

	issed)			g Populations							Crime	incidençe			Prol	rceration bation Ra 1,000 Peop	te	OUSD St Behav Indica	/ioral	Food Stamp	
Beat	Rank by Z-Score [1 = most stressed]	z-Scores*	# of Indicators scoring		2010	Census		2010-11 OUSD			July 201	0 - June 20	11			2010		201		Recipients Per 1,000 People 2010	
	Ra (1 =	;	# of Indica	Total	Age . 0-17	Age 18-30	Age 18+	Enrolled Students	Arrests (Age 0-17)	. Arrests (Age 18-30)	Domestic Violence	Shootings & Homickles	Other Violent Crime	Burglaries	Incarceration Rate (Age 0-17)	Probation Rate (Age 0-17)	Probation Rate (Age 18+)	Chronic Absence Rate	Violent Suspension Rate		
18Y	31	-0.12	1	6173	1534	1250	4639	811	6	48	31	10	77	84	10	5	62	10.9%	3.3%	252	
31Z	32	-0.14	1	4866	1569	917	3297	752	10	34	14	14	27	70	9	7	108	12.8%	3.3%	. 253	
17Y	33	-0.15	0	7780	1459	1518	6321	807	10	55	15	24	109	92	14	8	44	7.8%	1.7%	171	
28X	34	-0.19	0	5558	967	1290	4591	405	3	33	26	9	35	125	12	11	43	14.3%	4.7%	85	
24X	35	-0.21	0	8180	2274	1651	5906	1084	6	56	28	24	70	97	6	5	59	10.2%	2.5%	201	
11X	36_	-0.24	0	6465	885	1543	5580	325	4	36	11	11	53	145	8	6	47	16.6%	4.9%	90	
17X	37	-0.29	0	7074	1371	1559	5703	745	6	100	9	11	81	107	7	7	53	7.5%	2.8%	190	
15X	38	-0.38	0	7478	837	1362	5641	381	11	39	13	1	_60	128	16	14	22	6.8%	1.6%	52	
18X	39	-0.40	1	3078	849	584	2229	506	5	52	7	7	38	38	9	8	55	10.1%	3.0%	\$\\$257	
12X	40	-0.42	0	4285	581	969	3704	179	15	23	8	4	73	133	3	3	28	14.5%	2.8%	52	
35Y	41_	-0.56	0	6045	1055	602	4990	336	4	11	11	1	14	125	10	6	58	12.2%	2.7%	42	
31X ^t	42_	-0.57	1	24	5	5	19	2	5	144	4	3	9	107	NA.	NA 2	NA NA	NA 4.404	NA 1.1%	NA 225	
03X	43	-0.62		5088	540	557	4548	454	3	80	4	7	85	96	2	2	34	4.4%	1.1%	225	
22Y	44_	-0.63	_1_	9014	1718	1237	7296	695	6	26	7	13	49	197	3	2	32	7.1%	1.2%	S0	
03Y	45_	-0.67	0	2754	177	698	2577	103	7	56	29	0	27	63	0	0	32	8.7%	3.9%	72	
22X	46	-0.68	0	8363	1551	811	6702	584	5 (39	8	6	54	164	2	2	33 (7.0%	1.2%	62	
25Y	47	-0.72	0	5152	899	609	4253	282	12	12	4	1	9	79	4	2	25	13.8%	3.2%	27	
14X	48	-0.76	0_	9915	895	2024	9020	285	2	25	20	1	62	137	0	0	14	7.4%	2.8%	35	
01X	49_	-0.80	0	2484	141	632	2343	26	3	34	6	7_	26	116	0	0	5	11.5%	3.8%	19	
09X	_50_	-0.81	0_	8741	810	1556	7931	146	4	37	8	2	48	139	2	1	8	8.9%	1.4%	30	
12Y	51	-0.84	1	10252	1527	1736	8625	504	4	19	8	3	46 -	230	1	1	12	4.8%	0.4%	17	
13Z	52	-0.93	1	10970	2258	638	8712	872	2	5	6	0	12	. 200	0	0	11	3.3%	0.5%	4	
16Y	53	-1.01	0	6896	1317	532	5579	451	3	_ 9	5_	0_	28	119	2	1	36	3.8%	0.7%	33	
14Y	54	-1.04	0	6836	716	1128	6120	152	#	15	14	1	25	104	0	0	10	5.3%	1.3%	23	
13Y	55	-1.16	0	8401	1528	682	6873	397	#	6	3	0	4	157	0	0	6	3.5%	0.3%	7	
13X	56	-1.22	0	5486	1412	_597	5074	471	3	2	3	1	1	115	0	0	5	1.7%	0.4%	5	
16X	57	-1.23	0	4612	1119	307	3493	318	1_	8		3	10	63	1	0	23	1.3%	1.3%	10	
	T	otal		390779	83085	70175	307694	36288	573	4,589	1,199	1,137	4,179	7,780							
	Av	erage		6978.2	1484	1253	5494.5	648	10	82	21	20	73	136	10	8	66	120	36	156	
51		Deviat	ion						8	70	17	21	47	62	8	6	44	52	22	99	

Prepared by Urban Strategies Council

	Score ressed)		ing in top 10			Population	s			_	Crime	Incidence	•		Pro	rceration bation Ra 1,000 Peo	ite	Beh	Students' evioral cators	Food Stamp
Beat	nk by 2.5 Most str	SwJoog-2	tors scor	_	2010	Census		2010-11 OUSD			July 201	0 - June 20	11			2010		20	10-11	Recipients Per 1,000 People 2010
	8 E		# of Indica	Total	Age 0-17	Age 18-30	Age 18.	Enrolled Students	Arrests (Age 0-17)	Arrests (Age 18-30)	Domestic Violence	Shootings & Homicides	Other Violent Crime	Burglaries	Incerceration Rate (Age 0-17)	Probation Rate (Age 0-17)	Probetion Rate (Age 18+)	Chronic Absusce Rate	Violent Suspension Rate	i

Methodology:

Oakland's local communities are affected by violence at vastly different kyeh. Measure Y resources have been distributed with consideration given to a stressor analysis which has been updated periodically. This most recent 2011 Strassor Report update was compiled for Measure Y by Urban Stratt glet Coundl, utilizing 2010 Census data, and includes the following:

Obne Factors: Invenile and young adult arrests, and incarceration and probation rates; as well as domestic violence, shootings & homicides, other violent crimes and burglaries.

Economic Factors: Eligibility for food stamps serves as a proxy for poverty that correlates highly (greater than 90%) with other social service indicators and also represents the needs of families with individuals from all age groups.

Education Factors: The rate of chronically absence students and of students who have been suspended for violence.

Beats were ranked based on z-scores which take into account the average level of stress in each indicator for each beat * Z-Scores represent an average of the number of standard deviations over (or under) the mean each beat placed for each indicator.

How many indicators each beat scored in the "top fen stressors" and the spedijk indicators that fall in the top ten are highlighted in darkgrey,



Measure Y Needs Assessment Executive Summary

Oakland, home to 390, 724 residents¹ and one of the most diverse cities in the nation, has a host of resources to access in promoting safe, vibrant communities. The city has a wave of new leadership allowing for innovative and creative solutions to city's most important problems even in the face of fiscal challenges. Within the last two years, Oakland has had a new mayor, OUSD superintendent, head of probation, head of social services, head of health care, and chief of police.


In addition to the City's investment in violence prevention through Measure Y, local, federal and private funds are addressing roots causes of inequity and poverty. Unfortunately challenges that greatly contribute to violence still persist—high rates of poverty, low graduation rates, and high rates of unemployment, to name just a few. Many of these factors cluster geographically—these neighborhoods are at especially high risk for violence but have very few resources to respond (see stressor report). These geographical lines follow race and ethnic lines.

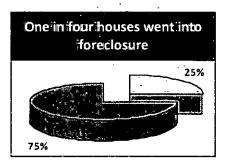
One in four kids in Oakland live in poverty² but African Americans, Hispanics and Asians experience much higher rates of poverty than whites.⁵


- Unfortunately the foreclosure crisis hit Oakland hard, especially East and West Oakland.⁴ Over 4 year period, 1 in 4 mortgages in Oakland entered into foreclose; 3/4s of these households have children ⁵
- In Alameda, mortality was 53% higher among African Americans than Whites—an African American living in West Oakland lives 15 fewer years compared to white person living in Oakland Hills⁶
- Infant mortality is twice the rate among African American children in Oakland compared to Oakland's overall infant mortality.


These inequities reach the education system. While OUSD has increased its Academic Performance Index by 116 points over the last six years, ⁸ only 15 percent of low-income students in Oakland in 2009 attended a district or charter public school considered a "quality" public school by the state of California.⁵

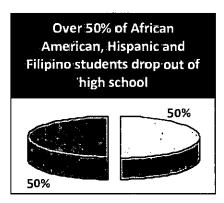
- Oakland suffers a ~37% drop out rate according to California Department of Education (2010) with more than half of African American, Hispanic and Filipino students dropping out.¹⁰
- All of these disparities result in youth and young adults of color being disproportionately represented in the criminal











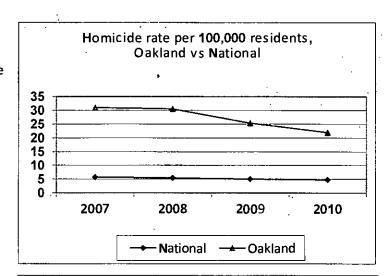
justice system. Two-thirds of kids who are not on grade level in 4th grade will end up in jail or on state assistance.¹¹

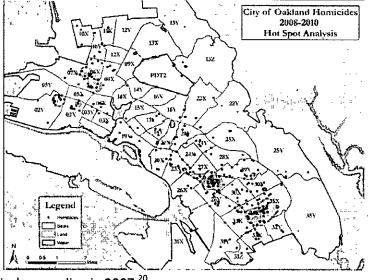
- Only 40% of third graders in OUSD are reading and writing on grade level.
- Youth exiting JJC are on average testing 7 grades below their grade level (example: Age 16 Grade 10 reading level Grade 3).
- Furthermore, ~6% of U.S. youth age 5-17 were diagnosed with a learning disability between 2006-2009, ¹³ while 40% of youth in JJC have a specified learning disability. ¹⁴

CRIME ANALYSIS

Despite some declines in homicides over the last three years, Oakland suffers from the image as one of the top 5 most violence cities in the United States, with a homicide rate 4 times the national average.¹⁵

- Nine out of 10 murders were caused by firearms¹⁶
- Shootings and homicides are concentrated in very specific highly stressed—neighborhoods (see map).
- In 2010, 89% of victims were over the age of 18.
- Between 2008-2010, 87% of homicide victims were males;
 72% were African American and 15% Latino.
- Exposure to community violence is associated with an increase in aggressive behavior and depression over a 1-year period,¹⁷ lower self-esteem, higher anxiety, worse school performance and increased absences from school.¹⁸
- 62.2% of all detained minors in Alameda County reported a psychiatric disorder sometime in their lifetime, 12 while only 14.1% of Alameda youth received psychological counseling in 2007. 20





GANG ACTIVITY

While an exact number is hard to determine, gang activity is a significant contributor to Oakland's violence.

• OUSD California Healthy Kids Survey data for 2009 shows that 12% of 7th graders, 13% of 9th graders, and 9% of 11th graders are involved in gangs. Given that OUSD experiences significant dropouts in the 9th and 10th grades, we speculate that many gang-involved students are no longer enrolled by the 11th grade.

- Gang involvement at alternative schools is even higher—19% of students enrolled in OUSD's Alternative Education (AltEd) programs report that they are currently involved in gangs (CHKS 2007). Thirty-one percent of students at Bunche in West Oakland admitted to gang involvement.
- Measure Y served 264 gang-involved youth in the 2010-2011 fiscal year.

DOMESTIC VIOLENCE

In the 2010-2011 fiscal year, over 3000 incidents of domestic violence were reported to the Oakland police although many incidences of domestic violence never get reported to police.

- Of the 10 police beats with the most reported domestic violence, 8 were in East Oakland.²⁵
- Measure Y supported local nonprofits to serve 1228
 women impacted by domestic violence in the 2010-

2011 fiscal year. This number is much less than the number of incidences of domestic violence, because many women experience multiple episodes of domestic violence.

Police Beats with the most comestic violence reports in FY2010-2011								
#:of crimes	# of-crimes							
	per 1 ,00 0							
	residents							
33X (139)	01X (39.5)							
27Y (136)	31X (31.0)							
34X (135)	26X (21.3)							
26Y (129)	02X (20.5)							
29X (129)	33X (18.6)							
30X (128)	02Y (18.3)							
30Y (115)	04X (16.2)							
35X (109)	05X (15.8)							
04X (99)	05Y (15.8)							
19X (97)	26Y (15.3)							

COMMERCIALLY SEXUALLY EXPLOITED CHILDREN (CSEC)

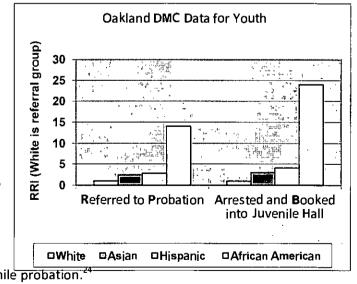
Oakland is known as a hub for commercially sexually exploited children.

- The number of CSECs in Oakland is unknown, but estimated to be 500-600 by service providers. The CSEC population can be hard to indentify because of its clandestine and illegal nature; this is exacerbated by technology such as cell phones and internet.
- Measure Y supported community based organizations to serve over 200 commercially sexually exploited girls in the 2010-2011 fiscal year. Over 80% of clients were African American and the majority of clients ranged in age from 15-18.

CRIMINAL JUSTICE SYSTEM

During the 2010-2011 fiscal year, 906 Oakland juveniles were detained at the Juvenile Justice Center comprising 44% of the JJC population.

- 90% of people who go to jail are released,²² often to communities with the least resources to support them. Almost half of Alameda's adult and juvenile probationers are in Oakland.²³
- In the 2010-2011 fiscal year, 3579
 18-30 year olds in Oakland were
 under adult or juvenile probation;
 1,101 youth under 18 were on juvenile probation.



- African American, Hispanic and Asian youth are much more likely than whites to be arrested or referred to probation.²⁵
- 280 youth were referred from JJC to Measure Y programs in the 2010-2011 fiscal year.

¹ 2010 Census

³ 2010 Census Data Summary. East Bay Alliance for a Sustainable Economy. Available at http://www.workingeastbay.org/downloads/EBASE%202010%20Census%20Data%20Summary%2009-28-10.pdf

⁴ Rebuilding Neighborhoods, Restoring Health: A report on the impact of foreclosures on public health. Just Cause and Alameda County Public Health Department

⁵ Rebuilding Neighborhoods, Restoring Health: A report on the impact of foreclosures on public health. Just Cause and Alameda County Public Health Department

⁶ Life and Death from Unnatural Causes. 2008. Alameda County Public Health Department.

⁷ Life and Death from Unnatural Causes. 2008. Alameda County Public Health Department.

⁸ Rogers Foundation. http://www.rogersfoundation.org/about-us/our-focus-on-oakland

⁹ Rogers Foundation. http://www.rogersfoundation.org/about-us/our-focus-on-oakland

¹⁰ California Department of Education.

 $\frac{http://dq.cde.ca.gov/dataquest/DropoutReporting/GradeEth.aspx?cDistrictName=Oakland\%20Unified\&cCountyCode=01\&cDistrictCode=016i259\&cSchoolCode=000000\&Level=District\&TheReport=EthOnly\&ProgramName=All&cYear=2008-09\&cAggSum=DTotGrade&cGender=B$

Rogers Foundation. http://www.rogersfoundation.org/about-us/our-focus-on-oakland

Rogers Foundation. http://www.rogersfoundation.org/about-us/our-focus-on-oakland

¹³ CDC. Percentage of Youths Aged 5--17 Years Ever Diagnosed as Having a Learning Disability and/or Attention Deficit Hyperactivity Disorder (ADHD),* by Sex --- National Health Interview Survey, United States, 2006—2009. MMWR. September 10, 2010 / 59(35);1148

¹⁴ Report re: Status of reentry services/supports for special ed students exiting detention.

15 Source: FBI Crime Statistics: http://www.fbi.gov/stats-services/crimestats

¹⁶ Urban Strategies 2008 homicide report in Head Start community assessment

¹⁷ Gorman-Smith D and Tolan P. The role of exposure to community violence and developmental problems among inner-city youth, Development and Psychopathology (1998), 10: 101-116.

¹⁸ Hurt H, Malmud E, Brodsky NL, Gianneetta J. Exposure to Violence: Psychological and Academic Correlates in Child Witnesses. Arch Pediatr Adolesc Med. 2001;155(12):1351-1356.

¹⁹ Report re: Status of reentry services/supports for special ed students exiting detention. Data from Huskey Report 2004 – Comprehensive study of Alameda County Juvenile Justice System.

²⁰The Health of Alameda County Cities and Places August 2010. Alameda County Public Health Department. Available at:

http://www.acphd.org/AXBYCZ/Admin/DataReports/cape 12 health accities commdz.pdf

²¹ OPD data for FY 2010-2011 including: PC243 (E), PC243 (E)(1), PC273.5, PC273.5(A), PC273.5(E), PC273.55

²² Pew Center on the States. State of Recidivism: The Revolving Door of America's prisons. Washington, DC: The Pew Charitable Trusts, April 2011.

²³ Alameda County Probation Department "A Look into Probation" Monthly Statistical Report, May 2011. http://www.acgov.org/probation/documents/May2011ProbationStats.pdf

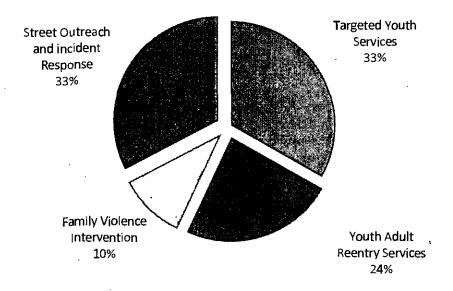
²⁴ Alameda County Juvenile Probation Office. August 24, 2011.

²⁵ NCCD Data.

² 2010 Census Data Summary. East Bay Alliance for a Sustainable Economy. Available at http://www.workingeastbay.org/downloads/EBASE%202010%20Census%20Data%20Summary%2009-28-10.pdf

APPENDIX C

Summary of Measure Y 2012-15 RFP Funding Categories



2012-2015							
Focused Youth Services							
JJC Wraparound	\$	900,000					
Youth Employment	\$.	450,000					
OUR Kids	\$	200,000					
Restorative Justice	\$	150,000					
Gang Strategy	\$	125,000					
Subtotal	\$	1,825,000					
Youth Adult Reentry Services							
Project Choice	\$	300,000					
Reentry Employment	\$	1,200,000					
Subtotal	\$	1,500,000					
Family Violence Intervention							
Family Violence Intervention Unit	\$	500,000					
Sexually Exploited Minors	\$	1 7 5,000 `					
Subtotal	\$	<i>67</i> 5,000					
Street Outreach and Incident Respons	<u>se</u>						
Street Outreach	\$	1,050,000					
Highland Intervention	\$	125,000					
Crisis Response .	\$	300,000					
Late Night Live Program	\$	250,000					
Subtotal	\$	1,725,000					
TOTAL	\$	5, 7 25 , 000					